

FSI: PXP - Joe Davis /// Color - Brady Quinn /// Sideline - Jenny Taft

IMG (am570): PXP - Josh Lewin /// Color - Matt Stevens /// Sideline - Wayne Cook

3-5

SONFERENCE

1-4

-4

Nov. 3, 2016 /// Folsom Field Boulder, Colo. /// 6:00 p.m. PT

> @UCLAFootball #BeatCU



IVERALL

i-2

4-1

FENSE

ENSE


307.8

PANIZ 3

DEFEN

PASI2









SATURDAY STORYLINES

- **The Bruins have lost five games this season by a total of 32 points (6.4 avg. margin).
 In each of those games, they have had the ball with a final possession and a chance to tie or take the lead. The biggest margin was 9 points to Stanford after the Cardinal returned a Josh Rosen fumble for a touchdown on the final play of the game.
- **ILEGAL** DE Takkarist McKinley ranks first in the nation in tackles for loss/g (2.0) and has 13.0 tackles for loss in the last six contests. His total of 5.0 tackles for loss v. Utah was most by a Bruin since Damien Holmes had same number at Colorado in 2012 and is the most by a P12 player this season. Donnie Edwards is the only Bruin with more than 5.0 TFLs in game. Edwards had a school record 6.0 TFLs at Arizona in 1994 and 5.5 vs. SMU in 1994 (records date to 1985).
- **Bruin opponents are completing just 50.5% of their pass attempts this season, lowest mark in the Pac-12. The unit ranks 7th in the nation in pass efficiency defense (98.94), 2nd in Pl2. The yield of 5.4 yards per pass attempt is tied for lowest in the Pl2 this season with CU. Last time a Bruin defense held opponents below 50% was in 2001 (47.3%).





Twitter and Instagram **@UCLAFootball**



Facebook Page
Facebook.com/UCLAFootball



Snapchat UCLA.Athletics

1 UCLABruins.com



SEPT. 3 / 12:30 PM COLLEGE STATION, TEXAS TV: CBS

RADIO: AM 570

SERIES TIED 2-2-0

L, 31-24



SEPT. 10 / 5:00 PM PASADENA, CALIF. TV: PAC-12 NETWORKS RADIO: AM 1150 SERIES UCLA LEADS 1-0-0

W. 42-21



SEPT. 17 / 7:15 PM PROVO, UTAH TV: ESPN2 RADIO: AM 1150 SERIES UCLA LEADS 8-3-0

W, 17-14



SEPT. 24 / 5:00 PM PASADENA, CALIF. TV: ABC RADIO: AM 1150 SERIES: UCLA LEADS **45-39-3**

L, 22-13



OCT. 1 / 7:30 PM PASADENA, CALIF. TV: ESPN RADIO: AM 570/1150 SERIES: UCLA LEADS 23-15-2

W, 45-24



OCT. 8 / 7:30 PM TEMPE, ARIZ. TV: ESPN2 RADIO: AM 570 SERIES: UCLA LEADS **19-12-1**

L, 23-20



OCT. 15 / 7:30 PM PULLMAN, WASH. TV: ESPN RADIO: AM 570 SERIES: UCLA LEADS 40-19-1

L, 27-21



OCT. 22 / 1:00 PM PASADENA, CALIF. TV: FOX RADIO: AM 570 SERIES: UCLA LEADS 11-3-0

L, 52-45



NOV. 3 / 6:00 PM BOULDER, COLO. TV: FSI RADIO: AM 570 SERIES: UCLA LEADS **9-2-0** LAST MEETING: UCLA, **35-31** LAST MEETING ON ROAD: UCLA, **40-37 (20t)** STREAK: **W-5**



NOV. 12 / 6:00 PM PASADENA, CALIF. TV: PAC-12 NETWORKS RADIO: AM 570 SERIES: UCLA LEADS **42-16-4**LAST MEETING: UCLA, **41-0**LAST MEETING AT HOME: OSU, **27-20**STREAK: **W-1**



NOV. 19 / TBA PASADENA, CALIF. TV: TBA RADIO: AM 570 SERIES: USC LEADS **45-31-7**LAST MEETING: USC, **40-21**LAST MEETING AT HOME: UCLA, **38-20**STREAK: **L-1**



NOV. 26 / TBA BERKELEY, CALIF. TV: TBA RADIO: AM 570 SERIES: UCLA LEADS **53-32-1** LAST MEETING: UCLA, **40-24** LAST MEETING ON ROAD: UCLA, **36-34** STREAK: **W-3**

GAME INFORMATION





UCLA at COLORADO

KICKOFF: 6:00 PM PT

SITE: FOLSOM FIELD (53,750)

RANKINGS:

UCLA (NR - AP/NR - HC) COLORADO (21-AP/20-HC)

TELEVISION:

FS

Joe Davis, Play-by-Play Brady Quinn, Analyst Jenny Taft, Sideline

RADIO:

BRUIN IMG RADIO NETWORK Josh Lewin, Play-by-Play Matt Stevens, Analyst Wayne Cook, Sideline AM 570 SIRIUS 108/XM 198/WEB 960

PAC-12 STANDINGS

North	P-12	Overall
Washington	5-0	8-0
Washington State	5-0	6-2
Stanford	3-3	5-3
Cal	2-3	4-4
Oregon	1-4	3-5
Oregon State	1-4	2-6
South		
Colorado	4-1	6-2
Utah	4-2	7-2
USC	4-2	5-3
Arizona State	2-4	5-4
Ucla	1-4	3-5
Arizona	0-5	2-6



UCLA FOOTBALL COMMUNICATIONS

JOSH RUPPRECHT - Sr. Assoc. Athletic Director EMAIL: jrupprecht@athletics.ucla.edu

SKIP POWERS - Assoc. Director Communications EMAIL: spowers@athletics.ucla.edu

STEVE ROURKE - Assoc. Director Communications

EMAIL: srourke@athletics.ucla.edu

SERIES HISTORY

COLORADO SERIES (9-2)

UCLA Leads: 9-2 (won last five)

UCLA Record: In Los Angeles, 5-1; At Rose Bowl, 3-1 (won last three); At Las Coliseum, 2-0; At Boulder, 4-1 (won last two).

Year	W/L	Score	Site	Rank	
2015	W	35-31	Н	24/-	
2014	W	40-37 2ot	Α	25/-	
2013	W	45-23	Н	17/-	
2012	W	42-14	Α		
2011	W	45-6	Н		
2003	L	14-16	Α	-/24	
2002	L	17-31	Н	20/-	
1984	W	33-16	Α	17/-	
1982	W	34-6	Α	9/-	
1981	W	27-7	Н	16/-	
1980	W	56-14	Н		

THE LAST TIME

GAME 8

Colorado at UCLA - Oct. 31, 2015 at Pasadena, Calif.

•	nr	ır	2

Colorado 0 6 10 15 —31 UCLA 7 14 7 7 —35

Weather: Clear (87°) / Attn.: 51,508

First Quarter

8:01 UCLA - Perkins, Paul 31-yd pass from Rosen, Josh (Fairbairn, Ka'imi kick), 11-91 4:07 Second Quarter

7:01 UCLA - Adams, Ishmael 96-yd interception return (Fairbairn kick)

3:29 COL - Gonzalez, Diego 25 yd field goal, 11-57 3:26

3:09 UCLA - Perkins 82 yd run (Fairbairn kick), 1-82 0:12 0:00 COL - Gonzalez 23 yd field goal, 13-72 3:03

Third Quarter

12:06 COL - Lee, Donovan I yd run (Gonzalez kick), 8-75 2:54 7:35 UCLA - Starks, Nate II yd run (Fairbairn kick), 6-81 1:36

1:06 COL - Gonzalez 45 yd field goal, 8-32 2:17

Fourth Quarter

14:37 COL - Kafavalu, Samson 33 yd fumble return (Gonzalez kick)

12:04 COL - Carr, Patrick 6 yd run (Spruce, Nelson pass from Liuafu, Sefo), 2-68 0:24

8:28 UCLA - Jamabo, Soso 2 yd run (Fairbairn kick), 4-69 0:27

UCLA		Colorado
16	First Downs	34
26/138	Carries/Net Yards Rushing	56/242
262	Net Yards Passing	312
19/33/0	Pass Comp/Att/Int	37/58/2
59/400	Total Plays/Total Yards	114/554
2/2	Fumbles/Fumbles Lost	0/0
10/101	Penalties	7/68
18:55	Time of Possession	41:05
6/14	Third Down Conversion/ Att	7/22
1/6	Sacks/Yds	1/15
2/2	Red Zone	4/6

Top Individuals

Rushing - Perkins 12-118(U), Jamabo (U) 4-20, Starks (U) 7-17, Rosen (U) 1-(-15); Carr (C) 19-100; Receiving-Payton (U) 8-134, Perkins (U) 4-41, Duarte (U) 3-61, Andrews (U) 2-20; Passing-Rosen(U) 19-33-0-262-1; Liufau (C) 37-57-2-312-0; Tackles-Brown (U) 18, Goforth (U) 9, J. Johnson (U) 7, Rios (U) 7, Ankou (U) 7, Clark (U) 7. Interceptions - Adams (U), Meadors (U).



PASADENA, Calif. (AP) — Colorado ran 114 plays and held the ball for more than 41 minutes while the latest wave of injuries washed over UCLA's already battered defense. The weary Bruins weathered everything the Buffaloes could manage.

Soso Jamabo rushed for the go-ahead touchdown with 8:28 to play and the Bruins escaped. Josh Rosen passed for 262 yards and a touchdown for the Bruins, who won despite giving up 18 consecutive points in the second half and yielding 554 total yards. Rosen's 407 yards of total offense ranked as the ninth-best total in UCLA history and the 11th of at least 400 yards.

The Buffaloes dominated possession to an extraordinary degree, forcing UCLA's defense to stay on the field for 55 more snaps than its counterpart, including a 40-4 CU edge in the second quarter. "That was the longest game I've ever played on defense, ever," said junior linebacker Jayon Brown, who led the Bruins with 18 tackles, the most since Randall Goforth registered 19 in a 2013 game at Stanford. "This was a first, just between the injuries we

had, the new injuries we got and all their first downs. Hope we don't ever have another one like this, but if we do, we'll be ready."

Patrick Carr rushed for 110 yards, and his TD run put Colorado into the lead, 31-28, with 12:04 to play. The Bruins answered with Jamabo's score before stopping the Buffaloes twice in UCLA territory on an 87-degree Halloween day in the Arroyo Seco. Junior defensive end Takkarist McKinley's pressure forced a poor throw by Sefo Liufau on fourth down with 3:34 to play. Later, freshman backup defensive back Nate Meadors intercepted a pass by Liufau near midfield with 51 seconds left.

"That was about as gritty a win as I've ever been around," UCLA coach Jim Mora said. "To overcome the things that we overcame in terms of personnel, that was staggering. I couldn't tell you who was in there on any given play. From cramps to sprained ankles to hamstrings, and then a true freshman seals it - a safety playing corner. That's a team win."

Paul Perkins had an 82-yard touchdown run among his 118 yards and two scores for UCLA, and Ishmael Adams returned an interception 96 yards for a second-quarter touchdown. Nate Starks rushed for a score for UCLA, which still could win the Pac-12 South by winning its final four regular-season games.

Liufau went 37 of 57 for 312 yards while Colorado set a school record for plays. The Buffs outgained UCLA by 144 yards, but still lost their 20th straight game against ranked teams, including 25 straight

ACROSS THE NATION

2016 STATS: NCAA/P12/OPPT

2010 3 IAI 3. NCA	M/F 12/	OFF I.					2010 31A13. NCAA/F12/OFF1.							
CATEGORY	UCLA	NCAA	P12	NCAA	P12	Colo.								
Rushing Offense	85.5	128	12	32	4	216.0								
Passing Offense	336.8	11	3 7	30	4	279.8								
Completion %	0.577	70		16	4	.651								
Pass Efficiency	130.90	66	7	15	3	156.36								
Pass Efficiency Def.	98.94	7	2	5	1	97.92								
Total Offense	422.2	56	8	19	3	495.8								
Scoring Offense	28.4	72	9	33	6	35.4								
Rushing Defense	173.0	68	8	29	4	129.1								
Total Defense	368.8	38	5	12	1	307.8								
Scoring Defense	26.8	59	2 8 9 8 5 6 7	13	2	18.1								
Net Punting	37.2	77	6	12	12	33.2								
Punt Returns	5.5	89		62	5	8.2								
Punt Ret. Def.	6.1	43	5	112	12	13.1								
KO Return	21.5	57	8	46	6	22.1								
KO Return Def.	24.8	112	11	111	10	23.7								
Turnover Margin	-0.63	108	10	4	2	1.25								
TO Gained	14	47	5	10	3 2	18								
TO Lost	19	122	12	11	2	8								
Pass Defense	195.8	24	3	14	2	178.6								
Sacks	2.25	61	7	28	4	2.75								
Sacks Allowed	2.13	66	6	73	7	2.25								
3rd down conv.	.390	78	6 3 8	31	3	.450								
3rd down conv. def.	.330	21	3	12	1	.310								
Red Zone Off.	0.830	68		48	6	.870								
Red Zone Def.	0.870	80	6	18	1	.740								
Time of Possession	29:26	73	8	37	3	31:43								

(UCLA Top 25-Indiv.)	Mark N	CAA	P12
Solo Tackles/g - J. Brown	5.6	18	1
Completions/g-Josh Rosen	22.83	19	3
Passing Yds/g- Rosen	319.2	9	3
Passin Yds/compl Rosen	13.98	18	3
Total Offense - Rosen	307.2	20	3
Total Interceptions-A. Pickett	3	24	3
Fumble Recoveries - K.Young	2	7	3
TFL/g - T. McKinley	2.0	1	1
Sacks/g - McKinley	1.0	9	1
Passes Def /g - F Moreau	13	25	3

BRUINS IN THE POLLS

DIVOING IN THE	I OLI	_0	
Week of	AP	USA	CFP
PreSeason 2016	16	24	
Sept. 6	nr	nr	
Sept. 12	nr	nr	
Sept. 18	nr	nr	
Sept. 25	nr	nr	
Oct. 2	nr	nr	
Oct. 10	nr	nr	
Oct. 17	nr	nr	
Oct. 24	nr	nr	
Oct. 31	nr	nr	
Preseason 2015	13	14	-
Sept. 8	13	13 12	-
Sept. 14	10	11	-
Sept. 21	9 7	10	-
Sept. 28 Oct. 4	20	20	-
Oct. 11	18	18	-
Oct. 11	nr	nr	-
Oct. 25	24	25	-
Nov. 1	22	22	23
Nov. 8	18	18	19
Nov. 15	nr	nr	nr
Nov. 22	22	23	22
Dec. 1	nr	nr	nr
Dec. 8	nr	nr	nr
Preseason 2015	3	14	
Final 2015	nr	nr	
Preseason 2014	7	7	
Final 2014	10	10	
Preseason 2013 Final 2013	21 16	21 16	
2012: Not ranked in pr			
2012. NOUTUITKEU III PI	eseuson	or man pon	

Pac-12 This Week

Nov. 5 - Oregon State at Stanford - 12:30 p.m. (FS1)
Arizona at Wash. State - 1 p.m. (P12)
Washington at Cal - 7:30 p.m. (ESPN)

Oregon at USC - 4 p.m. (ESPN) Nov. 12 - Colorado at Arizona - ()

Cal at Washington State - ()

Stanford at Oregon - () USC at Washington - ()

Nov. 19 - Arizona at Oregon State - ()

Arizona State at Washington - ()

Stanford at Cal - ()

Washington State at Colorado - ()

Oregon at Utah - ()

Pac-12 Bowl Arrangements (Peach and Fiesta are Playoff semi game hosts)

Rose presented by Northw	estern Mutual vs. Big Ten	Jan. 2	ESPN (2 pm)
Valero Alamo	vs. Big 12	Dec. 29	ESPN (6 pm)
Holiday	Big Ten	Dec. 27	ESPN (4 pm)
Foster Farms	Big Ten	Dec . 28	FOX (5:30 pm)
Hyundai Sun	ACC	Dec. 30	CBS (11 am)
Royal Purple Las Vegas	Mtn. West	Dec. 17	ABC (12:30 pm)
Cactus	Big 12	Dec. 27	ESPN (7:15 pm)

AWARD WATCH LISTS

*Thorpe Award (Def. Back) - DB Jaleel Wadood

*Hornung (Most Versatile) -- WR Ishmael Adams

*Maxwell(Most Outstanding Player) -- QB Josh Rosen

*Bednarik (Def. Player) -- DL Eddie Vanderdoes

*Nagurski (Def. Player) -- DL Eddie Vanderdoes, DB Fabian Moreau

*Outland Trophy (Interior Lineman) -- OL Conor McDermott, DL Eddie Vanderdoes

*Davey O'Brien Award (QB) - Josh Rosen, QB

*Walter Camp (Most Outstanding Player) - Josh Rosen, QB

*Rotary Lombardi (Outstanding Player) - Josh Rosen, QB; Deon Hollins-DL; Eddie Vanderdoes-DL; Conor


McDermott-OL; Takkarist McKinley-DL

*Dodd Trophy (Coach) -- Coach Mora

*Mackey Midseason (Tigh End) - Nate lese

THIS AND THAT ABOUT THE BRUINS —

UCLA's total of eight players drafted in the 2016 event were the most since 10 Bruins were chosen in the 1988 draft ... It was the most Bruins ever selected in the seven round format and more than any other Pac-12 school ... The UCLA total of eight draftees in 2016 was the the third-most of any school ... Ishmael Adams' dad, Stefon, played defensive back in the NFL from 1986-90 ... Mike Fafaul's cousin is Kirk Maggio, the former Bruin punter who played from 1986-89... Cameron Judge's dad, Doug, played football at Oregon ... No. 42 Kenny Young will be the last player to wear the number which is being retired from all sports at UCLA in a tribute to Bruin great Jackie Robinson ... Conor McDermott's brother, Kevin, is a former Bruin long snapper who has been on NFL rosters from 2013-present \dots Adarius Pickett's dad, Antoine, played minor league baseball ... Scott Quessenberry's brother, David, was drafted by the Houston Texans in 2013 as an offensive lineman ... Marcus Rios returned to the field after sitting out 2013 to recover from a rare fungal infection - Aspergillosis ... Austin Roberts' dad, Alfredo, won two Super Bowl rings with the Dallas Cowboys and has been an assistant coach in the NFL since 2003 ... **Alex Van Dyke**'s dad, also Alex, played five seasons in the NFL with the Eagles and Jets (1996-2000) Most of the Bruin coaching staff has a tie to the NFL - head coach Jim Mora - 25 seasons with San Diego 1985-91, New Orleans 1992-96, San Francisco 1997-2003, Atlanta 2004-06, Seattle 2007-09; receivers coach **Eric Yarber** - 5 seasons with Tampa Bay 2010-11, San Francisco 2003-04, Seattle 1998; Sr. Associate Head Coach/Tight Ends Rip Scherer was an NFL assistant for six seasons - 2 seasons with Carolina Panthers 2009-10, 4 seasons with the Cleveland Browns 2005-08; RB coach Kennedy Polamalu six seasons - 2009 with Titans; 2005-09 with Jaguars and 2004 with Cleveland ... Coaches who played in the NFL include Yarber, Marques Tuiasosopo and Adrian Klemm ... Cameron Griffin has played rugby for U.S. teams in New Zealand, Tahiti, Hong Kong, China, England and France.



BRUINS TO WATCH



#12 JAYON BROWN - Sr. - LB

*Tackle leader in 2016 and led Bruins in tackles in 2015 (93)

*Leads P12 in solo tackles/g'16

*Had Pac-12-best 18 tackles v. Colo. in '15

*6th in Pac-12 in tackles in '15 (7.8/g)

*Pre-season All-Conf. pick by Athlon / Phil Steele



#68 CONOR McDERMOTT - Sr.R- OL

*'16 Outland/Lombardi Watch Lists

*Pre-season 2nd team All-A selection by
CBSSports, Athlon and Phil Steele

*2nd team All-Pac-12 selection in '15

*28 Career starts



#10 FABIAN MOREAU - Sr.R- DB

*'16 Nagurski Trophy Watch List

*Pre-season All-Conf. pick by Athlon / Phil Steele

* 36 career starts

*3rd in P12 in Pass Defenses in '16

*2nd team All-P-12 in '14



#3 JOSH ROSEN - So.- QB
*O'Brien/Camp/Lombardi/Maxwell Award watch lists
**15 USA Today 1st team Fresh. All-A
**15 P12 Offensive Freshman of Year
*Threw school record 245 passes w/o interception in '15
*10 Career 300-yd passing games



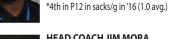
#47 EDDIE VANDERDOES - Jr.R- DL*'16 Bednarik, Nagurski, Outland, Lombardi

- *′16 Bednarik, Nagurski, Outland, Lombardi watch lists
- *Pre-season All-A selection by Athlon, CBSSports and Phil Steele
- *28 career starts
- *11 tackles at Stanford in '13 most by Bruin d-lineman since 1992
- * Thorpe Award Watch List
- * 2nd team All-Pac-12 selection in '15
- * Defensive MVP of Foster Farms Bowl
- * 27 career starts
- *15 tackles v. Utah in 2016
- *HM All-Pac-12 in '14



#98 TAKKARIST McKINLEY - Sr.- DL
*'16 Lombardi Trophy Watch List
*Leads Nation in Tackles for Loss (2.0 per q)

* 20 career starts *5.0 TFL vs. Utah most in P12 for 2016





#EAD COACH JIM MORA

*25 years of NFL coaching acumen

*Led UCLA to 37 wins in first 4 seasons

* 20 Bruins selected in last 4 Drafts

* 2012 Pac-12 South Champions

*16-3 record vs. non-conf. oppts.

*Team ranked in top-10 in 2013-15 seasons

Wela NOTES

- **UCLA has posted a 13-9 overall record against ranked opponents under Coach Mora and has won seven of the last 10... 2016: 0-2 L v. Utah, L v. #7 Stanford; 2015: 4-1 W @ #18 Utah W #20 Cal, Lat #15 Stanford, W at #16 Arizona; W #19 BYU; 2014: 4-1 W #11 Kansas St., W #24 USC, W #14 Arizona, L vs. #12 Oregon, W at #15 ASU.
- **UCLA is 18-9 in true road games under Coach Mora- '16: 1-3, '15: 4-2, '14: 5-0, '13: 4-2, '12: 4-2 ...and 13-7 in regular season P12 road games ('12: 3-1, '13: 3-2, '14: 4-0, '15: 3-2, '16: 0-2).
- **The Bruins have lost five games this season by a total of 32 points (6.4 avg. margin)...In each of those games, they have had the ball with a final possession and a chance to tie or take the lead ... The biggest margin was 9 points to Stanford after the Cardinal returned a Josh Rosen fumble for a touchdown on the final play of the game.
- **The record of the five teams to have beaten UCLA is a combined 30-12 (Utah 7-2, A&M 7-1, WSU 6-2, ASU 5-4, Stan 5-3).
- **DE Takkarist McKinley ranks first in the nation in tackles for loss/g
 (2.0) and has 13.0 tackles for loss in the last six contests ... His
 total of 5.0 tackles for loss v. Utah was most by a Bruin since
 Damien Holmes had same number at Colorado in 2012 and is
 the most by a P12 player this season. Donnie Edwards is the noil
 Bruin with more than 5.0 TFLs in game. Edwards had a school
 record 6.0 TFLs at Arizona in 1994 and 5.5 vs. SMU in 1994 (records date to 1985).
- **LBs Jayon Brown (72) and Kenny Young (59) lead the team in tackles...Brown ranks 1st in P12 in tackles/game (9.0) and 18th in the nation in solo tackles/g (5.6)...Young is 6th in P12 in tackles/g (7.4)... Brown has 7 career double-digit tackle games.
- **Bruin opponents are completing just 50.5% of their passing attempts this season, lowest mark in the Pac-12...The unit ranks 7th in the nation in pass efficiency defense (98.94), 2nd in P12... The yield of 5.4 yards per passing attempt is tied for lowest in the P12 this season with CU...Last time a Bruin defense held opponents below 50% was in 2001 (47.3%).
- **WR Darren Andrews, who had a career-best 9 receptions vs. Arizona, has made at least two catches in each of the last 16g -over the last 4 games he has 25 catches for 292 yards.
- **Darren Andrews (980 yds) and Kenneth Walker (909) enter the Colorado game with over 900 career receiving yards. There have been 34 Bruins to previously reach that 1,000-yard milestone.
- **WR Jordan Lasley has 15 catches in the last three games and a scoring reception (52 yd at ASU, 5 at WSU, 75 v. Utah) in each.
- **The Bruins total of 510 yards gained vs. Utah was the most since it racked up 554 in game 10 of 2015 vs. Washington State.
- **Jaleel Wadood's 15 tackles vs. Utah was the third double-digit performance of his career and topped his previous career-high of 11 stops last season vs. USC. It is the second-highest total recorded this season by a P12 player.
- **The Bruins own a 12-6 record in the month of November since 2012 (2012:3-2, 2013: 4-1, 2014: 3-1, 2015:2-2). Bruin teams own a win in the first game played in the month of November dating back the past 7 seasons from 2009-present.
- **UCLA allowed just one play of over 40 yards in the first seven games of the season. Utah had six such plays in the last game.
- ** The Bruins have picked off at least one pass in each game this season except for Arizona.
- DB Adarius Pickett picked off his third pass of the season at ASU and is tied for 3rd in the P12 in interceptions...The Bruin team is tied for 3rd in the P12 with nine interceptions.
- **Receivers who have bettered or equaled their total number of catches in 2015. (2015/2016 Walker-9/21, Lasley 3/25, Adams 0/18, Roberts 1/12, Jamabo 5/13, C. Wilson not on team/6, Howard not on team/5, Griffin 0/2, Taua 0/2, Van Dyke 2/3, Olorunfunmi 2/7).
- *Josh Rosen recorded his 10th career 300-yard passing game against ASU and is now tied with Brett Hundley, 2012-14, for second on the all-time Bruin list. Cade McNown, 1995-98, is first on the list with 11.
- **The top 5 Bruin receivers are each averaging over 13 yards per catch.
- **TE Nate lese made career-best 8 catches for career-high 146 yards v. Utah...He has 22 catches for 361 yards in last 6 games.
- **DB Randall Goforth's five pass defenses vs. UNLV are tied for 2nd in the nation this season by a player in a single game.
- ** Mike Fafaul threw for 464 yards (3rd on all-time school list) against Utah, setting school marks for passing attempts (70) and completions (40). He is the sixth UCLA quarterback to throw for at least 400 yards passing in a game joining Rosen, McNown (twice), Drew Olson, Brett Hundley and Tommy Maddox
- Josh Rosen threw for a career-high 400 yards against ASU which is tied for sixth on the all-time school list with Cade McNown, 1997 vs Tennessee
- **Josh Rosen has thrown for and/or run for at least one touchdown

- in all 19 career games...He has thrown at least one scoring pass in 18/19 career games (not vs. Washington State, 2015).
- **Ishmael Adams is fifth on the all-time school kickoff return list with 61 (no. 4 is Brian Brown, 1986-89 66; no. 1 is Terrence Austin, 2006-09 89) and he is third on the school career list in return yardage with 1,480 yards. Josh Smith, 2010-11 is second (1,855).
- *Josh Rosen, now with 5,583 career passing yards, moved past Troy Aikman (1987-88: 5,298) and Tommy Maddox (1990-91: 5,363) and into sixth on the all-time UCLA career passing yardage list at ASU. Fifth is Tom Ramsey, 1979-82, with 6,168 yards.
- *Rosen, now with 429 career completions, moved past Aikman (406) in the ASU game and into sixth on the all-time school completions list. Fifth is Cory Paus, 1999-02, with 439 comple-
- **NFL Rosters filled with '15 Bruins seven members of last year's UCLA offensive unit are with teams in one capacity or another, including three receivers and three offensive linemen REC Devin Fuller, REC Jordan Payton, REC Thomas Duarte, OL Alex Redmond, C Jake Brendel, OL Caleb Benenoch, RB Paul Perkins ... A couple of last year's defenders also are listed on NFL rosters DL Kenny Clark, LB Aaron Wallace: as well as . K Ka'imi Fairbaim.
- **First starts --- Utah marked the first start for RB Bolu Olorunfunmi; The WSU game was first career start for OG Josh Wariboko-Alali and QB Mike Fafaul; ASU game marked first starts for WR Theo Howard and OT Andre James. Stanford was first start for TE Giovanni Gentosi; BYU was first for BE Cameron Griffin; UNLV was first start for LB Josh Woods and S Adarius Pickett; the A&M game marked first start for position players Poasi Moala OG; Soso Jamabo RB; Austin Roberts TE.
- **The Bruins held six straight opponents this season to under 400 yards of total offense for the first time since 2010.
- **BYU's 23 yards rushing was the fewest by a Bruin opponent since Arizona State gained 21 in a 2008 game.
- **Position Players with 20 starts DB Randall Goforth-40; DB Fabian Moreau-36; WR/DB Ishmael Adams-35; DL Eddie Vanderdoes-28; OL Conor McDermott-28; DB Jaleel Wadood-27; OL Scott Quessenberry-27; LB Kenny Young-26; DL/LB Deon Hollins-24; TE Nate lese 21, DL Takkarist McKinley-20.
- **Since the start of 2012 season, UCLA has won 22 of 25 games (88%) when winning the turnover battle and owns a record of 18-18 (50%) in games when losing or tying the turnover ratio.
- **The Bruins are 35-2 under Coach Mora when ahead at the half.
- **UCLA is 28-7 under Coach Mora when scoring first, 12-2 at home.
- **Primarily defensive players have scored 17 touchdowns while playing on offense since 2012.
- **The Bruins ran for five touchdowns vs. UNLV (most since running in six vs. Arizona in 2015).
- **Eli Ankou's blocked field goal at BYU this season was the 15th kick blocked by a Bruin under Coach Mora.
- **UCLA has won 28 straight overall games and 47 straight regular season games in which it has held the opponent to less than 20 points (last loss 17-16 to BYU in 2007 Las Vegas Bowl /last regular season loss 16-14 at Colorado 2003).
- **True Freshmen Played: 2016: 11, 2015: 10, 2014: 9, 2013: 18, 2012:12
 LB Krys Barnes, DB Brandon Burton, LS Johnny Den Bleyker, WR Ethan Fernea, WR Theo Howard, P Austin Kent, K JJ Molson, RB Jalen Starks, RB Brandon Stephens, DL Boss Tagaloa, LB Lokeni Toailoa.
- **QB Josh Rosen established a new school record by throwing 245 pass attempts without an interception (streak extended from third quarter game 6 at Stanford to 3rd quarter game 12 at USC) -- the old school mark was 199 by Drew Olson, 2005.
- **The Bruin defense kept Utah, Oregon St. and UNLV out of the end zone in 2015...The last time UCLA held at least 3 opponents without a touchdown in a season was during 1988 wins vs. Arkansas 17-3, Oregon 16-6, Arizona 24-3 and Long Beach State 56-3. Rose Bowl, matching the school record set in 1997-98.
- **Ishmael Adams' 96-yard interception return last season vs. Colorado was UCLA's 11th defensive touchdown scored since 2012.
- **Ishmael Adams' 96-yard interception return for a score last season vs. Colorado was his third career return for a touchdown, one shy of all-time school leader Alterraun Verner, 2006-09, who now plays with the Tampa Bay Bucs.
- ** UCLA has won 16 of its last 19 non-conference matchups, it had a streak of 11 straight non-conference wins snapped in last season's bowl loss to Nebraska. UCLA had won all 12 regular season non-conference games under Coach Mora before falling in overtime at Texas A&M earlier this season.
- **Record in alternate unis: '12 (Dark Blue) W-Arizona, L-Stanford; '13 (Black) W-Wash., W-Va Tech; '14 (Gray) W-Arizona; '15 (Black) W-Cal, (Black) L-WSU

UCLA IN THE ROSE BOWL (19-10) note: underlined indicates non-conf. oppt.

2016: 2-2 - - L-Utah; W-Arizona, L-Stanford, W UNLV

2015: 4-2 – L Wash. State, W Colorado, W California, L Arizona State; <u>W BYU; W Virginia</u> 2014: 3-3 – L Stanford, W USC, W Arizona, L Oregon, L Utah, <u>W Memphis</u>

2013: 5-1 -- L Arizona State, W Washington, W Colorado, W Cal, W New Mexico St., W Nevada

2012: 5-2 -- L Stanford, W USC, W Arizona, W Utah, L Oregon State, W Houston, W Nebraska

UCLA IN TRUE ROAD GAMES (18-9)

2016: 1-3 -- L at Washington State; L at Arizona State; W at BYU; L at Texas A&M

2015: 4-2 -- L at USC, W at Utah, W at Oregon State, L at Stanford, W at Arizona, W at UNLV

2014: 5-0 -- W at Washington, W at Colorado, W at Cal, W at Arizona State, W at Virginia 2013: 4-2 -- W at USC, W at Arizona, L at Oregon, L at Stanford, W at Utah, W at Nebraska 2012: 4-2 -- L at Stanford, W at Washington State, W at Arizona State, L at Cal, W at Colorado, W at Rice

UCLA VS. NON-CONFERENCE OPPONENTS (16-3)

2016: 2-1 -- W at BYU, W UNLV ,L at Texas A&M

2015: 3-1 -- W Virginia, W at UNLV, W BYU, L Nebraska (Foster Farms Bowl)

2014: 4-0 -- W Kansas State (Alamo Bowl), W Texas (at Arlington), W Memphis, W at Virginia

2013: 4-0 -- W Virginia Tech (Sun Bowl), W New Mexico State, W at Nebraska, W Nevada

2012: 3-1 -- L Baylor (Holiday Bowl), W Houston, W Nebraska, W at Rice

UCLA VS. AP RANKED OPPONENTS (13-9; 5-4 IN TRUE AWAY GAMES)

2016: 0-2 - at Colorado; L vs. #19 Utah; L vs. #7 Stanford

2015: 4-1 -- W @#18 Utah, W #20 Cal; L at #15 Stanford; W at #16 Arizona; W #19 BYU

2014: 4-1 -- W #11 Kansas St., W #24 USC, W #14 Arizona, L vs. #12 Oregon, W at #15 ASU 2013: 2-3 -- W at #23 USC, L v. #19 ASU, L at #2 Oregon, L at #13 Stanford, W at #23 Nebraska

2012: 3-2 -- L at #8 Stanford, L #11 Stanford, W #21 USC, W #24 Arizona, W #17 Nebraska

BRUINS HIGHEST AP REGULAR SEASON RANKINGS BY RECENT YEARS

2016-#16//2015-#7//2014-#7//2013-#9//2012-#15//2011-na//2010-na//2009-na//2008-#23//2007-#11//2006-na//2005-#7 // 2004 - na // 2003 - na // 2002 - #20 // 2001 - #4 // 2000 - #6

STARTING EXPERIENCE BY POSITION (total starts)

REC (48)-Kenneth Walker III (16), Eldridge Massington (15), Darren Andrews (10), Mossi Johnson (3), Stephen Johnson III (1), Theo Howard (1), (also --- Ishmael Adams 35/2 at WR; 33 at DB)

TE (12) - Nate lese (21/8 as TE): Austin Roberts (3), Gio Gentosi (1)

OL (98) - Conor McDermott (28), Scott Quessenberry (27), Kenny Lacy (19), Kolton Miller (10), Najee Toran (8), Andre James (3), Josh Warioko-Alali (1), Poasi Moala (1), Cristian Garcia (1)

QB (21) - Josh Rosen (19), Mike Fafaul (2)

RB (9) - Nate Starks (5) , Soso Jamabo (3), Bolu Olorunfunmi (1)

DL (78) - Eddie Vanderdoes (28), Takkarist McKinley (20), Eli Ankou (15), Matt Dickerson (8), Jacob Tuioti-Mariner (7), (also Deon Hollins 24 at LB)

LB (53) - Kenny Young (26), Jayon Brown (17), Isaako Savaiinaea (4), Cameron Judge (3), Josh Woods (3)

DB (147) - Randall Goforth (40), Fabian Moreau (36), Jaleel Wadood (27), Tahaan Goodman (14), Marcus Rios (13), Nate Meadors (7), John Johnson (6), Adarius Pickett (4)

Special Teams (23)- PK (8) - JJ Molson (6), Andrew Strauch (2) //// P (8) - Austin Kent (7), Steffan Flintoft (1) //// LS (8) - Johnny Den Bleyker (8)

JOSH ROSEN AND THE RECORD BOOK

BRUIN TRUE FRESHMAN QB RECORDS

Most Passing Yards in a Game - 399 by Josh Rosen, 2015 vs. Cal --- old mark 306 by Cade McNown, 1995 vs. Fresno State

Most Passing Yards in a Season - 3,668 by Josh Rosen, 2015; old mark 1,698 by Cade McNown, 1995

Most 300-yard Passing Games in a Season - 6 by Josh Rosen, 2015; also ties overall school mark; old fresh. mark 1 by Cade McNown,

Most TD Passes in a Game - 3 by Josh Rosen, 2015 vs. Nebraksa, Cal, UVa and by Cade McNown, 1995 vs. Kansas

Most TD Passes in a Season - 23 by Josh Rosen, 2015 — old mark 7 by Cade McNown, 1995

Most Passing Att in a Game - 57 by Josh Rosen, 2015 — old mark 7 by Cade McNown, 1995

Most Passing Att in a Game - 57 by Josh Rosen, 2015, vs. WSU — old mark 34 by Cade McNown, 1995 vs. Kansas

Most Completions in a Game - 34 by Josh Rosen, 2015 vs. Cal — old mark 18 by Cade McNown, 1995 vs. Fresno 5.

Longest Pass Play in a Game - 70 yards Josh Rosen to Darren Andrews at Stanford, 2015 — old mark 63 yards Tom Ramsey to Jojo Townsell

UCLA CAREER PASSING YARDAGE LEADERS (1937-present)

	Year	Att C	omp	Yds	Pct	TD
1.Cade McNown	1995-98	1,250	694	10,708	.555	68
2.Brett Hundley	2011-14	1,241	837	9.966	.675	75
3.Drew Olson	2002-05	1,148	664	8,532	.578	67
4.Cory Paus	1999-02	816	439	6,877	.538	42
5.Tom Ramsey	1979-82	751	441	6,168	.587	50
6.Josh Rosen	2015-16	718	429	5,583	.597	33
7. Tommy Maddox	1990-91	670	391	5,363	.584	33
8.Trov Aikman	1987-88	627	406	5.298	.648	41

UCLA SINGLE SEASON PASSING YARDAGE LEADERS (1937-present)

	Year	Att C	omp	Yds	Pct	TD	CI
1.Brett Hundley	2012	478	318	3,740	.665	29	Fr.R
2. Josh Rosen	2015	487	292	3,668	.600	23	Fr.
15. Cade McNown	1996	336	176	2,424	.524	12	So.
16. Dennis Dummit	1970	344	175	2,393	.510	14	Sr.
17. Kevin Craft	2008	417	232	2,341	.556	17	So.
18. Rick Neuheisel	1983	267	185	2,245	.693	13	Sr.
19. Cory Paus	2000	241	134	2,154	.556	17	So.
20. Drew Olson	2003	325	173	2,067	.532	10	So.
Wayne Cook	1993	297	165	2,067	.556	18	Jr.
also Iosh Rosen	2016	231	137	1.915	.593	10	So.

UCLA CAREER PASSING COMPLETIONS LEADERS (1937-present)

				Yas		Iυ
1.Brett Hundley	2011-14	1,241	837	9,966	.675	75
2.Cade McNown	1995-98	1,250	694	10,708	.555	68
3.Drew Olson	2002-05	1,148	664	8.532	.578	67
4.Tom Ramsey	1979-82	751	441	6,168	.587	50
5.Cory Paus	1999-02	816	439	6,877	.538	42
6.Josh Rosen	2015-16	718	429	5,583	.597	33
7.Trov Aikman	1987-88	627	406	5.298	.648	41

UCLA SINGLE SEASON PASSING COMPLETIONS LEADERS (1937-present) Year Att Comp Yds Pct TD 2012 478 318 3,740 .665 29 2015 487 292 3,668 .600 23 1970 344 175 2,393 .510 14 (based on completions) 1. Brett Hundley Fr R 2. Josh Rosen 18. Dennis Dummit Sr. also Josh Rosen 2016 231 137 1,915 .593 10

UCLA CAREER TOUCHDOWN PASS LEADERS

OOLA GARLER TOOGTIDOWN TAGG LEADER					
Name	Year	Tds			
 Brett Hundley 	2011-14	75			
2. Cade McNown	1995-98	68			
Drew Olson	2002-05	67			
4. Tom Ramsey	1979-82	50			
5. Cory Paus	1999-02	42			
6. Troy Aikman	1987-88	41			
7. Wayne Cook	1991-94	34			
8. Josh Rosen	2015-16	33			
Tommy Madd	lox1990-91	33			

UCLA TOUCHDOWN PASS LEADERS IN A SEASON

Name	Year	Tds
 Drew Olson 	2005	34
Brett Hundley	2012	29
Cade McNown	1998	25
4. Brett Hundley	2013	24
Cade McNown	1997	24
Troy Aikman	1988	24
7. Josh Rosen	2015	23

UCLA CAREER TOTAL OFFENSE LEADERS (1937-present)

OOLA OAKELK TO	OOLA GARLER TOTAL OF LINGL LLADERO (1997 present)					
	Year	Plays	Rush	Pass	Total Yds	
1. Brett Hundley	2011-14	1,720	1,747	9,966	11,713	
Cade McNown	1995-98	1,563	577	10,708	11,285	
3. Drew Olson	2002-05	1,347	-208	8,532	8,324	
4. Cory Paus	1999-2002	960	-427	6,877	6,450	
5. Tom Ramsey	1979-82	1,055	87	6,168	6,255	
6. Josh Rosen	2015-16	777	-56	5,583	5,527	
7. Tommy Maddox	1990-91	837	119	5,363	5,482	
8. Gary Beban	1965-67	937	1,271	4,087	5,358	
9. Troy Aikman	1987-88	784	-4	5,298	5,294	

UCLA SINGLE SEASON TOTAL OFFENSE LEADERS (1937-present)

	Year	Plays	Rush	Pass	Total Yds	CI
 Brett Hundley 	2012	638	355	3,740	4,095	Fr.R
Brett Hundley	2013	531	748	3,071	3,819	So.R
Brett Hundley	2014	551	644	3,155	3,799	Jr.R
4. Josh Rosen	2015	524	16	3,668	3,684	Fr.
18. Kevin Prince	2011	344	424	1,828	2,252	Jr.
19.Kevin Prince	2009	376	179	2,050	2,229	Fr.R
20. John Sciarra	1975	343	787	1,313	2,100	Sr.
also Josh Rosen	2016	253	-72	1,915	1,843	So.

UCLA MULTI-GAME 300-YARD PASSING GAME LEADERS IN A CAREER

Name	Years	Games	
 Cade McNown 	1995-98	11	
2. Brett Hundley	2012-14	10	
Josh Rosen	2015-16	10	

UCLA MULTI-GAME 350-YARD TOTAL OFFENSE GAME LEADERS IN A CAREER

Name	Years	Games
 Cade McNown 	1995-98	8
Brett Hundley	2012-14	8
3 Insh Rosen	2015-16	5

OFFENSIVE TOUCHDOWNS BY DEFENSIVE PLAYERS SINCE 2012 —

GAME	PLAYER	SCORING
2012 Houston	DL Datone Jones	7 yd pass
2012 at Cal	DL Cassius Marsh	4 yd pass
2013 at Arizona	LB Myles Jack	66 yd run
2013 Wash.	LB Myles Jack	8 yd run
2013 Wash.	LB Myles Jack	1 yd run
2013 Wash.	LB Myles Jack	1 yd run
2013 Wash.	LB Myles Jack	2 yd run
2013 Wash.	DL Cassius Marsh	2 yd pass
2013 Ariz. St.	LB Myles Jack	3 yd run
2013 at USC	DL Eddie Vanderdoe	s1 yd run
2013 at USC	LB Myles Jack	3 yd run
2014 Memphis	LB Myles Jack	4 yd run
2014 Utah	DL Eddie Vanderdoe	s1 yd run
2014 at Colo.	LB Myles Jack	3 yd run
2014 at Wash.	LB Myles Jack	28 yd run
2015 Virginia	LB Myles Jack	1 yd run
2015 Virginia	DL Kenny Clark	3 yd pass

BLOCKED KICKS DIARY SINCE 2012 -

BLUCKED KICKS DIAKT SINCE 2012 —					
GAME	PLAYER	BLOCK	RESULT		
2016-@BYU	Eli Ankou	FG	UCLA poss., end of half		
2015-@UNLV	Takkarist McKinle	y punt	UCLA poss. = FG		
2014-Arizona	Ishmael Adams	FG	UCLA poss., punt		
2013-Wash.	Eric Kendricks	FG	UCLA poss., punt		
2013-Ore.	Myles Jack	punt	UCLA poss. = TD pass		
2013-NMx St	Cassius Marsh	FG	UCLA poss. = end of half		
2013-Nevada	Kenny Orjioke	punt	Returned for TD		
2012-USC	Sheldon Price	FG	UCLA possession, punt		
2012-USC	Eric Kendricks	punt	UCLA possession = TD		
2012-@Wa. St	Anthony Barr	punt	UCLA possession = half		
2012-@Wa. St	J. Zumwalt	punt	UCLA possession, fumble		
2012-@Wa. St	Cassius Marsh	FG	Touchback UCLA poss.		
2012-@Wa. St	Datone Jones	FG	Returned for TD		
2012-@Cal	Datone Jones	XPT	Kickoff		
2012-@Cal	Dalton Hilliard	XPT	Kickoff		

300-YARD PASSING GAMES IN MORA ERA —					
Game	Yards	Result			
2016 Utah	464	L			
2016 at Ariz. State	444	L			
2016 Arizona	350	W			
2016 at BYU	307	W			

2016 at Texas A&M	343	L
2015 Nebraska	319	L
2015Wash.St.	340	L
2015 at Ore. State	390	W
2015 Cal	399	W
2015 at Stanford	325	L
2015 Virginia	351	W
2014 USC	326	W
2014 Wash.	302	W
2014 at Cal	330	W
2014 Ariz. State	355	W
2014 Memphis	396	W
2013 Cal '	410	W
2013 New Mex. St.	394	W
2013 Nevada	302	W
2012 Baylor	329	L
2012 Arizona	303	W
2012 Ore. State	372	L
2012 Houston	320	W
2012 Nebraska	309	W
2012 at Rice	303	W

DEFENSIVE	SCORES	SINCE	2012 —
-----------	--------	-------	--------

Game	Player	Scoring Play	Resul
2012 at Rice	Damien Holmes	44 yd fumble return	TD
2012 Nebraska	Datone Jones	taćkle QB in end zone	Safety
2012 Houston	Eric Kendricks	23 yd fumble return	TD
2012 at Wash. St.	Eric Kendricks	40 yd fumble return	TD
20013 Va. Tech	Myles Jack	24 yd int. return	TB
2014 at UVa	Ishmael Adams	20 yd int. return	TD
2014 at Uva	Randall Goforth	75 yd fumble return	TD
2014 at UVa	Eric Kendricks	37 int. return	TD
2014 at ASU	Ishmael Adams	95 yd int. return	TD
2015 at UNLV	Kenny Young	23 yd int. return	TD
2015 Colorado	Ishmael Adams	96 yd int. return	TD

50-YD PLUS OFFENSIVE TOUCHDOWNS SINCE 2012 —

(Game	Player	Scoring Play
2	2012 at Rice	Brett Hundley	72-yd run
2	2012 at Rice	Jonathan Franklin	74-yd run
2	2012 at Rice	Jonathan Franklin	78-yd run
2	2012 Oregon St.	Shaq Evans	65-yd pass
2	2012 Utaĥ	Shaq Evans	64-yd pass
2	2012 at Ariz. State	Damien Thigpen	65-yd pass
2	2012 at Stanford	Jonathan Franklin	51-yd run
2	2013 at Colorado	Devin Fuller	76-yd pass
2	2013 at Arizona	Shaq Evans	66-yd pass
2	2013 at Arizona	Myles Jack	66-yd run
2	2013 Va. Tech	Brett Hundley	86-yd run
2	2013 Va. Tech	Shaq Evans	59-yd pass
2	2014 Memphis	Kenneth Walker III	62-yd pass
2	2014 at Ariz. St	Eldridge Massington	80-yd pass
	2014 at Ariz. State	Jordan Payton	80-yd pass
	2014 Utah	Devin Fuller	93-yd pass
2	2014 at Colorado	Paul Perkins	92-yd run
	2014 Arizona	Jordan Payton	70-yd pass
	2014 at Wash.	Kenneth Walker III	57-yd pass
	2014 USC	Thomas Duarte	57-yd pass
	2015 at UNLV	Paul Perkins	56-yd run
	2015 at Arizona	Jordan Payton	59-yd pass
	2015 at Stanford	Darren Andrews	70-yd pass
	2015 Colorado	Paul Perkins	82-yd run
	2015 Nebraska	Kenneth Walker	60-yd pass
	2016 at Texas A&M		62-yd pass
	2016 Arizona	Kenneth Walker	62-yd pass
	2016 at Ariz. State	Jordan Lasley	52-yard pass
2	2016 Utah	Nate lese	50-yd pass
2	2016 Utah	Jordan Lasley	75-yd pass

CONSECUTIVE GAMES WITH A RECEPTION —

Name	#Games	First Game of Streak
Darren Andrews	16	at Stanford, 2015
Eldridge Massington	10	at USC, 2015
Kenneth Walker III	9	vs. Nebraska, 2015
Ishmael Adams	7	at Texas A&M, 2016
Nate lese	7	vs. UNLV, 2016
Austin Roberts	3	at Arizona State, 2016
Jordan Lasley	2	at Wash. State, 2016

300-YARD RUSHING GAMES IN MORA ERA —

GAME	YARDS	RESUL
2014 at Colorado	309	W
2014 Oregon	328	L
2013Nevada	345	W
2012 Arizona	308	W
2012 Nebraska	344	W
2012 at Rice	343	W

100-YARD GAMES —

Care
3
2
1
1
1

UCLA'S LARGEST COME-FROM BEHIND VICTORIES (dating back to 1980) —

Deficit	Year	Opponent	Trailed / Qtr.	Won
22	2005	Northwestern (Sun Bowl)	0-22 / First	50-38
21	2005	at Stanford	3-24 / Fourth	30-27ot
21	2005	at Washington State	7-28 / Second	44-41ot
21	2000	Arizona State	0-21 / Second	38-31
21	1982	at Michigan	0-21 / Second	31-27
20	1979	California	7-27 / Third	28-27
18	2013	at Nebraska	3-21 / Second	41-21
18	1986	Arizona	0-18 / Third	32-25
17	2004	at Washington	7-24 / First	37-31
17	1996	USC	21-38 / Fourth	48-41
16	1997	Texas A&M ('98 Cotton Bowl)	0-16 / Second	29-23

DID YOU KNOW...

- Three Bruin coaches and 12 players, including 2014 inductee John Sciarra, 2012 inductee Jonathan Ogden, 2010 inductee Randy Cross and 2008 inductee Troy Aikman, are enshrined in the National Football Foundation Hall of Fame.
- UCLA has 15 former players working in the broadcast media - Troy Aikman, Charles Arbuckle, Wayne Cook, Randy Cross, Terry Donahue, Danny Farmer, Ryan Nece, Rick Neuheisel, David Norrie, Ron Pitts, Tom Ramsey, Matt Stevens, J.J. Stokes, Rick Walker, James Washington.
- Five Bruins have been voted in to the NFL Hall of Fame-OL Johnathan Ogden-2013; QB Troy Aikman-2006; DB Jimmy Johnson-1994; WR/coach Tom Fears-1970; QB/P/PK/DB Bob Waterfield-1965.
- The selection of defensive lineman Kenny Clark by the Green Bay Packers in the first round of the 2016 NFL draft marked the 32nd time a UCLA player has been taken in round one.
- Twenty-two UCLA players have been selected to CoSIDA Academic All-America teams a total of 27 times. Offensive lineman Chris Joseph (2006, 2007) and wide receiver Cormac Carney (1981, 1982) were two-time first-team selections.
- UCLA has produced six quarterbacks Troy Aikman, Steve Bono, Billy Kilmer, Tommy Maddox, Tom Ramsey, Jay Schroeder to have played that position on a Super Bowl team.
- Quarterback Drew Olson finished eighth in the 2005 Heisman Trophy balloting. It marked the 21st time that a Bruin has finished in the top 10 of the Heisman Trophy voting.
- UCLA has had at least one former player be a member of one of the teams in 32 of the last 35 Super
- The only three-time consensus All-Americans in Pac-10 history are Bruins (LB Jerry Robinson and S Kenny Easley).
- Since 2000, UCLA has had 20 finalists / winners of National player awards --- 2015 Ka'imi Fairbairn -Lou Groza Award winner; 2014 Eric Kendricks - Lott IMPACT Award winner; Butkus Award winner; Brett Hundley - Manning Award finalist, Unitas Award finalist; 2013 Anthony Barr - Lott IMPACT Trophy winner, Lombardi Award finalist, Bednarik Award finalist; Myles Jack - Hornung Award finalist; <u>2012</u> Johnathan Franklin - Doak Walker Award finalist; 2009 Kai Forbath - Groza Award winner; 2005 Marcedes Lewis-Mackey Award winner; 2004 M. Lewis, Mackey finalist; 2002 Mike Seidman-Mackey finalist; 2004 Chris Kluwe-Ray Guy Award finalist; 2003 Dave Ball-Bronco Nagurski Award finalist; 2001 Robert Thomas-Dick Butkus Award finalist; 2000 Freddie Mitchell-Fred Biletnikoff Award finalist; 2003 D. Ball-Vince Lombardi Award finalist; 2006 Justin Hickman-Ted Hendricks Award finalist; 2003 D. Ball-Ted Hendricks Award finalist; 2003 D. Ball-Chevrolet National Defensive Player of the Year Award.
- On May 13, 2007 UCLA became the first school in history to win 100 NCAA team championships. The Bruins currently have 113 NCAA titles to their credit (winning Men's Water Polo in 2015).

SPECIAL TEAMS TOUCHDOWNS SINCE 2012 —

GAME
2012 at Wash. St. Sheldon Price
2013 Nevada
2014 Arizona St. Ishmael Adams
100-yd kickoff return

A CT MINITE	WINC/TIEC	(dating	hook to	1000\

LAST MINUTE	WINS/TIES (dating b	ack to 1980) —			
Name	Date `	Oppt.	Play	Time	Score
Brett Hundley	Oct. 25, 2014	at Colorado	8 yd run	2 ot	40-37
Ka'imi Fairbairn	Oct. 27, 2012	at ASU	33 yd fg	0:00	45-43
Derrick Coleman	Nov. 5, 2011	ASU	1 yd run	0:49	29-28
Kai Forbath	Nov. 6, 2010	Ore. St.	51 yd fg	0:00	17-14
Kai Forbath	Sept. 1, 2008	Tennessee	42 yd fg	1 ot	27-24
Cory Harkey	Oct. 18, 2008	Stanford	7 yd pass from Kevin Craft	0:10	23-20
Maurice Drew	Oct. 1, 2005	Washington	1 yd run	1:08	21-17
Maurice Drew	Oct. 8, 2005	Cal	28 yd pass from Drew Olson	1:35	47-40
Maurice Drew	Oct. 15, 2005	at Wash. St.	1 yd run	1ot	44-41
	re on Drew Olson's 9-yd pass to i				
Robert Breazell	Oct. 29, 2005	at Stanford	23 yd pass from Drew Olson	1 ot	30-27
	e on Maurice Drew's 1 yd run wi				
Justin Medlock	Oct. 18, 2003	California	41 yd fg	1 ot	23-20
Cory Paus	Oct. 28, 2000	Arizona	13 yd run	0:48	27-24
Chris Griffith	Nov. 19, 1999	Washington	22 yd fg	1 ot	23-20
Chris Sailer	Oct. 17, 1998	Oregon	24 yds	1 ot	41-38
Brad Melsby	Nov. 7, 1998	at Oregon St.	61 yd pass from Cade McNown	0:21	41-34
Skip Hicks	Nov. 23, 1996	USC	25 yd run	2 ot	48-41
	re on Hicks' 11 yd run with 0:39				
Louis Perez	Nov. 14, 1992	at Oregon	40 yds	0:00	9-6
Brad Daluiso	Sept. 15, 1990	Stanford	21 yds	0:01	21-20
Brad Daluiso	Nov. 10, 1990	at Washington	43 yds	0:10	25-22
Gaston Green	Sept. 7, 1985	at BYU	2 yd run	1:02	27-24
Willie Anderson	Sept. 14, 1985	at Tennessee	25 yd pass from David Norrie	0:37	26-26
Mike Young	Sept. 17, 1983	ASU 19 yd pass	s from R. Neuheisel/K. Nelson 2-pt run	1:36	26-26

GAME-WINNING LAST MINUTE FIELD GOALS (dating back to 1980) -

Name	Date	Opp.	Distance	Time	Final
Ka'imi Fairbairn	Oct. 27, 2012	at Ariz. State	33 yds	0:00	45-43
Kai Forbath	Nov. 6, 2010	Oregon State	51 yds	0:00	17-14
Kai Forbath	Sept. 1, 2008	Tennessee	42 yds	1 ot	27-24
Justin Medlock	Oct. 18, 2003	Cal	41 yds	1 ot	23-20
Chris Griffith	Nov. 19, 1999	Washington	22 yds	1 ot	23-20
Chris Sailer	Oct. 17, 1998	Oregon	2yds	1 ot	41-38
Louis Perez	Nov. 14, 1992	at Oregon	40 yds	0:00	9-6
Brad Daluiso	Nov. 10, 1990	at Washington	43 yds	0:10	25-22
Brad Daluiso	Sept. 15, 1990	Stanford	21 yds	0:01	21-20
John Lee	Oct. 13, 1984	Wash. State	47 yds	0:00	27-24
John Lee	Jan. 1, 1985	Miami (Fiesta Bowl)	22 yds	0:51	39-37

OTHER TIDBITS

VS. COLORADO - UCLA leads the series with Colorado by a 9-2 count. The Bruins have won all five meetings since the Buffs joined the Pac-12 Conference in 2011.

Last year in the Rose Bowl, Colorado ran 114 plays from scrimmage, including a 40-4 edge in plays during the second quarter, and held the ball for more than 41 minutes, but the Bruins came away with a 35-31 win. Soso Jamabo ran for the deciding score midway through the fourth quarter. Josh Rosen passed for 262 yards and a touchdown pass. The Bruins endured an 18-0 scoring run by Colorado in the second half after building an 21-6 lead at the intermission. CU went ahead 31-28 after scoring on a fumble return and a short run in the first four minutes of the fourth quarter, setting the stage for Jamabo's score. A late interception by Nate Meadors ended CU's hopes of a final comeback.

On the last trip to Boulder in 2014, UCLA needed a Brett Hundley touchdown dash in the second overtime to hold off the Buffaloes, 40-37. The Bruins scored the first 17 points in the contest only to see CU tally the last 17 points in regulation to tie the score at 31-all. Paul Perkins' 92-yard run, tied for the second-longest run in school history, opened the game's scoring. UCLA led 31-14 to begin the fourth quarter before the Buffs battled back to even the score on a field goal in the final minute of regulation.

TICKETS — Tickets for 2016 UCLA games are on sale at uclabruins.com/tickets. The Bruins have a pair of home games at the Rose Bowl remaining – Nov. 12 vs. Oregon State and Nov. 19 vs. USC.

WORKING OVERTIME — UCLA has an 8-2 record in overtime games.

2016-UCLA 24, at Texas A&M 31 1ot /// 2014-UCLA 40, at Colorado 37 2ot /// 2008 - UCLA 27, Tennessee 24 1ot /// 2005 - UCLA 30 at Stanford 27 1ot and UCLA 44 at Wash. State 41 1ot /// 2003 - UCLA 23, Cal 20 1ot /// 2000 - UCLA 38 at Cal 46 3ot /// 1999 - UCLA 23, Washington 20 1ot /// 1998 UCLA 41, Oregon 38 1ot /// 1996 - UCLA 48. USC 41 2ot

BRUINS IN THE POLLS — The Bruins finished ranked in the final polls in 2013 for the first time since the 2005 season. It was most recently in the top five of the Associated Press poll in the 2001 season, when it spent two weeks at No. 4 after winning its first six games.

NON-SATURDAY GAMES — UCLA will play a Thursday night affair on Nov. 3 at the University of Colorado. Last season, in back-to-back weeks, the Bruins took the field at Stanford (loss) and in the Rose Bowl versus California (win). In 2014, on Thursday night at Arizona State, the Bruins bested the Sun Devils and on Friday of Thanksgiving week, at home, in the Rose Bowl against Stanford, the Cardinal dropped the Bruins.

In 2013, the Bruins won at Utah on a Thursday night and at home versus Washington on a Friday night. The last time UCLA had previously played a Friday game during the regular season was in 2011 at Arizona State. The most recent previous home game to have been played on Friday had been against Arizona on Oct. 27. 1978.

In 2012, UCLA opened the season with a win at Rice on a Thursday evening. In 2011, it played at Arizona on a Thursday evening. In the 2010 season, the Bruins played three non-Saturday games - Oct. 21 at Oregon, Nov. 18 at Washington and Nov. 26 at Arizona State.

Prior to 2010, the last time the Bruins played a regular-season non-Saturday game was Friday, Nov. 28, 2008 at Arizona State, dropping a 34-9 decision. The Bruins also played a Monday night game that year, defeating Tennessee, 27-24 in overtime on Labor Day night (Aug. 30). Before 2008, UCLA had not played on a week night since Thurs., Sept. 30, 1993, a 52-13 victory at San Diego State. The Bruins also played at San Diego State on Thurs., Sept. 26, 1991 (won, 37-12).

BRUIN FRESHMEN OVER THE YEARS —

UCLA played eight true freshmen in the 2016 opener at Texas A&M - DL Boss Tagaloa, K JJ Molson, LS Johnny Van Bleyker, P Autin Kent, , DB Brandon Burton, LB Lokeni Toailoa, WR Ethan Fernea, RB Brandon Stephens. RB Jalen Starks, LB Krys Barnes and WR Theo Howard saw action against UNLV.

The Bruins played a total of 10 true freshmen in 2015. Five saw action in the 2015 seasonopener against Virginia --- QB Josh Rosen, RB SoSo Jamabo, RB Bolu Olorunfinmi, DB Octavius Spencer and TE Chris Clark. Nine true frosh took the field in the 2014 season. Seven saw action in the 2014 opener at UVa.

The Bruins established a new school mark in 2013 when guard Scott Quessenberry took the field at Oregon as the 18th true freshman to see action that season. Fifteen true frosh had seen action that season in the opener against Nevada. UCLA played 12 true freshmen in 2012. One first-year player saw action in 2011. In both 2009 and 2010, UCLA played 10 true freshmen.

UCLA started a true freshman quarterback (Josh Rosen) in the season opener last season for the first time in school history. The last true freshman defender to start an opener was safety Rahim Moore in 2008 vs. Tennessee.

2016 TURNOVERS

	UCLA TO	Outcome	Pts
@Texas A&I	M Rosen int.	FG miss	0
	Rosen Int.	punt	0
	Rosen Int.	downs	0
UNLV	J. Starks fumble	TD run	7
@BYU	Rosen Int.	punt	0
Stanford	Rosen fumble	TD return	6
Arizona	none		0
@ASU	Rosen fumble	FG	3
	Fafaul int.	FG	3
	Rosen Int.	FG	3
	Fafaul Int.	end of game	0
@WSU	Walker fumble	downs	0
	Fafaul int.	fumble	0
	Lasley fumble	punt	0
	Fafaul int.	end of game	0
Utah	Fafaul int.	FG	3
	Fafaul fumble	Int	0
	Fafaul Int.	FG	3
	Fafaul Int.	TD run	7
	Fafaul Int.	punt	0
Totals	19 (6 fum./13 int.)	3TD, 5FG	35

	Oppt. TO	Outcome	Pts.
@Texas A&M	fumble (force Goodman, Young recover)	FG	3
	Int. (Pickett)	punt	0
UNLV	Int. (Goforth)	TD run	7
	Int. (Goforth)	fumble	0
@BYU	Int. (Pickett)	FG	3
Stanford	Int. Young	TD	7
	fumble (force Goodman, Pickett recover)	FG	3
Arizona	none		0
@ASU	Fumble (Young recover)	FG miss	0
	Int. (Moreau)	punt	0
	Int (Pickett)	punt	0
@WSU	Int (Brown)	punt	0
	Fumble QB (Tuioti-Mariner recover)	TD pass	7
<u>Utah</u>	Fumble QB (McKinley force, recover)	TD run	7
	Int. (Brown)	Int.	0
Totals	14 (5 fum./ 9 int.)	4Tds, 3Fa	37

2016 20-YARD PLAYS BY UCLA PLAYERS *= blocked kick return

Player	No.	עו	Kun	Pass	KK	PK	IK	FK
Adams	11	0	0	1	10	0	0	0
Andrews	8	3	1	8	0	0	0	0
lese	6	1	0	6	0	0	0	0
Walker	5	3	0	5	0	0	0	0
Jamabo	5	1	2	3	0	0	0	0
Lasley	4	2	0	4	0	0	0	0
Massington	4	0	0	4	0	0	0	0
Roberts	3	0	0	3	0	0	0	0
lese	2	0	0	0	2	0	0	0
Olorunfunmi	2	0	2	0	0	0	0	0
Goforth	2	0	0	0	1	0	1	0
Pickett	2	0	0	0	0	2	0	0
B. Stephens	1	0	1	0	0	0	0	0
M. Johnson	1	1	0	1	0	0	0	0
C. Wilson	1	0	0	1	0	0	0	0
Massington	1	0	0	1	0	0	0	0
N. Starks	1	0	1	0	0	0	0	0
Young	1	0	0	0	0	0	1	0

2016 BRUIN 20-YARD PLAYS

_		DIVOIN 20-TAILD FLATS	0
Yds T		Player(s) Olorunfunmi	Oppt. Texas A&M
	Run		
	ass	Andrews pass from Rosen	Texas A&M
	Pass	Roberts pass from Rosen	Texas A&M
	ass*	Walker pass from Rosen	Texas A&M
	ass	Jamabo pass from Rosen	UNLV
	(OR	Adams	UNLV
	Run*	Jamabo	UNLV
	Run	Stephens	UNLV
	Pass	M. Johnson pass from Rosen	UNLV
		Goforth	UNLV
	(OR	Adams	UNLV
	(OR	Adams	UNLV
	Run	Jamabo	UNLV
		Adams	UNLV
	ass	Lasley from Rosen	UNLV
	ass	Lasley from Rosen	UNLV
	ass	Andrews from Rosen	BYU
	ass	Andrews from Rosen	BYU
	ass	lese from Rosen	BYU
	ass	Adams from Rosen	BYU
	nt Ret	Young	Stanford
	ass	lese from Rosen	Stanford
	ass	Walker from Rosen	Stanford
	ass	C. Wilson from Rosen	Stanford
20 P	ass	lese from Rosen	Stanford
	Run	Olorunfunmi	Stanford
24 P	ass	Andrews from Rosen	Stanford
52 K	(OR	Adams	Arizona
62 p	oass*	Walker from Rosen	Arizona
37 p	oass	Massington from Rosen	Arizona

29 run N. Starks 31 Pret Pickett 21 pass Walker from Rosen 50 KOR Goforth 40 pass Adwlare from Rosen 42 pass Andrews from Rosen 52 run* Andrews 64 pass Aboets from Rosen 52 pass Lese from Fafaul 6 pass Joanbob from Rosen 52 pass* Lasley from Rosen 42 pass Andrews from Rosen 22 pass* Andrews from Fafaul 4 pass Adams from Fafaul 24 pass Adams from Fafaul 25 pass Lase from Fafaul 26 pass Massington from Fafaul 27 pass Massington from Fafaul 28 KOR Adams 29 pass Massington from Fafaul 20 KOR Adams 20 Fort Preter Fricket	Arizona Asu Udah Utah Utah Utah Utah Utah Utah Utah Ut
-------------------------------------------------------------------------------------------------------------------------------------------------------------------------------------------------------------------------------------------------------------------------------------------------------------------------------------------------------------------------------------------------------------------------------------------------------------------------------------------------------------------------------------------------------------------------------------------------------------------------------------------------------------------------------------------------------------------------------------------------------------------------------------------------------------------------------------------------------------------------------------------------------------------------------------------------------------------------------------------------------------------------------------------------------------------------------------------------------------------------------------------------	--------------------------------------------------------------------------------------------------------------------------------------------------------------------------------------------

^{* =} play resulted in TD

OPPT. 20-YARD PLAYS

Texas A&M- (9) 20 KOR, 30 KOR, 22 KOR, 42 run, 33 pass, 20 run, 40 pass*, 26 KOR, 21 KOR UNLY- (7) 27 KOR, 26 KOR, 20 pass, 24 KOR, 31 pass, 37 run, 33 KOR BYU- (2) 39 pass, 23 pass

Stanford- (2) 30 rush, 23 pass

Starlora- (6) 30 rush, 24 pass, 23 KOR, 20 KOR, 31 pass, 22 KOR

AYJO CARD (2) 28 KOR, 37 int. ret., 30 pass, 22 int. ret., 26 KOR, 20 pass

WSU- (5) 20 pass, 34 KOR, 36 KOR, 21 pass, 24 pass

Utah- (12) 99 KOR, 42 pass, 20 KOR, 24 run, 26 run, 43 run, 43 pass, 21 pass, 22 KOR, 26 run, 64 run, 55 run

SCORING DRIVES

UCLA Scoring Drives

	Scoring Driv				
Qtr.	Opp.	Scoring Play	Plays	Yds	TOP
1	Texas A&M	Molson 38 fg	4	22	2:12
2	Texas A&M	Molson 20 fg	12	93	4:46
2	Texas A&M	Molson 23 fg	7	69	2:30
4	Texas A&M	Olorunfunmi 9 yd run	7	64	2:59
4	Texas A&M	Walker 62 yd pass from Rosen	3	77	1:03
1	UNLV	Jamabo 3 yd run	14	71	5:40
2	UNLV	Jamabo 23 yd run	9	66	4:16
2	UNLV	M. Johnson 29 pass from Rosen	7	75	3:12
2	UNLV	Jamabo 7 yd run	6	21	2:52
4	UNLV	Olorunfunmi 1 yd run	10	73	3:00
4	UNLV	Rosen 1 yd run	13	88	5:43
2	BYU	Griffin 6 yd pass from Rosen	12	80	5:41
2	BYU	Molson 24 field goal	6	32	1:54
3	BYU	Andrews 33 yd pass from Rosen	10	76	4:16
1	Stanford	lese 10 yd pass from Rosen	6	26	3:03
2	Stanford	Molson 27 field goal	13	70	5:02
4	Stanford	Molson 35 field goal	9	57	4:23
1	Arizona	Starks 2 yd run	5	40	1:39
1	Arizona	Walker 62 yd pass from Rosen	1	62	0:14
3	Arizona	Howard 19 yd pass from Rosen	6	65	2:22
3	Arizona	Molson 39 yd field goal	4	8	2:03
4	Arizona	Rosen 1 yd run	9	68	3:34
4	Arizona	Walker 29 yd pass from Rosen	5	45	2:17
4	Arizona	Andrews 26 yd run	7	96	3:40
2	Ariz State	Molson 38 yd field goal	8	34	3:13
3	Ariz. State	Molson 19 yd field goal	7	73	2:27
3	Ariz. State	Lasley 52 yd pass from Rosen	5	67	1:26
4	Ariz. State	lese 18 yd pass from Rosen	6	75	1:18
3	Wash. State	Andrews 22 yd pass from Fafaul	3	25	1:13
4	Wash. State	Lasley 5 yd pass from Fafaul	15	75	4:58
4	Wash. State	Andrews 4 yd pass from Fafaul	6	63	1:46
1	Utah	Olorunfunmi 11 yd pass from Fafaul	10	71	1:45
1	Utah	lese 13 yd pass from Fafaul	7	76	1:31
1	Utah	Olorunfunmi 7 yd run	3	14	0:41
3	Utah	lese 50-yd pass from Fafaul	6	75	1:30
3	Utah	Lasley 75-yd pass from Fafail	2	75	0:17
4	Utah	Strauch 39 yd field goal	8	43	1:59
4	Utah	Roberts 13 yd pass from Fafaul	3	35	0:27

2016 UCLA Touchdowns: Longest Drive Breakdown
No. of plays: 15 at Wash. State (75 yds TD)
No. of yds: 96 v. Arizona / 7 plays
Time of possession: 543 v. UNIV
Long scoring run: 26 yd run by Darren Andrews v. Arizona
Long scoring pass: 75 yd run by Darren Andrews v. Arizona
Long scoring pass: 75 yd pass from Mike Fafaul to Jordan Lasley vs. Utah
2016 TD Drive Breakdown
10-19 yds: 1
20-29 yds: 3
30-39 yds: 1
40-49 yds: 2
50-59 yds: 0
60-69 yds: 7
70-79 yds: 11
80-88 yds: 2
90-99 yds: 1

90-99 yds: 1 1st Qtr: 7 2nd Qtr: 4 3rd Qtr: 6 4th Qtr: 11 OT: 0

Most Pts in a Quarter: 21 in 1st Qtr vs. Utah; 4th Qtr v. Arizona and in 2nd Qtr v. UNLV Most Pts in 1st Half: 28 v. UNLV Most Pts in 2nd Half: 31 v. Arizona

Opponent Scoring Drives

Opp		ig Dilves			
Qtr.	Opp.	Scoring Play	Plays	Yds	TOP
2	Texas A&M	Ford 7-run	11	70	4:07
2	Texas A&M	LaCamera 23 fg	7	69	2:30
3	Texas A&M	Knight 1 -run	11	87	4:10
3	Texas A&M	Reynolds 40 pass from Knight	5	74	2:23
OT	Texas A&M	Knight 1-run	8	25	
1	UNLV	Thomas 12 yd run	12	70	5:59
2	UNLV	Stevenson 14 yd pass from Stanton	10	76	3:07
3	UNIV	Stanton 11 vd run	11	60	4.52

_		and a			
3	BYU	Williams 1 yd run	10	75	4:21
4	BYU	Kurtz 23 yd pass from Hill	9	91	1:39
1	Stanford	Ukropina 37 field goal	10	50	5:51
3	Stanford	Ukropina 37 field goal	7	50	2:56
4	Stanford	Ukropina 44 field goal	9	31	4:33
4	Stanford	Arcega-Whiteside 8 yd pass from Burns	10	70	1:41
1	Arizona	Grant 12 pass from Dawkins	5	79	1:36
3	Arizona	Pollack 20 field goal	15	87	6:10
4	Arizona	Brown 31 yd pass from Tate	9	80	3:07
4	Arizona	Denson 13 yd pass from Tate	9	76	2:47
1	Ariz, State	Gonzalez 35 yd field goal	4	6	1:22
3	Ariz, State	Gonzalez 23 yd field goal	4	-1	1:41
3	Ariz, State	Richard 5 yd run	7	57	1:55
3	Ariz, State	Harry 14 yd pass from B. White	7	75	3:08
4	Ariz, State	Gonzalez 46 yd field goal	4	4	1:23
1	Wash, State	Powell 36 yd field goal	8	23	2:13
2	Wash, State	Wicks 1yd run	18	91	7:08
3	Wash. State	Wicks 1 yd run	7	61	2:54
3	Wash. State	Morrow 3 yd run	9	57	3:54
4	Wash. State	Powell 36 yd field goal	15	57	6:28
1	Utah	Williams, J. 3-yd run	4	59	1:47
2	Utah	Phillips 45 yd field goal	6	22	2:35
2	Utah	Williams, J. 43 run	3	52	1:21
2	Utah	Phillips 45-yd field goal	4	1	0:52
3	Utah	Williams, T. 2 yd run	9	78	4:05
3	Utah	Phillips 46-yd field goal	6	20	2:35
3	Utah	Williams, J. 64 yd run	1	64	0:11
4	Utah	Williams, J. 55-yd run	1	55	0:11
7	Otan	willians, J. JJ-yu rull		23	0.11

4 Utah Williams, J. 55-yd run

2016 Oppt. Longest Drive Breakdown
No. of plays: 18 plays / 91yards WSU (TD)
No. of yds: 91 – art WSU (18 plays TD); at BYU (9 plays TD)
time of possession: 7.08 at Wash. State (TD)
Long scoring run: 12 yds. VUIV
Long scoring pnass: 40 yds at TAM
2016 TD Drive Breakdown
0-9 yds: 0
10-19 yds: 0
20-29 yds: 1
30-39 yds: 0
40-49 yds: 0
50-59 yds: 5
60-69 yds: 3
70-79 yds: 11
80-89 yds: 2
90-89 yds: 2
1st Qtr. 3
2nd Qtr. 4
3rd Qtr. 10
4th Qtr. 5
OT: 1
Most Pts in Jack Half: 75 vs. Utah
Most Pts in a Quarter: 18 Utah, 3rd Qtr
Most Pts in a Latle, 14 half pts. 14 half. 27 vs. Utah
Most Pts in a Latle Alfa To ys. Utah

Most Pts in 1st Half: 27 vs. Utah Most Pts in 2nd Half: 25 vs. Utah

STARTING ASSIGNMENTS

DEFENSE	'12	'13	'14	'15	'16	Tot.	Streak
DL Eddie Vanderdoes		7	12	1	7	28	8
DL Takkarist McKinley		JC	1	12	7	20	6
DL Eli Ankou	RS	0	0	11	4	15	0
DL Jacob Tuioti-Mariner			0	1	6	7	4
DL Matt Dickerson			0	1	7	8	5
DL Deon Hollins		0	12	12	0	24	0
LB Jayon Brown		0	0	9	8	17	15
LB Isaako Savaiinaea		1	0	3	0	4	0
LB Kenny Young			6	12	8	26	14
LB Josh Woods				0	3	3	1
LB Cameron Judge		0	0	1	2	3	0
DB Fabian Moreau	0	12	13	3	8	36	8
DB Randall Goforth	5	13	2	13	7	40	5
DB Tahaan Goodman		0	9	3	2	14	0
DB Jaleel Wadood			8	12	7	27	6
DB Marcus Rios	0	RS	1	11	1	13	0
DB John Johnson		RS	0	5	1	6	1
DB Nate Meadors				2	5	7	0
DB Adarius Pickett			RS	0	4	4	0

SPECIAL TEAMS	'12	'13	'14	'15	'16	Tot.	Streak
PK JJ Molson					6	6	6
PK Andrew Strauch				RS	2	2	2
P Austin Kent					7	7	7
P Stefan Flintoft			RS	0	1	1	1
LS Johnny Den Bleyker					8	8	8

OFFENSE	'12	'13	'14	'15	'16	Tot.	Streak
REC Eldridge Massington		RS	9	0	6	15	2
REC Kenneth Walker III	1	RS	1	7	7	16	0
REC Darren Andrews		0	RS	7	3	10	3
REC Mossi Johnson			2	1	0	3	0
REC Stephen Johnson				1	0	1	0
REC Theo Howard					1	1	0
REC Ishmael Adams	0	13	12	8	2	35 (33	as db)1
OL Scott Quessenberry		6	13	RS	8	27	8
OL Kenny Lacy		RS	2	10	7	19	1
OL Conor McDermott	0	RS	8	12	8	28	14
OL Kolton Miller			RS	5	5	10	0
OL Poasi Moala			RS	0	1	1	0
OL Najee Toran			1	0	7	8	7
OL Andre James				RS	3	3	3
OL Josh Wariboko-Alali				RS	1	1	0
OL Cristian Garcia		0	0	1	0	1	0
QB Josh Rosen				13	6	19	0
QB Mike Fafaul	RS	0	0	0	2	2	2
TE Nate lese	RS	0	9	4	8	21	9
TE Austin Roberts			RS	0	3	3	0
TE Giovanni Gentosi			RS	0	1	1	0
RB Soso Jamabo				0	3	3	0
RB Nate Starks			0	1	4	5	0
RB Bolu Olorunfunmi				0	1	1	1
FB Cameron Griffin			RS	0	1	1	0

CC DEFENSE

LINEBACKER — Junior KENNY YOUNG (#42-sociology major) appeared in 13 games with 12 starts in 2015. He ranked fifth on the team with 69 tackles and his 5.0 tackles for loss tied for fourth-best on the team. He returned his first career interception 23 yards for a touchdown at UNLV. Young had at least five tackles in nine games, with a season-high 13 tackles at Stanford. In 2014, he saw action in all 13 games and made six starts. He had six games with at least four tackles. He is the last player to wear No. 42 at UCLA as the number will be retired in all sports in a tribute to the great Bruin alum Jackie Robinson.

TACKLE STATISTICS - K. Young

Year	TT	T-AT	Sacks	TFL	INT (Td)
2014	35	21-14	0.0-0	0.0-0	0
2015	69	40-29	0.5-3	5.0-14	1(1)
2016	59	36-23	4.0-21	5.5-24	1
Totals	163	97-66	4.5-24	10.5-34	2(1)

Career Highs

Tackles - 13 at Stanford, 2015;Tackles for Loss - 2.0 vs. Washington State, 2015; Sacks - 1.0, last at ASU, 2016; Interceptions - 1 vs. Stanford, 2016; at UNLV, 2015

Senior linebacker JAYON BROWN (#12-Political Science major) saw action in 12 games with nine starts in 2015. He entered the starting lineup after the practice injury to Myles Jack prior to game four. Brown went on the lead the team in tackles with 93 and ranked sixth in the Pac-12 in total tackles average (7.8 per game). He registered a conference high 18 tackles in the win over Colorado. Brown also recorded double digit tackles against USC (13), Utah (10) and Oregon State (10). He was credited with six pass breakups to tie for second on the team. In 2014, he saw action in 12 games, primarily on special teams. He appeared in all 13 games in 2013 as a reserve linebacker and special teams player. He was named P12 Special Teams Player of the Week after tackle, fumble recovery and forced fumble vs. Colorado.

Career Tackle Totals - J. Brown

	TT	T-AT	Sacks	TFL	INT (Td)
2013	6	6-0	0.0-0	0.0-0	0
2014	2	1-1	0.0-0	0.0-0	0
2015	93	57-36	0.5-0	2.0-5	0
2016	92	45-27	2.5-10	4.5-11	2
Totals	173	109-64	3.0-10	6 5-16	2

Tackles: 18 vs. Colorado, 2015 ----Tackles for loss: 1.5, vs. Utah, 2016: at WSU, 2016 ---- Sacks: 1.0 at WSU, 2016 and at BYU, 2016; Int.: 1 vs. Utah, 2016; at Wash. State, 2016

DEFENSIVE LINE —

Senior DEON HOLLINS (#58-Sociology major) moved to defensive end in spring 2016. He made 12 starts at linebacker in 2015 and was named to the secondteam all-conference squad by the coaches. He ranked fourth on the team with 2.5 sacks and sixth in tackles for loss (4.5). In 2014, Hollins appeared in all 13 games, with 12 starts. His 9.0 sacks led the team and ranked 28th in the NCAA, seventh in the Pac-12. Recorded a best of 3.0 sacks in the bowl win over Kansas State. Hollins made multiple tackles in 10 games.

He saw action in 11 games on special teams and as a reserve linebacker in 2013.

Career Totals - D. Hollins

	TT	T-AT	Sacks	TFL	INT (Td)
2013	7	2-5	0.0-0	1.0-1	0
2014	31	24-7	9.0-39	10.0-43	0
2015	18	9-9	2.5-15	4.5-38	0
2016	3	3-1	1.0-1	1.5-2	0
Totals	59	37-22	12.5-65	17.0-84	0

Tackles: 4, Īast vs. Kansas St., 2014; Sacks: 3.0 vs. Kansas St., 2014; Tackles for Loss: 3.0 vs. Kansas St., 2014

Redshirt junior EDDIE VANDERDOES (#47-History major) made eight tackles in the 2015 opener against Virginia, including a couple for loss, before being sidelined by injury

- In 2014, he appeared in all 13 games and made 12 starts. He was an honorable mention all-conference selection and ranked eighth on the team with 50 tackles. Vanderdoes tied for fourth on the team with 5.5 tackles for loss. He had a best of nine tackles vs. Utah, including a tackle for loss. He also made seven tackles, including a sack, vs. USC. Overall, Vanderdoes made at least four tackles in six games. On offense, he totaled four rushing attempts for five yards and scored a one-yard rushing touchdown vs. Utah.
- In 2013, he played in all 13 games, making seven starts. Vanderdoes was named first-team Freshman All-America by Sporting News and Football Writers Association (FWAA). His total of 11 tackles at Stanford were the most by a Bruin defensive lineman since 1992 (Bruce Walker - 12) and he had multiple tackles in nine games. Vanderdoes also played on offense, scoring a touchdown on a one-yard run and catching a pass for 18 yards.

Career Totals - E. Vanderdoes

	TT	T-AT	Sacks	TFL	INT (Td)
2013	39	21-18	0.5-2	4.5-15	0
2014	50	27-23	2.0-19	5.5-29	0
2015	8	6-2	0.0-0	2.0-2	0
2016	19	8-11	0.5-1	0.5-1	0
Totals	116	62-54	3.0-22	12.5-47	0

Career Highs

Tackles - 11 at Stanford, 2013; Tackles for Loss - 2.0, last vs. UVa, 2015; Sacks - 1.0, last vs. USC, 2014

Senior TAKKARIST McKINLEY (#98-African-American Studies major) saw action in all 13 games and made 12 starts in 2015. He tied for 10th on the team in tackles (35), and was third on the squad in both tackles for loss (7.5) and sacks (4.0). He was also credited with four pass breakups. In 2014, he joined the team in practice prior to the fourth game of the season (at ASU). He saw action in that contest and in the next nine games. He was credited with a sack in back-to back games vs. Washington and USC.

Career Totals - T. McKinley **Sacks** 2.5-26 4.5-38 7.0-34 T-AT TFL INT (Td) 2014 3.5-32 3-3 2015 2016 35 33 28-7 28-5 7.5-47 14.0-46 0 59-15 14.0-98 25.0-125 Totals 0

Career Highs

Cackless 6, vs. Utah, 2016, at WSU, 2016 and at Utah, 2015 ----Sacks: 3.0 vs. Utah, 2016 ---- Tackles for Loss: 5.0 vs. Utah, 2016

Sr.

14.0

UCLA SINGLE SEASON T	ACKLES F	OR LOSS	
Name	Year	No.	Class
 Robert Thomas 	2001	26.0	Sr.
2. Brian Price	2009	23.5	Jr.
5. Donnie Edwards	1994	21.0	Jr.
11. Jamir Miller	1993	18.0	Jr.
11. Irv Eatman	1980	18.0	So.
13. Bruce Davis	2006	17.5	Jr.
14. Bruce Davis	2007	15.5	Sr.
15. Spencer Havner	2005	15.0	Sr.
15. Dave Ball	2002	15.0	Jr.
15. Kenyon Coleman	2001	15.0	Sr.

1997

15. George Kase 1995 Other: **Takkarist McKinley 2016 UCLA SINGLE SEASON SACKS**

15. Brendon Ayanbadejo

Name	Year	No.	Class
1. Dave Ball	2003	16.5	Sr.
12. Anthony Barr	2013	10.0	Sr.
13. Deon Hollins	2014	9.0	So.
Brendon Ayanbadejo	1998	9.0	Sr.
Mark Walen	1985	9.0	Sr.
Terry Tumey	1985	9.0	So.
Neal Dellocono	1984	9.0	Sr.
Manu Tuiasosopo	1976	9.0	So.
Other: Takkarist McKinley	2016	7.0	Sr.

Redshirt senior **ELI ANKOU (#96-Sociology major)** saw action in all 13 games and made 11 starts in 2015. He entered the starting lineup after the injury to Vanderdoes and finished ninth on the team with 47 tackles; tied for fourth with 5.0 tackles for loss. In 2014, he appeared in all 13 games as a reserve lineman and on special teams. He saw action in a handful of games in 2013 as a reserve lineman.

Career Totals - E. Ankou

	TT	T-AT	Sacks	TFL	INT (Td)
2013	1	1-0	0.0-0	0.0-0	0
2014	5	4-1	0.0-0	1.0-1	0
2015	47	24-23	1.5-8	5.0-13	0
2016	22	11-11	0.0-0	0.0-0	0
Totals	75	40-35	1.5-8	6.0-14	0

Fackles: 8 vs. UNLV, 2016 -----Sacks: 1.0 at Oregon State, 2015 ---- Tackles for Loss: 2.0 at UNLV, 2015

Junior JACOB TUIOTI-MARINER (91-Political Science major) saw action in all 13 games in 2015 and made one start (at Arizona). He was credited with 34 tackles. He made at least three stops in seven contests. In 2014, he appeared in 10 games as a reserve along the defensive front.

Career Totals - J. Tuioti-Mariner

	TT	T-AT	Sacks	TFL	INT (Td)
2014	5	4-1	0.0-0	0.0-0	0
2015	34	18-16	2.0-16	3.5-19	0
2016	28	15-13	2.0-13	2.0-13	0
Totals	67	37-30	4.0-29	5.5-32	0

Tackles: 5, last vs. Arizona, 2016 -----Sacks: 1.0, at WSU, 2016; vs. Stanford, 2016; vs. Wash. St., 2015, vs. BYU, -- Tackles for Loss: 1.0 at WSU, 2016; vs. Stanford, 2016; vs. Wash. St., 2015, vs. BYU, 2015, at UNLV,

Junior MATT DICKERSON (#99-Pre-Sociology major) appeared in all 13 games in 2015 and made his first start vs. Washington State. He was credited with at least three tackles in eight games. Dickerson closed the season with 16 stops in the last three games. He was selected to the second-team Academic all-conference squad. In 2014, he saw action in 12 games as a reserve along the defensive line and on special teams.

Career Totals - M. Dickerson

	- 11	I-AI	Sacks	IFL	INI (Id)
2014	1	0-1	0.5-3	0.5-3	0
2015	38	22-16	1.0-2	4.0-7	0
2016	24	10-14	0.0-0	1.0-1	0
Totals	63	32-31	1.5-5	5.5-11	0

Career Highs
Tackles: 7 at WSU, 2016 and at Utah, 2015; Tackles for Loss: 1.0, vs. Utah, 2016, at Utah, 2015

SECONDARY -

Redshirt senior FABIAN MOREAU (#10-Political Science major) started the first three games of the 2015 season before being sidelined by an injury. In 2014, he was a starter in all 13 games and was named a second-team all-conference selection by the coaches. He ranked seventh on the team with 53 tackles and tied for the team lead with eight passes defensed. He started 12 games in 2013 and was an honorable mention all-conference choice after recording 51 tackles. In 2012, he saw action in 11 games as a reserve in the secondary and on special teams.

Career Totals - F. Moreau								
	TT	T-AT	Sacks	TFL	INT (Td)			
2012	5	3-2	0.0-0	0.0-0	0			
2013	51	26-25	0.0-0	0.5-1	0			
2014	53	40-13	0.0-0	3.0-19	1			
2015	8	5-3	0.0-0	0.0-0	0			
2016	21	15-6	0	0	1			
Totals	138	89-49	0.0-0	3.0-19	2			

Career Highs

Tackles: 9 v. Kansas St., 2014-----Sacks: none ---- Tackles for Loss: 1.0, last at WSU, 2016----Int.: 1, at ASU, 2016; at Washington, 2014

Redshirt senior RANDALL GOFORTH (#3-Sociology major) started all 13 games in 2015 and was named second-team all-conference by the coaches. He rated fourth on the team with 70 tackles and tied for the team lead with two interceptions. In 2014, he appeared in the first two games as a starter before being sidelined by injury. He recorded five tackles and returned a fumble 75 yards for a touchdown at Virginia.

Goforth's 19 tackles at Stanford in 2013 were the most by a Bruin player since 2007 (Dennis Keyes, 19 v. USC). He ranked fourth on the squad with 78 stops that season. He tied for sixth in the Pac-12 in fumbles forced (0.23) and received honorable mention all-conference honors. His three interceptions ranked second on the team. He made five starts during 2012 and led the team with nine stops in a starting role against Nebraska.

Career Totals - R. Goforth								
	TT	T-AT	Sacks	TFL	INT (Td)			
2012	40	27-13	0.0-0	1.0-1	1			
2013	78	45-33	0.0-0	0.5-1	3			
2014	7	6-1	0.0-0	0.0-0	0			
2015	70	40-30	0.0-0	0.0-0	2			
2016	31	21-10	0.0-0	3.0-9	2			
Totals	226	139-87	0.0-0	4.5-11	8			

Career Highs

Tackles: 19 at Stanford, 2013; Tackles for Loss: 1.0, last at WSU, 2016----Int.: 2 vs. UNLV, 2016; 1 at Oregon St., 2015; at Stanford, 2015; v. Wash. 2013; v. Cal, 2013; at Utah, 2013; v. Houston, 2012

Punt Return Statistics -R. Goforth							
Years	No	Yds	Avg	TD	Lg		
2012	3	48	16.0	0	36		
2013	3	20	6.7	0	11		
2014	1	6	6.0	0	6		
2015	2	28	14.0	0	21		
2016	2	9	4.5	0	9		
Totals	11	111	10.1	0	36		

Redshirt senior MARCUS RIOS (#9-History major) saw action in all 13 games and made 11 starts in 2015. He was an honorable mention all-conference selection by the coaches after finishing eighth on the squad with 49 tackles and totaling a team-best 7 pass defenses. He returned to the field in 2014 after illness and saw action in 12 games, making one start vs. Utah. In 2013, Rios sat out the season to recover from illness (Aspergillosis, a rare fungal disease). He saw action in nine games in 2012.

Career Totals - M. Rios							
	TT	T-AT	Sacks	TFL	INT (Td)		
2012	3	2-1	0.0-0	0.0-0	0		
2014	14	12-2	1.0-6	1.0-6	2		
2015	49	30-19	0.0-0	0.5-1	0		
2016	8	7-1	0.0-0	0.0-0	0		
Totals	74	51-23	1.0-6	1.5-7	2		

Tackles: 8 v. BYU, 2015-----Sacks: 1 vs. Kansas St., 2014 ---- Tackles for Loss: 1.0 v. Kansas St., 2014----Int.: 1 at Colorado 2014 at Cal 2014

 $Junior \textbf{\textit{JALEELWADOOD}(\#2-African-American Studies major)} \ made \ 12 \ starts \ in \ 2015 \ and \ ranked$ third on the team with 72 tackles. He was named a second-team all-conference selection after tying for the team lead with two interceptions and recording four pass breakups. Wadood was named Defensive MVP of the Foster Farms Bowl after amassing 10 tackles, a fumble recovery and a tackle for loss. He totaled a season-high 11 tackles vs. USC. He saw action in all 13 games in 2014 as a reserve in the secondary and on special teams. Wadood was named honorable mention all-conference.

Career Totals - J. Wadood								
	TT	T-AT	Sacks	TFL	INT (Td)			
2014	59	44-15	1.0-7	1.0-7	0			
2015	72	49-23	0.0-0	4.0-9	2			
2016	44	28-16	0.0-0	2.0-7	0			
Totals	175	121-54	1.0-7	7.0-23	2			
Caroor H	iahe							

Tackles: 15 vs. Utah, 2016-----Sacks: 1.0 vs. Utah, 2014 ---- Tackles for Loss: 1.0, last vs. Utah, 2016 ---Int.: 1 vs. WSU, 2015, at Oregon State, 2015

OFFENSE

OFFENSIVE LINE -

Redshirt senior CONOR McDERMOTT (#68-Political Science major) made 12 starts last season at left tackle and was named to the second-team all-conference team. The team surrendered just 14 sacks, second-fewest in school history. The O-Line has helped produce a 1,000-yard rusher in each of the last two seasons. McDermott made his first start as a blocking tight end against Oregon in 2014. He then went on to start the last seven games of that season at left tackle. Played on special teams and as a reserve along the offensive line in 2013. McDermott redshirted in 2012.

Redshirt junior SCOTT QUESSENBERRY (#52-Political Science major) sat out last season due to injury. He owns 27 career starts at the center (9) and guard (18) positions. In 2014, he started all 13 games and was named honorable mention all-conference while blocking for the Pac-12's leading rusher, Paul Perkins. He made his first start at Oregon in 2013, when he joined a group of three other freshmen to make it the first trio of true freshmen

to ever start a game together on the Bruin offensive line.

Redshirt junior KENNY LACY (#76-Political Science major) started 10 games at guard in the 2015 season. He saw his first game action in the 2014 season at Arizona State. He went on to make two more starts that season at guard in home games against Utah and Oregon. Redshirt Sophomore KOLTON MILLER (#77 undeclared) started five games in 2015 at tackle and the first five in 2016 before injury sent him to the sidelines. Redshirt freshman ANDRE JAMES (#75 undeclared) made his first career start this season, in place of Miller, at Arizona State. Redshirt freshman JOSH WARIBOKO-ALALI (#56 undeclared) started for the first time at Washington State, in place of Lacy.

RECEIVERS —

Years 2013

2015

Receiving Statistics - D. Andrews

43

Terrence Austin

Brian Poli-Dixon

18. Brandon Breazell

19. Willie Anderson

Other: Darren Andrews

19 Mike Sherrard

Yds 52

443

Avg 13.0

10.3

2008

2000

2007

1987

1983

Redshirt junior DARREN ANDREWS (#7-Political Science major) appeared in 12 games with seven starts in the 2015 season. He ranked third on the squad with 43 receptions and 443 receiving yards. He hooked up with Josh Rosen on a 70-yard scoring play at Stanford for his first career touchdown and finished with four catches for 100 yards that game.

He did not see action in 2014 due to injury after appearing in eight games on special teams and as reserve receiver in 2013.

Jr. Jr. Sr. Sr.

So

70

750 810 903

709

2016	37	485	13.1	3	35				
Totals	84	980	11.7	4	70				
Highs									
Reception	ns: 9 vs. /	Arizona, I	2016F	Rec. Yds.:	: 116 at Wa	sh. State, 201	6 Rec. TDs:	2 at Wash. State, 2	2016
SINGLE S	EASON	RECEPT	IONS						
Name			Year	No	Yds	Avg	TD	Class	
1. J.J. Stoł	kes		1993	82	1.181	14.4	17	Jr.	
10. Shaq l			2012	60	877	14.6	3	Jr.	

53 460

53

51 48

48

TD

Redshirt senior KENNETH WALKER III (#10-African-American Studies major) saw action in all 13 games in 2015 and made seven starts. He caught nine passes on the year for a team-high 25.7 yard average. He made a season-high three catches against Nebraska in the bowl game and had a season-long 63-yard pass reception at Oregon State. Walker appeared in nine games in 2014 and made one start (Arizona State). He sat out the 2013 season due to injury. In 2012, he appeared in 12 games with one start (Utah).

14.2

15.9 18.8

148

Career Receiving Statistics - K. Walker								
Years	No	Yds	Avg	TD	Lg			
2012	10	188	18.8	0	38			
2014	3	127	42.3	2	62			
2015	9	231	25.7	1	63			
2016	21	358	17.0	3	62			
Totals	43	904	21.0	6	63			
Career H	iahs							

Receptions: 6 at Texas A&M, 2016 -- Rec. Yds.: 115 at Texas A&M, 2016 -- Rec. TDs: 2 vs. Arizona, 2016

Redshirt junior ELDRIDGE MASSINGTON (#82-Gender Studies major) appeared in 12 games as a reserve receiver. He tied for sixth on the squad in receptions with 11. He saw action in all 13 games, with nine starts in 2014. He started his first college game at Virginia and made two catches for 63 yards, including a 48-yarder on the first series of the contest. Massington made his first scoring catch at Arizona State on an 80-yard catch-and-run. He also made scoring grabs versus Utah (40 yds) and USC (13).

Career Receiving Statistics -E. Massington								
Years	No	Yds	Avg	TD	Lg			
2014	25	367	14.7	3	80			
2015	11	119	10.8	0	19			
2016	20	285	14.2	0	37			
Totals	56	771	13.8	3	80			

Receptions: 5 v. Ore., 2014 -Rec. Yds.: 80 at Ariz St. 2014 -Rec. TDs: 1. last vs. USC, 2014; Long: 80 at Ariz St. 2014

Redshirt senior ISHMAEL ADAMS (#1-Sociology major) shifted to the offensive side of the ball in 2016 spring practice. In 2015, he appeared in 10 games and made eight starts in the secondary. He returned his third career interception for a touchdown (96 yards at Colorado) which is one shy of the school record.

Adams started all 13 games in 2014 and was selected first-team all-conference. He returned both of his interceptions for touchdowns, tying the school single-season record (20 at Virginia, 95 at Arizona State). He also had a 100-yard kickoff return for a score in the game at ASU. Adams returned 21 punts for a 9.2 yard average (26th in NCAA).

Adams led the Bruins in interceptions in 2013 with four. It was his initial season as a starter in the secondary after seeing action in just two games in 2012 due to injury. He returned kicks for the first time in his career in 2013 against Arizona State and was named the Pac-12 Special Teams Player of the Week after racking up 234 return yards in that contest. His efforts in the return game led to three UCLA scores, including a 58-yard return on the Sun Devil's first kickoff of the game and a 49-yard punt return.

Career R	eceiving	Statisti	cs -I. Ada	ms			
Years	No	Yds	Avg	TD	Lg		
2016	18	162	9.0	0	27		
Career H Reception		Jtah, 201	6Rec.	Yds.: 41	s. UNLV,	2016 R	ec. TDs: none

Career Tackle Totals - I. Adams TFL INT (Td) Sacks T-AT

2012	1	1-0	0.0-0	0.0-0	0
2013	61	32-29	0.5-2	1.5-7	4
2014	41	30-11	0.0-0	1.0-1	2(2)
2015	35	20-15	0.0-0	2.0-17	2(1)
Totals	138	83-55	0.5-2	4 5-25	8(3)

Kickoff Return Statistics -I. Adams	5
-------------------------------------	---

Years	NO	Yas	Avg	טו	Lg
2012	0	0	0.0	0	Õ
2013	10	350	35.0	0	69
2014	26	591	22.7	1	100
2015	7	140	20.0	0	39
2016	18	399	22.2	0	52
Totals	61	1,480	24.3	1	100

Punt Return Statistics -I. Adams

Years	No	o Yds Avg TL		TD	Lg	
2012	0	0	0.0	0	0	
2013	2	49	24.5	0	49	
2014	21	193	9.2	0	45	
2015	4	21	5.2	0	12	
2016	14	45	3.2	0	16	
Totals	41	308	7.5	0	49	

Career Highs

Tackles: 10 at Stanford, 2013—Sacks: 0.5 vs. Cal, 2013—Tackles for Loss: 1.0, last vs. Nebraska, 2015—Int.: 1, last vs. Colorado, 2015

Redshirt senior NATE IESE (#11-History major) who recently was named to the Mackey Award watch list, moved to tight end in the spring of 2016. He appeared in 13 games with four starts at fullback in the 2015 season. He caught 11 passes to tie for sixth on the team. lese had a best of three catches last season vs. UNLV. In 2014, he made nine starts at fullback and totaled 12 receptions, two for scores (at Texas, at Arizona State). lese saw action in all 13 games on special teams and at fullback in 2013, catching a scoring pass vs. Nebraska.

Receiving Statistics - N. lese

Years	No	Yds	Avg	TD	Lg
2013	1	3	3.0	1	3
2014	12	70	5.8	2	17
2015	11	96	8.7	0	37
2016	23	371	16.1	4	50
Totals	47	540	11.5	7	50

Career Highs

Receptions: 8 vs. Utah, 2016 ---- Rec. Yds.: 146 vs. Utah, 2016---- Rec. TDs: 2 vs. Utah, 2016

RUNNING BACKS —

Sophomore SOSO JAMABO (#1-Undeclared major) saw action in all 13 games as a reserve running back in 2015. He was second on the team with 404 yards rushing and scored four touchdowns. Jamabo caught five passes on the season for 58 yards.

Career Highs Rushing Yards: 96 at Arizona, 2015; Rush Attempts: 23 vs. Texas A&M, 2016

RUSHING STATISTICS - S. Jamabo

Year	TCB	Yds	YL	Net	Avg	TD	Lg
2015	66	416	12	404	6.1	4	39
2016	53	232	26	206	3.9	3	31
Totals	119	648	38	610	5.1	7	39

Career Receiving Statistics - S. Jamabo

2015 5 58 11.6 0	36
2016 13 190 14.6 0	66
Totals 18 248 13.8 0	66

Sophomore BOLU OLORUNFUNMI (#4-Undeclared major) saw action in seven games as a reserve running back in 2015. He was third on the team with 190 yards rushing and caught two passes for 30 yards on the season.

Career Highs

Rushing Yards: 66 at Stanford, 2015; Rush Attempts: 11 vs. Stanford, 2016

RUSHING STATISTICS - B. Olorunfunmi

TCB	Yds	YL	Net	Avg	TD) Lg
35	198	8	190	5.4	0	37
55	199	10	189	3.4	3	32
90	397	18	379	4.2	3	37
	35 55	35 198 55 199	35 198 8 55 199 10	35 198 8 190 55 199 10 189	35 198 8 190 5.4 55 199 10 189 3.4	35 198 8 190 5.4 0 55 199 10 189 3.4 3

Junior NATE STARKS(#23-History major) appeared in 11 games with one start (Nebraska) in 2015. He was third on the team with 320 rushing yards (6.4 yard average) and also caught seven passes for 49 yards and a touchdown. As a true freshman in 2014, he saw action in 12 games and ran for 139 yards.

Career Highs
Rushing Yards: 81 vs. BYU, 2015; Rush Attempts: 17 v. Arizona, 2016; Receptions: 3 at BYU, 2016; Receiving Yards: 29 vs. Nebraska, 2015

RUSHING STATISTICS - N. Starks

Year	TCB	Yds	YL	Net	Avg	TD	Lg
2014	32	144	5	139	4.3	2	21
2015	50	334	14	320	6.4	5	31
2016	66	212	31	181	2.7	1	29
Totals	148	690	50	640	4.3	8	31

areer Receiving Statistics -N. Starks

rears	NO	tas Avg ID		tas Avg ID		ras Avg		Lg	
2014	7	53	7.6	0	25				
2015	7	49	7.0	1	26				
2016	3	16	5.3	0	15				
Totals	17	118	6.9	1	26				

OUARTERBACK -

Sophomore JOSH ROSEN (#3-Economics major) enrolled at UCLA in January of 2015 and participated in spring practice before starting all 13 games last season. Other accolades include:

***Named to the 2016 O'Brien, Camp, Lombardi and Maxwell Award Watch Lists
***Set school mark with 245 consecutive passing attempts without an interception in 2015

***Set career-high with 34 completions in 2015 game vs. Cal

***Tied school mark with six 300-yard passing games in 2015

***The Sporting News 2015 Freshman of the Year

***Pac-12 2015 Conference Offensive Freshman of the Year (coaches)

***Pac-12 2015 Newcomer of the Year (AP)

***2015 National FB Foundation HS Scholar-Athlete award winner

CAREER HIGHS

Pass Completions: 34 vs. Cal, 2015 Passing Attempts: 57 vs. Washington St., 2015

Passing Yards: 400 at Arizona State, 2016

Rush Attempts: 8 at Texas A&M, 2016 Rush Yds.: 70 vs. Wash. State, 2015

Passing Tds: 3, last vs. Arizona, 2016 Rush Tds.: 1, last vs. Arizona, 2016

Long Rush: 37 yards vs. Wash. State, 2015

JOSH ROSEN CAREER PASSING STATS

TEAK	AII	COMP	IIVI	PCI	103		עו	
2016	231	137	5	.593	1,915		10	
2015	487	292	11	.600	3,668		23	
TOTALS	718	429	16	.597	5,583		33	
JOSH ROSEN 2016 C	SAME-B	Y-GAME S	TATS					
Oppt.	Att	Comp	Int	Pct.	Yds	Td	Lg	
at Tex. A&M	46	26	3	.533	343	1	62	
UNLV	38	23	0	.605	267	1	29	
at BYU	40	26	1	.650	307	2	35	
Stanford	27	18	0	.667	248	1	29	
Arizona	37	20	0	.541	350	3	62	
at Arizona State	43	24	1	.558	400	2	66	
at Washington State	dnp							

LG 70 70

JOSH ROSEN 2015 GAME-BY-GAME STATS

Oppt.	Att	Comp	Int	Pct.	Yds	Td	Lg	
UVa	35	28	0	.800	350	3	41	
@UNLV	42	22	1	.523	223	1	29	
BYU	23	11	3	.478	106	1	19	
@Arizona	28	19	0	.679	284	2	59	
Arizona State	40	22	1	.555	280	2	50	
@Stanford	42	22	2	.524	325	3	70	
California	47	34	0	.723	399	3	33	
Colorado	33	19	0	.576	262	1	51	
@Oregon State	33	22	0	.667	333	2	63	
Washington State	57	33	0	.578	340	0	45	
@Utah	30	15	0	.500	220	1	37	
@USC	37	19	2	.514	227	1	28	
Nebraska	40	26	2	.650	319	3	60	
Totals	487	292	11	.600	3,668	23	70	

Note--Rosen became the first Bruin true freshman quarterback to start a season-opener for UCLA in the win over Virginia (dating back to when the 1972 freshman eligibility rule took effect).

MIKE FAFAUL CAREER PASSING STATS

Name	Att	Comp	Int	.Pct	Yds	Td	Lg
Mike Fafaul (7g at QB)	128	74	8	.578	842	8	75

2016 SEASON STATS

ZU IU SEASUN SIAIS						
Oppt.	Att	Comp	Int	Yds	Td	Lg
@A&M	dnp					
UNLV	1	1	0	13	0	13
@BYU	dnp					
Stanford	dnp					
Arizona	dnp					
@Arizona State	11	3	2	44	0	25
@Washington State	40	24	2	258	3	30
Utah	70	40	4	464	5	75
Totals	122	68	8	779	8	75

Note--Fafaul made appearances against New Mexico State and Virginia Tech in 2013 season; at Oregon State in 2015; vs. Utah, at Wash. State, at ASU and vs. UNLV in 2016.

UCLA IN THE NFL

(on rosters 9/6/16)

ATLANTA FALCONS-Devin Fuller, WR (inj. reserve) BALTIMORE RAVENS - Sheldon Price, DB

CHICAGO BEARS - Logan Paulsen, TE CINCINNATI BENGALS-Alex Redmond, OL (prac. squad)

CLEVELAND BROWNS - Jordan Payton, WR DALLAS COWBOYS - Jake Brendel, C (prac. squad)

GREEN BAY PACKERS - Kenny Clark, DL, Brett Hundley, QB; Datone Jones, DL HOUSTON TEXANS - Ka'imi Fairbairn, PK (inj. reserve); Xavier Su'a-Filo, OL

INDIANAPOLIS COLTS - Akeem Ayers, LB

JACKSONVILLE JAGUARS - Shaq Evans, WR (prac. squad), Myles Jack, LB; Marcedes

LOS ANGELES RAMS - Cory Harkey, TE

MIAMI DOLPHINS - Thomas Duarte, TE (prac. squad)

 $\begin{tabular}{ll} MINNESOTA VIKINGS - Anthony Barr, LB; Eric Kendricks, LB; Jeff Locke, P; \\ \end{tabular}$

Kevin McDermott, LS

NEW ENGLAND PATRIOTS - Matthew Slater, WR

NEW YORK GIANTS - Owamagbe Odighizuwa, DL; Paul Perkins, RB

SEATTLE SEAHAWKS - Cassius Marsh, DL

TAMPA BAY BUCCANEERS - Alterraun Verner, DB; Caleb Benenoch, OL

TENNESSEE TITANS - Aaron Wallace, LB

UCLA HEAD COACH JIM MORA



On December 10, 2011, former Atlanta Falcons and Seattle Seahawks head coach Jim Mora was named UCLA's 17th head coach in school history.

The 2015 season saw Coach Mora equal Terry Donahue's school-best four-year win mark of 37 contests, extend the school's win streak in games away from the Rose Bowl to a school record total of 12 and participate in a fourth straight bowl game. Eight Bruins, including first-round selection Kenny Clark and second-round pick Myles Jack, were chosen in the 2016 NFL Draft, the most by the program since 1988. The total of eight players selected in the draft was the most of any Pac-12 school and the most UCLA has ever had picked in the seven round draft format.

In addition, the Bruins achieved numerous individual school marks in 2015, including kicker Ka'imi Fairbairn, the program's second Lou Groza Award winner, becoming the conference's all-time leading scorer; Jordan Payton emerging as the school's all-time leading receiver; running back Paul Perkins producing a second-straight 1,000-yard season; freshman quarterback Josh Rosen establishing multiple school milestones. The team set a school mark for the most 500-yard total offense games in a season (6) and recorded its first road shutout since 1987 while keeping as many as three opponents out of the end zone for the first time since the 1988 season.

In 2014, Coach Mora guided the Bruins to the ninth 10-win season in school history, matching the school record for wins in a season. It marked the third straight year in which Mora's Bruins had produced at least nine wins, a first in program history. His 29 total wins are the most-ever by a UCLA coach in his initial three seasons on the job.

Following the victory in the 2015 Alamo Bowl, UCLA had captured wins in 10 straight games away from the Rose Bowl to tie that school record, including a school-best 7-0 slate in 2014. That win was also the team's third over teams ranked among the Associated Press'Top 15 at the time of the contest, which was the most by the program since it defeated four such teams in 1952. The Bruins capped off the season ranked No. 10 in the final AP poll which was the highest for the program since 1998.

Linebacker Eric Kendricks, who became the school's all-time leading tackler during the season, went on to be UCLA's first recipient of the Butkus Award and the second-straight winner of the Lott IMPACT Trophy. Quarterback Brett Hundley set numerous school career records, including bests for most touchdown passes and total offense. Perkins led the Pac-12 in rushing and produced the second-highest rushing yardage total in school history.

In 2013, Mora led the Bruins to the eighth 10-win season in school history, tying the school mark for most wins in a season. UCLA remained in the AP rankings throughout the full 2013 season for the first time since 1998. Linebacker Anthony Barr was selected as a first-team All-America and as the school's first winner of the Lott IMPACT Trophy. A school record 18 true freshmen saw action during the season and seven true freshmen position players started in a game to match that school record. Five Bruins, the most by the program since 2002, were selected in the 2014 NFL Draft, headed by Barr's pick at No. 9 overall by the Vikings.

In his first year, Mora guided the Bruins to the 2012 South Division Championship of the Pac-12 Conference and matched the school-record for wins by a first-year coach, with nine. The Bruins, who played in the Holiday Bowl, set numerous offensive records during the course of the 2012 season, including establishing a new school rushing leader, in Johnathan Franklin, and several passing marks achieved by Hundley. On defense, Barr emerged as one of the most dynamic performers in the country in his first season as a linebacker and led the nation in sacks for a good portion of the year. Kendricks led the conference in tackles, ranking 11th in the country. Four players were selected in the 2013 draft, including defensive lineman Datone Jones in the first round by the Packers.

Mora came to UCLA after spending part of 2010 and most of 2011 as a television analyst and contributor for the NFL Network and the NFL on Fox. He brought 25 years of NFL coaching acumen with him to UCLA, including four years of NFL head coaching experience while at the helm of the Atlanta Falcons (2004-06) and the Seattle Seahawks (2009).

Mora took over for Mike Holmgren as head coach of the Seattle Seahawks in 2009. He had served as assistant head coach and defensive backs coach for Seattle in 2007 and 2008. The Se-

ahawks went 10-6 and finished first in the NFC West in the 2007 season and won the Wild Card game. In his initial season as the head coach of the Falcons in 2004, Mora guided the team to an 11-5 record, becoming just the eighth rookie head coach in NFL history to win 11 games and the 11th to bring home a Division title. Atlanta captured the NFC South title and earned an appearance in the NFC Championship game for only the second time in franchise history. Mora was selected as the NFC Coach of the Year.

The Falcon's defense improved from a league ranking of 32nd in 2003 to No. 14 overall the next season, fueled by a league-leading and franchise record 48 quarterback sacks. Atlanta topped the NFL in rushing in all three of coach Mora's seasons as head coach. In 2006, Michael Vick became the first quarterback in NFL history to rush for at least 1,000 yards.

Mora had joined the Falcons from the San Francisco 49ers where he spent seven seasons, from 1997-2003, including the last five as the defensive coordinator. In his first year, the 49ers finished No. 1 in the NFL in total defense, No. 2 in pass defense (with 25 interceptions), takeaways (41) and run defense, as well as No. 3 in the League in sacks (with 54). The 1998 squad tied for No. 1 in the NFC, and No. 4 in the NFL, with 21 interceptions. The 1997 team advanced to the NFC Championship Game, while the 1998 and 2002 squads captured Wild Card Game wins.

Mora worked the previous five seasons (1992-1996) on the staff of his dad, Jim E. Mora, as the secondary coach with the New Orleans Saints. His defensive expertise began to take shape and the Saints boasted the No. 1 pass defense in the NFL during his first two years. In 1985, Mora broke into the NFL coaching ranks with the San Diego Chargers under head coach Don Coryell. He spent seven seasons with the Chargers, advancing from the league's first quality control coach position to defensive backs coach.

Mora began his coaching career in 1984 at the University of Washington. He joined the staff of Don James in the role of defensive assistant following a four-year playing career as a defensive back for the Huskies. While at UW, Mora had the opportunity to be a part of two Rose Bowl teams (1981-loss to Michigan/ 1982-win over lowa) as a player, in addition to helping the Huskies land a berth in the 1985 Orange Bowl (win over Oklahoma) as a graduate assistant. During his five seasons in the Husky program, Washington compiled a 48-12 record, ranked among the nation's top 10 teams on three occasions, and did not finish lower than second in the Pac-10 standings.

NFL Pro Bowlers who have played under coach Mora include -- Julian Peterson, LB Seattle and San Francisco; Marcus Trufant, DB Seattle; Allen Rossum, DB Atlanta; Patrick Kerney, DL Atlanta; Roderick Coleman, DL Atlanta; Keith Brooking, LB Atlanta; DeAngelo Hall, DB Atlanta; Michael Vick, QB Atlanta; Alge Crumpler, TE Atlanta; Warrick Dunn, RB Atlanta; Bryant Young, DL San Francisco; Lance Schulters, DB San Francisco; Merton Hanks, DB San Francisco; Eric Allen, DB New Orleans; Tyrone Hughes, DB New Orleans; Gill Byrd, DB San Diego Chargers.

Mora's Head Coaching Record at UCLA

Year	Record
2016	3-5
2015	8-5
2014	
2013	10-3
2012	9-5
Totals	40-21

RECORDS DURING MORA ERA

Most Bruin Players Drafted by the NFL in a seven round format (8) Most consecutive wins in games played away from the Rose Bowl (12)

Most Wins by Bruin Coach over a four-year period (tied - 37)
First Coach to lead UCLA team to at least nine wins in three straight seasons

First Coach to lead UCLA team to at least 3 straight wins to open four straight seasons

Most wins by a UCLA coach in first three seasons (29) Most 500-yd total offense games in a season - 2015 (6) Most Receptions in a game - tied Jordan Payton (14) vs. WSU, 2015

Most Career Starts - Jake Brendel, 2012-15 (51) Longest Field Goal - Ka'imi Fairbairn, 2015 vs. Cal (60 yds) Most Career Points - Ka'imi Fairbairn, 2012-15(413)

Most 100-point seasons in a career - Ka'imi Fairbairn, 2012-15 (4) Most Career Receptions - Jordan Payton 2012-15 (201)

Most 300-yd Passing Games in a Season - Josh Rosen, 2015 (tied, 6)
Most Consecutive Passes Att. w/o an interception - Josh Rosen, 2015 (245)
Most Passes Attempted in a Game - Mike Fafaul vs. Utah, 2016 (70)

Most Passes Attempted in a Game - Mike Fafaul vs. Utah, 2016 (70)
Most Career Receptions by a Running Back - Paul Perkins, 2013-15(80)
Most Passing Yards in a Game by a true freshman - Josh Rosen (399 v. Cal), 2015
Most Passing Yards in a Season by a true freshman - Josh Rosen, 2015
Most 300-Yard Passing Games in a Season by a true freshman - Josh Rosen, 2015 (6)
Most Touchdown Passes Thrown in a Season by a true freshman - Josh Rosen, 2015 (23)
Most Touchdown Passes Thrown in a Game by a true freshman - (tied) Josh Rosen, 2015 (3)
Longest Pass Play by a true freshman quarterback - Josh Rosen, 2015 (70 yds)
Most Pass Completions in Game - Mike Fafaul, 2016 (40 v. Utah)
Most Career Touchdown Passes - Brett Hundley (75)
Most 3,000-yard Passing seasons in a career - Brett Hundley (3)
Most Career Tackles - Eric Kendricks (481)
Most Double Digit Tarkle Games in a Season - Fric Kendricks, 2014 (11)

Most Ouble Digit Tackle Games in a Season - Eric Kendricks, 2014 (11) Most Defensive Touchdowns in a Quarter (3), 2014 at UVa Most Career 300-Yard Total Offense Games - Brett Hundley (19)

Most 400-Yard Total Offense games in a career - Brett Hundley (5)
Most Pass Completions in a career - Brett Hundley first player over 700
Career Total Offense Leader - Brett Hundley

Most True Freshmen to Play in a season - 18, 2013
Most Players to Catch a Pass in a season - 26 in 2013
Most True Freshmen position players to start in a game - 7, at Oregon, 2013

Most Career Rushing Carries - 788 by Johnathan Franklin, 2009-12 Most Yards Gained Rushing in a Season - 1,734 by Johnathan Franklin, 2012 Most Yards Gained Rushing in a Career-4,403 by Johnathan Franklin, 2012

Most Games Gaining 100 Yds Rushing or More in a Season - 9 by Johnathan Franklin, 2012 Most Games Gaining 200 Yds Rushing in a Career - 3 (tied) by Johnathan Franklin, 2009-12 Most Passing Attempts in a Season - 478 by Brett Hundley, 2012

Most Passing Completions in a Season - 318 by Brett Hundley, 2012 Most Passing Yards Gained in a Season - 3,740 by Brett Hundley, 2012 Most Passing Yards per Game by a Freshman - 267.1 by Brett Hundley, 2012

Most Consecutive Games Passing for 300 Yards - 3 by Brett Hundley, 2012 Most Interceptions in a Game - 3 (tied) by Sheldon Price, vs. Houston, 2012 Most Points Scored by a True Freshman Kicker - 104 by Ka'imi Fairbairn, 2012

Most Consecutive Games with 300 or More Yards of Total Offense - 3 by Brett Hundley, '12/'13/'14 Most Offensive Plays in a Bowl Game - 59 by Brett Hundley, 2012 Most Offensive Plays in a Game - 71 by Mike Fafaul, 2016

Most Passes Attempted in a Bowl Game - 50 by Brett Hundley, 2012 Most Yards Total Offense in a Bowl Game - 387 by Brett Hundley, 2013

Longest Run in a Bowl Game - 86 yards by Brett Hundley, 2013

Most Scoring Receptions in a Season by a true freshman - 3 by Thomas Duarte, 2013 Most Receptions in a Game by a true freshman - 7 by Devin Fuller, 2012 at Stanford

Most Scoring Passes in a season by a freshman - 29 by Brett Hundley, 2012

Most Plays in a Season - 1,095 in 2012 Most Yards Gained in a Season - 6,531 in 2012

Most Passing Attempts in a Season - 496 in 2012 Most Passes Completed in a Season - 318 in 2012 Most Yards Gained Passing in a Season - 3,860 in 2012

Most Points Scored in a Season - 482 in 2012

Most Total First Downs in a Season - 331 in 2012

Most First Downs Passing in a Season - 170 in 2012

Most Yards of Total Offense in a Game - 692 vs. New Mexico State, 2013 Fewest Punts in a Game - 0 (tied) vs. New Mexico State, 2013 and Nevada, 2013 Most Points Scored in a Quarter - 30 (2nd Qtr) at Washington State, 2012

Most Rushing TDs by a True Freshman - 4 Myles Jack, 2013 v. Washington Most Points Scored in a third quarter - 28 (tied) at Nebraska, 2013

Most Total First Downs in a Game - 39 vs. New Mexico State, 2013

Most Wins by a first year Bruin head coach - 9 (tied), 2012
First Player to throw for, run for, catch a pass for TD in same game - Brett Hundley, 2013 at Utah (dates to 1960)

SINGLE GAME BESTS

Rushing Yards: 345 vs. Nevada, 2013

Passing Yards: 464 vs. Utah, 2016

Total Yards: 692 vs. New Mexico State, 2013

First Downs: 39 vs. New Mexico State, 2013

Fewest Rushing Yards Allowed: 23 at BYU, 2016

Fewest Passing Yards Allowed: 56 at UNLV, 2015 Fewest First Downs Allowed: 11 at UNLV, 2015

Fewest Total Yards Allowed: 237 UNLV, 2015

Sacks Bv: 7.0 vs. Kansas State 2015 Bowl

Turnovers Forced: 6, all interceptions, at Utah, 2013; five interceptions/one fumble vs. Houston, 2012

Points (game): 66 vs. Arizona, 2012

Points (half): 42 1st half vs. Arizona, 2012

Points (quarter): 30 in second quarter at Washington State, 2012

Margin of Victory: 56 vs. Arizona, 2012 (66-10)

Largest Deficit Overcome: 18 points in second guarter at Nebraska, 2013 (3-21)

Largest Halftime Deficit Overcome: 11 points, at Nebraska, 2013 (10-21)

Fewest Points Allowed (game): 0 at Oregon State, 2015

Ucla COACHING STAFF



DEFENSIVE COORDINATOR TOM BRADLEY



OFFENSIVE LINE ADRIAN KLEMM



DEFENSIVE LINE



QUARTERBACKS MARQUES TUIASOSOPO





OFFFENSIVE COORDINATOR/RB KENNEDY POLAMALU



DEFENSIVE BACKS DEMETRICE MARTIN



TIGHT ENDS



LINEBACKERS/SPECIAL TEAMS SCOTT WHITE



DIR. OF HEAD COACH ADMIN. 8 PERSONNEL DIMETRIUS HAJIMIHALIS

ROSE BOWL STADIUM



The nation's most famous college football stadium – The Rose Bowl – is now in its 35th season as the home of the UCLA Bruins football team. The stadium is recognized as both a United States National Historic Landmark and a California Historic Civil Engineering landmark.

One of the finest football stadiums in America, the Rose Bowl was built specifically for football, but has been utilized as a venue for portions of the 1932 Olympic Games' cycling events and was the soccer site for the 1984 Olympics. The Rose Bowl has also played host to five NFL Super Bowls – XI in 1977, XIV in 1980, XVII in 1983, XXI in 1987 and XXVII in 1993. It was a venue for the 1994 World Cup and the 1999 Women's World Cup soccer tournaments, including the championship games. The USA women's soccer team victory over China in the 1999 event drew over 90,000 fans. In addition, the 1983 Army-Navy game was played in the Rose Bowl.

On Jan. 1, 2015, the Rose Bowl served as the site of one of the College Football Playoff semifinal games. The previous January, the Rose Bowl hosted the final BCS Championship contest. It had also played host to the BCS Championship game in 2002, 2006 and 2010.

Considered an ideal concert venue, the Rose Bowl has hosted shows by such groups and artists as Beyonce, Jay-Z, Kenny Chesney, Jason Aldean, One Direction, U2, 'N Sync, Eagles, Rolling Stones, Pink Floyd, Michael Jackson, Metallica, Guns and Roses, Depeche Mode and Journey.

The iconic stadium is in the process of completing a \$181 million dollar renovation, and now features a new video board, improved exiting, wider aisles in the end zones and the Terry Donahue Pavilion. The Pavilion area houses the press boxes, broadcast booths, premium seating, boxes and suites. In December of 2015, the radio and TV booths were renamed "The Keith Jackson Broadcast Center". Jackson, the former sportscaster, coined the phrase "The Grandaddy of Them All" for the Rose Bowl Game. Also added are field level entrances and

exits, and additional concession stands and restroom facilities.

Since 2007, UCLA and its opponents have dressed in new locker rooms located underneath the south concourse of the stadium. The locker area features all of the latest amenities to benefit the players, coaches, sports medicine and equipment staffs. In addition, a new media interview room and working press area was included in the upgrades.

In 1998, new individual chairs were installed in the seating areas between the end zones. Also, improved seating areas for the physically challenged were installed, as well as a new sound system.

Completed in 1922 at a cost of \$272,198, the Rose Bowl was first used for the USC-California football game that year which was won by the Golden Bears 12-0. The stadium was originally horseshoe shaped and seated 57,000 persons when it hosted the 1923 Rose Bowl Game. The south end zone was enclosed prior to the 1929 game to increase seating capacity to 76,000. Further enlargements took place in 1932 (83,677) and 1949 (100,807). A record crowd of 106,869 fans witnessed the 1973 Ohio State – USC Rose Bowl contest. With the current seating configuration for UCLA home games, the capacity is 80,616.

The Rose Bowl has many firsts in its vast history. On Jan. 1, 1927, radio stations across the nation were linked together for the first time in a coast-to-coast broadcast. On Jan. 1, 1954, The UCLA-Michigan State Rose Bowl Game was the first west-to-east color telecast on a nationwide connection.

The Rose Bowl has 77 rows of seats. It measures 880 feet from the north to south rims and 695 feet from east to west. Its circumference around the rim is 2,430 feet, compared to 1,350 feet at field level. It took 28 miles of lumber to provide the original seats. The square footage of the grass on the floor of the stadium is 79, 156.

		<u> </u>	<i>lcla</i> rose bo	IWL RECORD			
1982	6-0-1*	1991	4-1-0	2000	5-2-0	2009	4-2-0
1983	3-1-1*	1992	4-2-0	2001	4-1-0	2010	3-3-0
1984	4-3-0	1993	3-4-0*	2002	2-4-0	2011	5-1-0
1985	5-0-0*	1994	4-2-0	2003	5-1-0	2012	5-2-0
1986	4-2-0	1995	4-2-0	2004	3-3-0	2013	5-1-0
1987	6-0-0	1996	3-2-0	2005	6-0-0	2014	3-3-0
1988	5-2-0	1997	5-1-0	2006	6-1-0	2015	4-2-0
1989	2-4-0	1998	5-1-0*	2007	4-2-0	2016	2-2-0
1990	3-3-0	1999	4-2-0	2008	3-4-0	TOTAL * Includes Rose Bowl cont	143-66-2

UCLA FOOTBALL ROSTERS

UCLA 2016 ALPHABETICAL ROSTER

No.	Name	Pos	Ht	Wt	Yr	Ехр	Hometown	High School/Last School
I	Adams, Ishmael	WR	5-8	185	Sr.R	3V	Woodland Hills, Calif.	Oaks Christian
74	Akingbulu, Alex	OL	6-5	270	Fr.	HS	Carson, Calif.	Narbonne
24	Alloway, Damian	WR	5-9	175	Fr.	HS	Fontana, Calif.	Summit
55	Alves, Michael	OL	6-5	320	Fr.	HS	San Diego, Calif.	St. Augustine
7	Andrews, Darren	WR	5-10	190	Jr.R	2V	Phillips Ranch, Calif.	Bishop Amat
96	Ankou, Eli	DL	6-3	325	Sr.R	2V	Ottawa, Ontario, Canada	Red Lion Christian Academy
69	Awedisean, Preston	DL	6-4	300	Sr.R	SQ	Palmdale, Calif.	Highland/Antelope Valley College
26	Baker, Jason	DB	6-0	185	Fr.R	SQ	Los Angeles, Calif.	Loyola
14	Barnes, Krys	LB	6-2	250	Fr.	HS	Bakersfield, Calif.	Liberty
59	Bateman, Zach	OL	6-6	300	Jr.R	SQ	Costa Mesa, Calif.	Estancia / Orange Coast College
70	Bedi, Jaypal	DL	6-I	285	Jr.	JC	Moorpark, Calif.	Moorpark/Moorpark College
26	Bennett, Alvoid	WR	5-9	160	Fr.	HS	Santa Barbara, Calif.	Biship Diego
51	Boyer, Markus	OL	6-I	300	Jr.	JC	Huntington Beach, Calif.	Edison/Saddleback College
55	Breland Brandt	LB	6-4	230	Fr.	HS	Carson, Calif.	Windward
12	Brown, Jayon	LB	6-0	230	Sr.	3V	Long Beach, Calif.	Long Beach Poly
15	Burton, Brandon	DB	6-0	200	Fr.	HS	Los Angeles, Calif.	Junipero Serra
97	Burton, Jake	DL	6-5	270	Fr.	HS	Alpine, Calif.	Granite Hills
30	Byrge, Zachary	RB	5-7	210	Fr.R	SQ	Los Angeles, Calif.	Verbum Dei
40	Chambers, Josh	LB	6-0	210	Fr.	HS	Los Angeles, Calif.	Windward
27	Cuevas, Xan	QB	5-11	205	Jr.	JC	· · · · · · · · · · · · · · · · · · ·	ulver City, Calif./Santa Barbara City College
24	Dawson, Charles	DB	5-9	190	Sr.	2V	Los Angeles, Calif.	Windward
53	Dellibovi, Nolan	OL	6-3	295	Fr.	HS	Simi Valley, Calif.	Westlake
78	Demski, Clayton	OL	6-2	280	Fr.	HS	Larkspur, Calif.	Marin Catholic
30	Den Bleyker, Johnny	LS	5-11	195	Fr.	HS	Fremont, Calif.	Moreau Catholic
99	Dickerson, Matt	DL	6-4	295	Jr.	2V	San Mateo, Calif.	Serra
12	Fafaul, Mike	QB	6-2	205	Sr.R	SQ	Cockeysville, Md.	Loyola Blakefield/Fork Union
22	Felton, Demetric	WR	5-10	180	Fr.	HS	Temecula, Calif.	Great Oak
39	Fernea, Ethan	WR	5-11	187	Fr.	HS	Dripping Springs, Texas	Dripping Springs
25	Fisher, Denzel	DB	6-I	175	So.R	IV	Los Angeles, Calif.	Centennial
20	Flintoft, Stefan	P/K	6-3	180	So.R	SQ	Westchester, Calif.	Loyola
72	Garcia, Cristian	OL	6-3	320	Sr.R	IV	Whittier, Calif.	St. Paul
45	Gentosi, Giovanni	TE	6-2	250	So.R	IV	Newport Beach, Calif.	Corona del Mar
3	Goforth, Randall	DB	5-10	190	Sr.R	3V	Long Beach, Calif.	Long Beach Poly
21	Goodman, Tahaan	DB	6-2	202	Sr.	3V	Rancho Cucamonga, Calif.	Rancho Cucamonga
43	Green, Willie	FB	6-1	230	Sr.R	SQ	Los Angeles, Calif.	Beverly Hills
40	Griffin, Cameron	FB	6-3	240	So.R	IV	Inglewood, Calif.	View Park Prep
17	Holiday, DeChaun	LB	6-2	215	Fr.R	SQ	San Marcos, Calif.	Mission Hills
58	Hollins, Deon	LB	6-0	230	Sr.	3V	Houston, Texas	Marshall
14	Howard, Theo	WR	6-0	180	Fr.	HS	Westlake Village, Calif.	Westlake
11	lese, Nate	TE	6-3	242	Sr.R	3V	Elk Grove, Calif.	Sheldon
9	Jamabo, Soso	RB	6-2	216	So.	IV	Plano, Texas	Plano West
75	James, Andre	OL	6-4	300	Fr.R	SQ	Herriman, Utah	Herriman
7	Johnson, John	DB	5-9	190	Jr.R	IV	Fresno, Calif.	Central
21	Johnson, Mossi	WR	6-0	190	Jr.	2V	Los Angeles, Calif.	Crenshaw
6 99	Johnson III, Stephen	WR	5-11	196 240	So.	IV	San Leandro, Calif.	San Leandro
32	Jones, Jake Juarez, Mique	TE LB	6-4	250	Sr.R Fr.	SQ HS	Stockton, Calif. Torrance, Calif.	Lincoln North
4	Judge, Cameron	LB	6-2	235	Sr.	3V	Moorpark, Calif.	Oaks Christian
92		P		220		HS	· · · · · · · · · · · · · · · · · · ·	
76	Kent, Austin Lacy, Kenny	OL	6-1 6-4	305	Fr. Jr.R	2V	Charlotte, N.C. Phoenix, Ariz.	Providence Mountain Pointe
2	Lasley, Jordan	WR	6-I	201	So.R	IV	Compton, Calif.	Serra
9	Lee, Dymond	QB	6-2	176	Fr.	HS	Reseda, Calif.	Chaminade Prep
-	· · · · · · · · · · · · · · · · · · ·		5-11	185			<u> </u>	Manvel
23	Lucion South Koisson	DB			Fr.R	SQ	Houston, Texas	Orange Lutheran
33	Lucier-South, Keisean	DL DR	6-4 5-11	225	Fr.R	SQ IV	Santa Ana, Calif.	
33	Luther, Dylan	DB OB			Jr.R		Huntington Beach, Calif.	Edison
17	Lynch, Matt	QB	6-4	220	Fr.	HS	Broomfield, Calif.	Legacy Harvard Wostlake
35	Mapes, Michael	LB	5-9	175	Fr.	HS	Los Angeles, Calif.	Harvard-Westlake
82 89	Massington, Eldridge	WR WR	6-2 5-9	175	Jr.R	2V	Mesquite, Texas	West Mesquite
-	Will McClure				Jr.	JC	Folsom, Calif.	Folsom/American River Col.
68	McDermott, Conor	OL	6-8	310	Sr.R	2V	Nashville, Tenn.	Ensworth Kannady/Cantra Casta Callaga
98 22	McKinley, Takkarist Meadors, Nate	DL DB	6-2 5-11	265 190	Sr. So.	2V IV	Richmond, Calif. San Bernardino, Calif.	Kennedy/Contra Costa College
	i icauoi s, i vale	טט	J-11	170	30.	1 7	Jan Dernardino, Cain.	San Gorgonio

Νl	JMERICAL	
1	Ishmael Adams	WR
2	Jordan Lasley	WR
2 3	Jaleel Wadood Randall Goforth	DB DB
3	Josh Rosen	QB
4	Bolu Olorunfunmi	RB
4	Cameron Judge	LB
6	Stephen Johnson III	WR
6	Adarius Pickett	DB
7	John Johnson	WR DB
9	Soso Jamabo	RB
9	Dymond Lee	QB
9	Marcus Rios	DB
10	Fabian Moreau	DB
10	Kenneth Walker III	WR
11	Nate lese Keisean Lucier-Sout	TE h LB
12	Jayon Brown	LB
12	Mike Fafaul	QB
14	Krys Barnes	LB
14	Theo Howard	WR
15	Brandon Burton	DB
15	Andrew Strauch	K
17	DeChaun Holiday	LB
17 17	Matt Lynch	QB K
18	Devon Modster	QB
18	Octavius Spencer	DB
19	Craig Myers	QB
19	Josh Woods	LB
20	Stefan Flintoft	P/K
20	Brandon Stephens	RB
20 21	Leni Toailoa Tahaan Goodman	DB DB
21	Mossi Johnson	WR
22	Demetric Felton	WR
22	Nate Meadors	DB
23	Will Lockett	DB
23	Nate Starks	RB
24	Damian Alloway	WR
24 25	Charles Dawson	DB DB
26	Denzel Fisher Jason Baker	DB
26	Alvoid Bennett	WR
27	Xan Cuevas	QB
27	Christian Pabico	WR
27	Tre Polamalu	DB
28	Khalil Muhammad	RB
28 29	Keyon Riley	DB
30	Brad Sochowski Zachary Byrge	WR RB
30	Johnny Den Bleyke	
31	Colin Samuel	DB
32	Mique Juarez	LB
32	Jalen Starks	RB
33	Dylan Luther	DB
35	Michael Mapes	LB
35 39	Ainuu Taua Ethan Fernea	FB WR
39	Adam Searl	VVK
40	Josh Chambers	LB
40	Cameron Griffin	FB
41	Trae Smith	WR
42	Kenny Young	LB
43	Willie Green	FB
44	Isaako Savaiinaea	LB

2016 UCLA ALPHABETICAL ROSTER

20	IO OCLA ALI IIA	DEII	CALI	1031	LIX			
No.	Name	Pos	Ht	Wt	Yr	Exp	Hometown	High School/Last School
77	Miller, Kolton	OL	6-8	305	So.R	IV.	Roseville, Calif.	Roseville
71	Moala, Poasi	OL	6-4	305	Jr.R	2V	Moreno Valley, Calif.	Rancho Verde
18	Modster, Devon	QB	6-2	225	Fr.	HS	Mission Viejo, Calif.	Tesoro
17	Molson, JJ	K	6-0	202	Fr.	HS	Montreal, Quebec, Canada	Selwyn House School
95	Moore, Marcus	DL	6-2	255	Fr.	HS	Pasadena, Calif.	Crespi
10	Moreau, Fabian	DB	6-0	202	Sr.R	3V	Sunrise, Fla.	Western
28	Muhammad, Khalil	RB	5-7	183	Fr.R	SQ	Rancho Cucamonga, Calif	.Rancho Cucamonga
19	Myers, Craig	QB	5-11	185	So.R	SQ	Claremont, Calif.	Claremont
93	Nnoruka, Chigozie	DL	6-2	287	So.	JC	Sacramento, Calif.	Kennedy/American River College
92	Odighizuwa, Osa	DL	6-2	285	Fr.	HS	Portland, Ore.	Douglas
4	Olorunfunmi, Bolu	RB	5-10	225	So.	IV	Clovis, Calif.	Clovis North
86	Omotosho, Audie	WR	6-2	195	Fr.	HS	Plano, Texas	Plano East
27	Pabico, Christian	WR	6-0	200	So.R	SQ	Long Beach, Calif.	Long Beach Poly
65	Perez, Paco	OL	6-4	310	Fr.	HS	Baldwin Park, Calif.	Baldwin Park
6	Pickett, Adarius	DB	5-11	202	So.R	IV	El Cerrito, Calif.	El Cerrito
99	Pierson, Crawford	K	5-9	175	Fr.	HS	Westlake Village, Calif.	Westlake
27	Polamalu, Tre	DB	6-0	186	Fr.	HS	La Canada, Calif.	St. Francis
52	Quessenberry, Scott	OL	6-3	315	Ir.R	2V	La Costa, Calif.	La Costa Canyon
85	Rassool, Alex	TE	6-3	225	So.R	SQ	Stevenson Ranch, Calif.	West Ranch
28	Riley, Keyon	DB	6-0	190	Fr.	HS	Moreno Valley, Calif.	Servite
9	Rios, Marcus	DB	5-11	190	Sr.R	3V	Elk Grove, Calif.	Cosumnes Oaks
76	Rittman, Justin	DL	6-1	242	So.R	SQ	Stanford, Calif.	Palo Alto
88	Roberts, Austin	TE	6-2	235	So.R	IV	Hollywood, Fla.	Carmel (Ind.)
3	Rosen, Josh	QB	6-4	218	So.	IV	Manhattan Beach, Calif.	St. John Bosco
25	Saleh, Justin	QB	6-3	180	Fr.	HS	Vienna, Va.	Flint Hill
31	Samuel, Colin	DB	6-3	198	Fr.R	SQ	Long Beach, Calif.	Long Beach Poly
44	Savaiinaea, Isaako	LB	6-2	250	Sr.	3V	Honolulu, Hawai'i	Punahou
89	Schwab, Thomas	DL	6-3	275	Jr.R	SQ	Lucas, Texas	Lovejoy
39	Searl, Adam	P	6-0	200	Sr.	IV	Irvine, Calif.	Irvine
58	Shojima, Gyo	OL.	6-I	290	Ir.R	JC	Redondo Beach, Calif.	Nishi (Japan)/Santa Monica College
41	Smith, Trae	WR	6-3	200	Jr.	JC	Los Angeles, Calif.	Birmingham/Santa Monica Col.
29	Sochowski, Brad	WR	5-10	192	So.R	SQ	San Marcos, Calif.	Mission Hills
18	Spencer, Octavius	DB	5-11	175	So.	IV	Pasadena, Calif.	Monrovia
32	Starks, Jalen	RB	6-0	255	Fr.	HS	Van Nuys, Calif.	Crespi
23	Starks, Nate	RB	5-11	212	Jr.	2V	Las Vegas, Nev.	Cherry Creek (Colo.)
20	Stephens, Brandon	RB	6-I	205	Fr.	HS	Plano, Texas	Plano
15	Strauch, Andrew	K	5-10	165	Fr.R	SQ	Piedmont, Calif.	Piedmont
75	Tagaloa, Boss	DL	6-2	310	Fr.	HS		De La Salle
35	Taua, Ainuu	FB	5-11	295	So.R	IV	Pittsburgh, Calif. Lompoc, Calif.	
94		DL	6-3	300	Ir.R	JC		Place of Cross / American Pivan Callege
20	Terry, Nick	DB	6-J	215	Fr.	HS	Elk Grove, Calif. Rialto, Calif.	Pleasant Grove/American River College
52	Toailoa, Leni	LB	6-1	250	Fr.	HS		Carter
69	Toailoa, Lokeni						Rialto, Calif.	Carter
	Toran, Najee	OL	6-2	285 300	Jr.	IV	Houston, Texas	North Shore
63	Tourville, Jake	OL	6-1		So.R	SQ	La Habra, Calif.	La Habra
91	Tuioti-Mariner, Jacob	DL	6-2	285	Jr.	2V	Corona, Calif.	St. John Bosco
47	Vanderdoes, Eddie	DL	6-3	325	Jr.R	2V	Auburn, Calif.	Placer
83	Van Dyke, Alex	WR	6-4	228	Jr.	2V	Elk Grove, Calif.	Cosumnes Oaks
90	Wade, Rick	DL	6-6	280	Fr.R	SQ	Santa Margarita, Calif.	Santa Margarita Catholic
2	Wadood, Jaleel	DB	5-9	175	Jr.	2V	Los Angeles, Calif.	St. John Bosco
10	Walker, III Kenneth	WR	5-10	190	Sr.R	3V	Richmond, Calif.	Kennedy
58	Walsh, Koby	LS	6-0	220	Fr.	HS	Los Angeles, Calif.	Notre Dame
56	Wariboko-Alali, Josh	OL	6-2	295	Fr.R	SQ	Edmond, Okla.	Casady
81	Wilson, Caleb	TE	6-4	235	Fr.R	TR	Dallas, Texas	Junipero Serra
87	Wilson, Jordan	TE	6-4	250	Fr.	HS	Nashville, Tenn.	Montgomery Bell Academy
19	Woods, Josh	LB	6-2	245	So.	SQ	Upland, Calif.	Upland
42	Young, Kenny	LB	6- I	240	Jr.	2V	New Orleans, La.	John Curtis
	-							

N	JMERICAL	
45	Giovanni Gentosi	TE
47	Eddie Vanderdoes	DL
51	Markus Boyer	OL
52	Scott Quessenberry	OL
52	Lokeni Toailoa	LB
53	Nolan Dellibovi	OL
55	Michael Alves	OL
55	Breland Brandt	LB
56	Josh Wariboko-Alal	
58	Deon Hollins	DL
58	Gyo Shojima	OL
58	Koby Walsh	LS
59	Zach Bateman	OL
63	Jake Tourville	OL
65	Paco Perez	OL
68	Conor McDermott	OL
69	Preston Awedisean	DL
69	Najee Toran	OL
70	Jaypal Bedi	DL
71	Poasi Moala	OL
72	Cristian Garcia	OL
74	Alex Akingbulu	OL
75	Andre James	OL
75	Boss Tagaloa	DL
76	Kenny Lacy	OL
76	Justin Rittman	DL
77	Kolton Miller	OL
78	Clayton Demski	OL
81	Caleb Wilson	TE
82	Eldridge Massington	WR
83	Alex Van Dyke	WR
85	Alex Rassool	TE
86		WR
87	Jordan Wilson	TE
88	Austin Roberts	TE
89		WR
89	Thomas Schwab	DL
90	Rick Wade	DL
91	Jacob Tuioti-Marine	
92	Austin Kent	Р
92	Osa Odighizuwa	DL
93	Chigozie Nnoruka	DL
94	Nick Terry	DL
95	Marcus Moore	DL
96	Eli Ankou	DL
97	Jake Burton	DL
98	Takkarist McKinley	DL
99	Matt Dickerson	DL
99		TE
99	Jake Jones Crawford Pierson	K
77	Crawlord Flerson	

PRONUNCIATION GUIDE

Coaches

Demetrice Martin — deh-MEE-tris

Marques Tuiasosopo — MAR-cus too-we-AH-so-SO-po

- Players
 96 Eli Ankou EE-lee ANN-koo
 74 Alex Akingbulu ah-king-BOO-lou
 55 Michael Alves Al-vez
 69 Preston Awedisean ah-wuh-dees-see-an

- 69 Preston Awedisean ah-wuh-dees-s 70 Jaypal Bedi j-paul Bed-dee 12 Jayon Brown J-on 30 Zachary Byrge— burrge like "urge" 30 Johnny Den Bleyker den blake-er 12 Mike Fafaul FAY-ful 39 Ethan Fernea FIR-knee-uh 20 Stefan Flintoft STEPH-an

- 45 Giovanni Gentosi gen-TOE-see
 21 Tahaan Goodman tuh-HAHN
 11 Nate lese ee-YES-say
 9 Soso Jamabo Juh-MAH-bo
 32 Mique Juarez ME-kay
 11 Keisean Lucier-South key-Shawn Lou-see-er
 98 Takkarist McKinley tuh-CAR-ist
 71 Poasi Moala Po-AH-see MO-ah-luh
 18 Devon Modster dev-VON
 93 Chigozie Nnoruka CHEE-go-ZAY N-nor-oo-kuh
 92 Osa Odighizuwa OH-suh Oh-DIGGY-zoo-wuh
 4 Bolu Olorunfunmi Bo-lu OH-lor-run-fun-me
 86 Audie Omotosho oh-mo-toe-show
 27 Christian Pabico Puh-Bee-co
 6 Adarius Pickett uh-DARE-e-us
 52 Scott Quessenberry KWESS-en-berry

85 Alex Rassool — RAH-sool

44 Isaako Savaiinaea — ease-SUH-ah-co sav-uh-ee-NYE-uh 39 Adam Searl — SIR-rul

29 Brad Sochowski — so-CHOW-ski

29 Brad Sochowski — so-CHOW-ski
S8 Gyo Shojima — GEE-oh show-GEE-muh
15 Andrew Strauch — str-ow (like wow)
35 Ainuu Taua — eye-NUH-oow t-OW-wuh
20 Leni Toailoa — toy-uh-low-uh
52 Lokeni Toailoa — low-KAY-knee toy-uh-low-uh
69 Najee Toran — knaw-ghee TORE-ann
91 Jacob Tuioti-Mariner — too-wee-O-tee
47 Eddie Vanderdoes — van-der-DOZE
2 Jaleel Wadood — wah-DO

56 Josh Wariboko-Alali — wahr-rhee-Bo-ko ah-la-Lee

2016 GAME-BY-GAME INDIVIDUAL STATISTICS

Passing	_		
I ASSING	Rosen	Fafaul	
Game	PA-PC-I-Yds-TD	PA-PC-I-Yds-TD	PA-PC-I-Yds-TD
at Tex A&M	46-26-3-343-1	0-0-0-0-0	-
UNLV	38-23-0-267-1	1-1-0-13-0	-
at BYU	40-26-1-307-2	0-0-0-0	-
Stanford	27-18-0-248-1	0-0-0-0	-
Arizona	37-20-0-350-3	0-0-0-0	-
at Ariz. State	43-24-1-400-2	11-3-2-44-0	-
at Wash. St.	dnp	40-24-2-258-3	-
Utah	dnp	70-40-4-464-5	-
at Colorado			-
Oregon State			-
USC			-
at Cal			-
-			_



Rushing	Jamabo	N. Starks	Olorunfunmi	Rosen	J. Starks	Stephens	
Game	TC-Yds-TD	TC-Yds-TD	TC-Yds-TD	TC-Yds-TD	TC-Yds-TD	TC-Yds-TD	TC-Yds-TD
at Tex A&M	23-91-0	dnp	7-48-1	8-(-18)-0	dnp	0-0-0	
UNLV	11-90-3	dnp	7-20-1	3-3-1	7-28-0	11-71-0	
at BYU	dnp	15-39-0	8-15-0	1-(-8)-0	2-1-0	5-4-0	
Stanford	7-17-0	10-24-0	11-51-0	4-(-19)-0	0-0-0	0-0-0	
Arizona	6-(-12)-0	17-80-1	3-9-0	2-1-1	0-0-0	0-0-0	
at Ariz. State	3-9-0	14-31-0	dnp	4-(-31)-0	0-0-0	0-0-0	
at Wash. St.	2-12-0	10-7-0	10-22-0	dnp	0-0-0	0-0-0	
Utah	1-(-1)-0	dnp	9-24-1	dnp	dnp	0-0-0	
at Colorado							
Oregon State							
USC							
at Cal							

RECEIVING	Adams	Alloway	Andrews	Howard	lese	M. Johnson	Lasley
Game	PC-Yds-TD	PC-Yds-TD	PC-Yds-TD	PC-Yds-TD	PC-Yds-TD	PC-Yds-TD	PC-Yds-TE
at Tex A&M	1-10-0	dnp	3-41-0	dnp	0-0-0	0-0-0	1-11-0
UNLV	4-41-0	dnp	3-28-0	1-15-0	1-10-0	1-29-1	3-61-
at BYU	2-32-0	dnp	4-91-1	0-0-0	2-34-0	2-26-0	4-21-
Stanford	2-24-0	dnp	2-33-0	0-0-0	5-89-1	0-0-0	2-16-0
Arizona	2-11-0	dnp	9-108-0	1-19-1	1-16-0	0-0-0	0-0-
at Ariz. State	dnp	dnp	4-22-0	2-12-0	4-60-1	dnp	4-76-
at Wash. St.	2-15-0	dnp	8-116-2	dnp	2-12-0	dnp	4-46-
Utah	5-29-0	dnp	4-46-0	1-4-0	8-146-2	0-0-0	7-117-
at Colorado		-					
Oregon State							
USC							
at Cal							
-	Massington	Omotosho	Roberts	Walker	Van Dyke	Jamabo	
Game	PC-Yds-TD	PC-Yds-TD	PC-Yds-TD	PC-Yds-TD	PC-Yds-TD	PC-Yds-TD	PC-Yds-TD
at Tex A&M	4-47-0	dnp	5-61-0	6-115-1	0-0-0	5-41-0	
UNLV	3-29-0	dnp	0-0-0	1-7-0	1-5-0	1-22-0	
at BYU	2-27-0	dnp	1-5-0	2-25-0	1-7-0	dnp	
Stanford	2-8-0	dnp	1-7-0	2-38-0	0-0-0	1-4-0	
Arizona	1-37-0	dnp	0-0-0	4-114-2	0-0-0	1-33-0	
at Ariz. State	3-58-0	dnp	3-106-0	3-25-0	0-0-0	4-85-0	
at Wash. St.	2-27-0	dnp	1-2-0	2-20-0	0-0-0	0-0-0	
Utah	3-52-0	dnp	1-13-1	1-14-0	1-7-0	1-5-0	
at Colorado							
Oregon State							
JSC							
at Cal							

2016 GAME-BY-GAME INDIVIDUAL STATISTICS

DEFENSE							
D E. E. 132	Ankou	Barnes	J. Brown	B. Burton	Dickerson	Goforth	Goodman
Game	PT-AT-TT	PT-AT-TT	PT-AT-TT	PT-AT-TT	PT-AT-TT	PT-AT-TT	PT-AT-TT
@Tex A&M	2-4-6	dnp	7-0-7	1-0-1	3-2-5	3-0-3	5-3-8
UNLV	3-5-8	0-1-1	5-2-7	0-0-0	2-1-3	1-3-4	3-1-4
at BYU	1-0-1	0-0-0	7-2-9	2-0-2	0-1-1	dnp	2-0-2
Stanford	1-0-1	0-0-0	6-4-10	0-0-0	0-0-0	0-1-1	2-0-2
Arizona	dnp	0-0-0	7-4-11	0-0-0	2-0-2	6-1-7	0-0-0
at Ariz. St.	dnp	0-0-0	7-2-9	0-0-0	0-4-4	3-0-3	3-1-4
at Wash. St.	1-1-2	0-0-0	4-6-10	0-0-0	2-5-7	4-2-6	1-1-2
Utah	3-1-4	0-0-0	4-5-9	0-0-0	1-1-2	4-3-7	0-0-0
at Colorado							
Oregon State							
USC							
at Cal		·					

	Holiday	Hollins	J. Johnson	Judge	Lockett	Lucier-South	McKinley
Game	PT-AT-TT	PT-AT-TT	PT-AT-TT	PT-AT-TT	PT-AT-TT	PT-AT-TT	PT-AT-TT
@Tex A&M	0-0-0	dnp	0-0-0	0-1-1	dnp	1-0-1	2-2-4
UNLV	0-0-0	dnp	1-0-1	dnp	0-0-0	0-0-0	dnp
at BYU	dnp	0-0-0	0-0-0	2-1-3	0-0-0	0-1-1	5-0-5
Stanford	dnp	0-0-0	0-0-0	3-1-4	0-0-0	0-0-0	3-0-3
Arizona	0-0-0	0-0-0	0-1-1	1-1-2	3-0-3	0-0-0	5-0-5
at Ariz. St.	dnp	0-1-1	dnp	3-0-3	0-0-0	1-0-1	4-0-4
at Wash. St.	dnp	0-0-0	1-0-1	1-0-1	0-0-0	1-0-1	3-3-6
Utah	0-0-0	2-0-2	1-0-1	1-1-2	2-0-2	0-0-0	6-0-6
at Colorado							
Oregon State							
USC							
at Cal							

	Meadors	Moreau	Pickett	Rios	Savaiinaea	Spencer	Tagaloa	Terry
Game	PT-AT-TT	PT-AT-TT	PT-AT-TT	PT-AT-TT	PT-AT-TT	PT-AT-TT	PT-AT-TT	PT-AT-TT
@ Tex A&M	2-0-2	0-0-0	2-1-3	0-0-0	1-2-3	1-2-3	1-2-3	0-0-0
UNLV	2-1-3	2-1-3	2-0-2	2-0-2	3-0-3	1-0-1	0-3-3	0-0-0
at BYU	4-0-4	3-2-5	4-1-5	0-0-0	0-0-0	0-1-1	dnp	0-0-0
Stanford	3-1-4	1-1-2	4-0-4	0-0-0	0-1-1	0-0-0	0-1-1	0-0-0
Arizona	1-1-2	1-1-2	2-1-3	1-0-1	1-0-1	0-0-0	1-1-2	2-0-2
at Ariz. St.	dnp	2-0-2	2-0-2	1-1-2	0-0-0	dnp	0-0-0	0-0-0
at Wash. St.	dnp	3-2-5	3-0-3	2-0-2	0-0-0	1-2-3	0-0-0	dnp
Utah	dnp	3-0-3	1-0-1	1-0-1	0-1-1	0-0-0	0-0-0	dnp
at Colorado								
Oregon State								
USC								
at Cal								_

	Lok. Toailoa	Tuioti-Mariner	Vanderdoes	Wade	Wadood	Woods	Young
Game	PT-AT-TT	PT-AT-TT	PT-AT-TT	PT-AT-TT	PT-AT-TT	PT-AT-TT	PT-AT-TT
@Tex. A&M	0-0-0	0-4-4	2-3-5	0-0-0	3-3-6	0-0-0	1-6-7
UNLV	2-0-2	2-1-3	0-1-1	0-0-0	dnp	3-1-4	5-2-7
at BYU	0-0-0	1-1-2	2-0-2	2-0-2	1-0-1	0-0-0	5-2-7
Stanford	0-1-1	5-0-5	0-0-0	0-1-1	5-5-10	2-1-3	4-2-6
Arizona	0-0-0	5-0-5	2-2-4	0-0-0	3-1-4	0-1-1	8-4-12
at Ariz. State	1-0-1	2-0-2	1-1-2	2-0-2	3-0-3	0-1-1	5-1-6
at Wash. State	0-1-1	3-0-3	1-3-4	0-0-0	3-2-5	0-0-0	3-3-6
Utah	0-0-0	0-0-0	0-1-1	4-1-5	10-5-15	3-0-3	5-3-8
at Colorado							
Oregon State							
USC							
at Cal							

				2016	GAME-B	Y-GAME ST	ARTERS				
OFFENSE OPPONENT	REC	ОТ	OG	C	OG	ОТ	REC/FB	QB	TE	RB	REC
Texas A&M	Massington	McDermott	Lacy	Quessenberry	Moala	Miller	Roberts(TE)	Rosen	lese	Jamabo	Walker
UNLV	Massington	McDermott	Lacy	Quessenberry	Toran	Miller	Roberts(TE)	Rosen	lese	Jamabo	Walker
at BYU	Massington	McDermott	Lacy	Quessenberry	Toran	Miller	Griffin (FB)	Rosen	lese	N. Starks	Walker
Stanford	Gentosi(TE)	McDermott	Lacy	Quessenberry	Toran	Miller	Roberts(TE)	Rosen	lese	Jamabo	Walker
Arizona	Massington	McDermott	Lacy	Quessenberry	Toran	Miller	Adams (WR)	Rosen	lese	N.Starks	Walker
at Ariz. St.	Andrews	McDermott	Lacy	Quessenberry	Toran	James	Howard (WR)	Rosen	lese	N. Starks	Walker
at Wash. St.	Massington	McDermott	Wariboko-Alali	Quessenberry	Toran	James	Andrews(WR)	Fafaul	lese	N. Starks	Walker
Utah	Massington	McDermott	Lacy	Quessenberry	Toran	James	Adams(WR)	Fafaul	lese	Olorunfunmi	Andrews
at Colorado											
Oregon St.											
USC											
at Cal											
DEFENSE OPPONENT	DL	DL	DL	DL	LB	LB	LB	DB	DB	DB	DB
Tex A&M	McKinley	Ankou	Vanderdoes	Dickerson	Brown	Young	Goodman(DB)	Moreau	Wadood	Goforth	Meadors
UNLV	Tuioti-Marine	r Ankou	Vanderdoes	Dickerson	Brown	Young	Woods	Moreau	Pickett	Goforth	Meadors
at BYU	McKinley	Ankou	Vanderdoes	Tuioti-Mariner	Brown	Young	Judge	Moreau	Wadood	Pickett	Meadors
Stanford	McKinley	Ankou	Vanderdoes	Dickerson	Brown	Young	Judge	Moreau	Wadood	Goforth	Meadors
Arizona	McKinley	Tuioti-Mariner	Vanderdoes	Dickerson	Brown	Young	Pickett(DB)	Moreau	Wadood	Goforth	Meadors
at Ariz. St.	McKinley	Tuioti-Mariner	Vanderdoes	Dickerson	Brown	Young	Woods	Moreau	Wadood	Goodman	Goforth
at Wash. St.	McKinley	Tuioti-Mariner	Vanderdoes	Dickerson	Brown	Young	Rios(DB)	Moreau	Wadood	Pickett	Goforth
Utah	McKinley	Tuioti-Mariner	Vanderdoes	Dickerson	Brown	Young	Woods	Moreau	Wadood	Goforth	Johnson, J.
- t. C - l l -											

at Colorado

Oregon St.

USC

at Cal

GAME-BY-GAME TEAM STATISTICS

		UCLA Offense			UCLA Defense	
	Rushing	Passing	Total Offense	Rushing	Passing	Total Offense
Game	TC-YDS-TD-LG	PC-PA-I-YDS-TD-LG	Plays-YDS-TD	TC-YDS-TD-LG	PC-PA-I-YDS-TD-LG	Plays-YDS-TD
@ Texas A&M	40-125-1-32	26-47-3-343-1-62	87-468-2	41-203-3-42	22-42-1-239-1-40	83-442-4
UNLV	40-219-5-31	24-39-0-280-1-29	79-499-6	35-175-2-37	11-28-2-153-1-31	63-328-3
@ BYU	34-50-0-15	26-40-1-307-2-35	74-357-2	25-23-1-11	26-49-1-250-1-39	74-273-2
Stanford	33-77-0-23	18-27-0-248-1-29	60-325-1	37-207-0-30	14-28-1-143-1-23	65-350-1
Arizona	32-125-3-29	20-37-0-350-3-62	69-475-6	49-242-0-30	13-31-0-145-3-34	80-387-3
@ Arizona State	23-(-1)-0-11	27-54-3-444-2-66	77-443-2	34-79-1-17	20-39-2-196-1-30	73-275-2
@ Wash. State	25-43-0-12	24-40-2-258-3-30	65-301-3	35-95-3-19	28-48-1-261-0-24	83-356-3
Utah	16-46-1-15	40-70-4-464-5-75	87-510-6	49-360-5	12-24-1-179-0-43	73-539-5
@ Colorado						
Oregon State						
USC						
@ Cal						

INDIVIDUAL SINGLE GAME HIGHS

DEFENSE

#1 DB Ishmael Adams

Tackles: 10 at Stanford, 2013 TFLs: Last 1.0 vs. Nebraska, 2015 Sacks: 0.5 v. Cal, 2013 Ints.: 1, last vs. Colorado, 2015 TDs: Int. at ASU, 2014: at UVa, 2014

#2 Jaleel Wadood

Tackles: 15 vs. Utah. 2016 TFLs: 1.0, last vs. Utah, 2016 Sacks:1.0 vs. Utah, 2014 Ints.: 1 vs. Wash. State, 2015; at Oregon State, 2015

#3 DB Randall Goforth Tackles: 19 at Stanford, 2013 TFLs: 1.0, last at WSU, 2016 Sacks: none Ints.: 2 vs. UNLV, 2016 TDs: Fumble Ret. at UVa. 2014

#4 LB Cameron Judge Tackles: 6 vs. Colorado, 2015 TFLs: 1.0 at BYU, 2016; vs. Colorado, 2015 Sacks: none

#6 DB Adarius Pickett

Tackles: 6 vs. Wash. State, 2015 Int.: 1 at ASU, 2016, at BYU, 2016; at Texas A&M, 2016; vs. Virginia, 2015

#7 DB John Johnson

Tackles: 7 vs. Colorado, 2015 TFLs: 1 at WSU, 2016 Sacks: none Ints.: 1 at Oregon State, 2015

#9 DB Marcus Rios

Tackles: 8 vs. BYU, 2015 TFLs: 1.0 vs. Kansas State, 2014 Sacks: 1.0 vs. Kansas State, 2014 Ints.: 1, at Colorado, 2014; at California, 2014

#10 DB Fabian Moreau Tackles: 9 v. Kansas State, 2015 TFLs: 1.0 at WSU, 2016; at Colorado, 2014; v. Utah, 2014; at UVa, 2014 Sacks: none Ints.: 1, at ASU, 2016; at Washington, 2014

#11 DL Keisean Lucier-South

##17 Dt Reisean Lucier-South
Tackles: 1 at WSU, 2016; at ASU, 2016; at BYU, 2016; at Texas
A&M, 2016
TFLs: 1 at ASU, 2016 Sacks: none

#12 LB Jayon BrownTackles: 18 vs. Colorado, 2015
TFLs: 1.5 vs. Utah, 2016; at WSU, 2016
Sacks: 1.0 at BYU, 2016 Ints.: vs. Utah, 2016; at Wash. State, 2016

#18 DB Octavius Spencer Tackles: 3 at WSU, 2016; Texas A&M, 2016; vs. Virginia, 2015 TFLs: none Sacks: none Ints.: none

#19 LB Josh Woods Tackles: 4 vs. UNLV, 2016; vs. Colorado, 2015 TFLs: none Sacks: none

#21 DB Tahaan Goodman

Tackles: 10 at Arizona, 2015 TFLs: 1.0 vs. USC, 2014 Sacks: 0.5 at Arizona, 2015 Ints.: 1 vs. Arizona, 2014

#22 DB Nate Meadors

Tackles: 7 at Utah. 2015 TFI: none Sacks: none Int.: 1 vs. Colorado, 2015

#42 LB Kenny Young Tackles: 13 at Stanford, 2015 TFLs: 2.0 vs. Wash. State, 2015 Sacks: 1.0 v. Arizona, 2016: at BYU, 2016: vs. UNLV, 2016 Ints.: 1, vs. Stanford, 2016; at UNLV, 2015

#44 LB Isaako Savaiinaea

Tackles: 15 vs. ASU, 2015 TFLs: 1.5 vs. BYU, 2015 Sacks: 1.5 vs. BYU, 2015 Ints.: 1 vs. Arizona State, 2015

#47 DL Eddie Vanderdoes Tackles: 11 at Stanford, 2013 TFLs: 2.0 vs. UVA, 2015; vs. Texas, 2014; vs. Nevada, 2013 Sacks: 1.0 vs. USC, 2014; vs Texas, 2014 Ints.: none TDs: on offense v. Utah, 2014; at USC, 2013 (1 yd runs)

#58 DL Deon Hollins Tackles: 4 v. Kansas State, 2015; Utah, 2014; at Arizona State, 2014 TFLs: 3.0 v. Kansas State, 2015 Sacks: 3.0 v. Kansas State, 2015

#75 DL Boss Tagaloa Tackles: 3, vs. UNLV, 2016; at Texas A&M, 2016 TFLs: none Sacks: none

#90 DL Rick WadeTackles: 5 vs. Utah, 2016
TFLs: 2.0 at BYU, 2016
Sacks: 1.0 at BYU, 2016

#91 DL Jacob Tujoti-Mariner

#91 D. Jackb Indo-Mariner
Tackles: 5, last vs. Arizona, 2016
TFLs: 1.0 at WSU, 2016; vs. Stan., 2016; vs. WSU, 2015; BYU, 2015; at UNLV, 2015
Sacks: 1.0 at WSU, 2016; , vs. Stanford, 2016; vs. Wash. St., 2015; BYU, 2015

#96 DL Eli Ankou Tackles: 8 vs. UNLV, 2016 TFLs: 2.0 at UNLV, 2015 Sacks: 1.0 at Oregon State, 2015

#98 DL Takkarist McKinley Tackles: 6 vs. Utah, 2016; at Wash. State, 2016; at Utah, 2015 TFLs: 5.0 vs. Utah, 2016 Sacks: 3.0 vs. Utah, 2016

#99 DL Matt Dickerson Tackles: 7 at Utah, 2015 TFLs: 1.0 vs. Utah, 2016; at Arizona, 2015; ASU, 2015; at Utah, 2015 Sacks: none

OFFENSE

#1 WR Ishmael Adams

Rushing Attempts: 2 at Texas A&M, 2016 Rushing Yards: 14 vs. Arizona, 2016 Rushing TDs: none Pass Receptions: 5 vs. Utah, 2016 Receiving Yards: 41 vs. UNLV, 2016 Long Reception: 27 at BYU, 2016 Long Rush: 14 v. Arizona, 2016

#2 WR Jordan Lasley
Pass Receptions: 7 vs. Utah, 2016
Receiving Yards: 117 vs. Utah, 2016
Passing Tds: 1 vs. Utah, 2016; at WSU, 2016; at ASU, 2016
Long: 75 vs. Utah, 2016

#3 QB Josh Rosen

#3 Up Josh Rosen
Rushing Attempts: 8 at Texas A&M, 2016
Rushing Yards: 70 vs. Wash. State, 2015
Rushing TDs: 1, vs. Arizona, 2016; vs. UNLV, 2016; vs. Wash. State, 2015;
at Arizona, 2015 at Árizona, 2015
Long Rush: 37 vs. Wash. State, 2015
Pass Completions: 34 vs Cal, 2015
Pass Attempts: 57 vs Wash. State, 2015
Passing Yards: 400 at ASU, 2016
TD Passes: 3 vs. Arizona, 2016; UVa, 2015; at Stanford, 2015; vs. Cal, 2015; vs. Nebraska, 2015
Long Pass: 70 at Stanford, 2015 (to D. Andrews)

#4 RB Bolu Olorunfunmi

Total Offense: 410 vs. Wash. State, 2015

Rushing Attempts: 11 vs. Stanford, 2016 Rushing Yards: 66 at Stanford, 2015 Rushing TDs: 1, vs. Utah, 2016; vs. UNLV, 2016; at Texas A&M, 2016 Long: 37 at Stanford, 2015

#7 WR Darren Andrews

Pass Receptions: 9 vs. Arizona, 2016 Receiving Yards: 116 at WSU, 2016 Passing Tds: 2 at WSU, 2016 Long: 70 at Stanford, 2015

Rushing Attempts: 23 at Texas A&M, 2016 Rushing Yards: 96 at Arizona, 2015 Rushing TDs: 3 vs. UNLV, 2016 Pass Receptions: 5 at Texas A&M, 2016 Receiving Yards: 86 at ASU, 2016 Long Reception: 66 at ASU, 2016 Long Rush: 39 vs. UVa, 2015

#10 WR Kenneth Walker III
Pass Receptions: 6 at Texas A&M, 2016
Receiving Yards: 115 at Texas A&M, 2016
Passing Tds: 2 vs. Arizona, 2016
Long: 63 at Oregon State, 2015

#11 TE Nate lese Receptions: 8 vs. Utah, 2016 Receiving Yards: 116 vs. Utah, 2016 TD Receptions: 2 vs. Utah, 2016 Long Reception: 50 vs. Utah, 2016

#12 QB Mike Fafaul Rushing Attempts: 6 vs. Utah, 2016 Rushing Yards: 23 vs. Utah, 2016 Rushing TDs: none Long: 15 vs. Utah, 2016 Pass Completions: 40 vs. Utah, 2016 Pass Attempts: 70 vs. Utah, 2016 Passing Yards: 464 vs. Utah, 2016 TD Passes: 5 vs. Utah, 2016 Long: 75 vs. Utah, 2016

#14 WR Theo Howard

Pass Receptions: 2 at ASU, 2016 Receiving Yards: 19 vs. Arizona, 2016 Passing Tds: 1 vs. Arizona, 2016 Long: 19 vs. Arizona, 2016

#20 RB Brandon Stephens Rushing Attempts: 11 vs. UNLV, 2016 Rushing Yards: 71 vs. UNLV, 2016 Rushing TDs: none Long: 22 vs. UNLV

#21 WR Mossi Johnson Pass Receptions: 5 vs. USC, 2014 Receiving Yards: 60 vs. USC, 2014 Passing Tds: 1, vs. UNLV, 2016; at Washington, 2014 Long: 29 vs. UNLV, 2016

#23 RB Nate Starks

Rushing Attempts: 17 vs. Arizona, 2016 Rushing Yards: 81 vs. BYU, 2015 Rushing TDs: 1, last v. Arizona, 2016 Long rush: 31 yds vs. BYU, 2016 Receptions: 3 at BYU, 2016 Recv. Yds: 29 vs. Nebraska, 2015

Rushing Attempts: 7 vs. UNLV, 2016 Rushing Yards: 28 vs. UNLV, 2016 Rushing TDs: none Long: 10 vs. UNLV, 2016

#81 TE Caleb Wilson Pass Receptions: 2 vs. Utah, 2016

Receiving Yards: 29 vs. Stanford, 2016 Passing Tds: none Long: 29 vs. Stanford, 2016

#82 WR Eldridge Massington
Pass Receptions: 5 v. Oregon, 2014
Receiving Yards: 80 at Arizona State, 2014
Passing Tds: 1, v. USC, 2014; v. Utah, 2014; at Arizona State, 2014
Long: 80 at Arizona State, 2014

#83 WR Alex Van Dyke

Pass Receptions: 1, last vs. Utah, 2016 Receiving Yards: 7, last vs. Utah, 2016 Passing Tds: none Long: 7 vs. Utah, 2016; at BYU, 2016; at Oregon State, 2015; at UNLV, 2015

#88 TE Austin Roberts

Pass Receptions: 5 at Texas A&M, 2016 Receiving Yards: 106 at ASU, 2016 Passing Tds: 1 vs. Utah, 2016 Long: 49 at ASU, 2016

PUNT RETURNS

#1 WR Ishmael Adams

Returns in game: 5 at Texas A&M, 2016 Yards: 62 vs Texas, 2014 Tds: none Long: 49 v. Arizona State, 2013

#3 DB Randall Goforth

Returns in game: 2 vs. Arizona, 2012 Yards: 48 vs. Arizona, 2012 Tds: none Long: 36 vs. Arizona, 2012

#6 DB Adarius Pickett Returns in game: 3, at ASU, 2016; vs. Arizona, 2016

Yards: 46 vs. Arizona, 2016 Tds: none Long: 35 vs. Utah, 2016

#7 WR Darren AndrewsReturns in a game: 2 vs. New Mexico State, 2013
Yards in a game: 24 vs. New Mexico State, 2013 Tds: none Long: 13 vs. New Mexico State, 2013

KICKOFF RETURNS

#1 WR Ishmael Adams

Returns in game: 5, last at Arizona State, 2014 Yards: 201 at Arizona State, 2014 Tds: 1 (100 yds) at Arizona State, 2014 Long: 100 yds at Arizona State, 2014

#3 DB Randall Goforth Returns in game: 1 at ASU, 2016; vs. Arizona, 2016 Yards: 50 vs. Arizona, 2016 Tds: none Long: 50 vs. Arizona, 2016

#7 WR Darren Andrews

Returns in a game: 1 at Oregon, 2013; vs. New Mexico State, 2013 Yards in a game: 16 vs. New Mexico State, 2013 Tds: none Long: 16 vs. New Mexico State, 2013

#21 WR Mossi Johnson Returns in a game: 2 v. Utah, 2014 Yards in a game: 67 at California, 2014 Tds: none Long: 67 at California, 2014

THE LAST TIME

Rushed for 100+ yards: Paul Perkins, 2015 vs. Washington State (121) QB rushed for 100+ yards: Brett Hundley, 2014 vs. Arizona (131) QB Rushed for 160+ yards: Brett Hundley, 2013 vs. Virginia Tech (161) Rushed for 200+ yards: Paul Perkins, 2015 vs. BYU (219) Rushed for 300+ yards: Maurice Drew, 2004 at Washington (322) Back-to-back games 100 yards rushing: Paul Perkins, 2015 at UNLV(151), BYU (219) Back-to-back games 100 yards rushing: Johnathan Franklin, 2012 at Rice, vs. Nebraska Had 30 rushing attempts: 30 by Johnathan Franklin, 2010 vs. Washington State Had 3 rushing touchdowns: 3, Soso Jamabo, 2016 vs. UNLV (all in first half) Had 4 rushing touchdowns: 4, Myles Jack vs. Washington, 2013 Had 5 rushing touchdowns: 5, Maurice Drew at Washington, 2004 Had run of 50+ yards: 82 by Paul Perkins, 2015 Colorado Had run of 60+ yards: 82 by Paul Perkins, 2015 Colorado Had run of 75+ yards: 82 by Paul Perkins, 2015 Colorado Had run of 55+ yards: 92 by Paul Perkins, 2015 Colorado Had run of 58+ yards: 92 by Paul Perkins, 2014 at Colorado Had run of 90+ yards: 92 by Paul Perkins, 2014 at Colorado Had run of 90+ yards: 92 by Paul Perkins, 2014 at Colorado Had run of yards: 92 by Paul Perkins, 2014 at Colorado Had run of yards: 92 by Paul Perkins, 2014 at Colorado Had multiple interceptions in same game: Randall Goforth (2) vs. UNLV, 2016 3+ interceptions: Sheldon Price (3) vs. Houston, 2012 Had 5+ tackles for loss: Takkarist McKinley,(5), vs. Utah, 2016 Had 4+ sacks: Brendon Ayanbadejo (4) vs. USC, 1998 Blocked a punt: Takkarist McKinley at UNLV, 2015 Blocked a punt: at Cal, 2012 (D. Jones, C. Marsh) Blocked a field goal: Eli Ankou, 2016 at BYU UCLA recorded a safety: at Washington State, 2012 (Anthony Barr) UCLA returned a fumble for a touchdown: Randall Goforth, at Virginia, 2014 Indiv. Scored 4+ TDs: 5 by Maurice Drew vs. Cal, 2005 (3 rush, 1 pass, 1 punt ret.) Indiv. kicked 60 yd. FG: 60 by Ka'imi Fairbairn v. Cal, 2015 Indiv. kicked 1ast-second FG to win game: Ka'imi Fairbairn vs. Wash. State, 2012 (33 yds) Indiv. made 4+ field goals in a game: 4 by Ka'imi Fairbairn vs. Wash. State, 2015 Indiv. made 5+ field goals in a game: 5 by Nate Fikse vs. Stanford, 2002 Indiv. made 5+ field goals in a game: 5 by Kai Forbath at Tennessee, 2009 Indiv. Returned Blocked FG for TD: Sheldon Price at Washington State, 2012 Indiv. Returned Blocked PAT for score: Bret Lockett vs. Fresno State, 2008 Indiv. Returned Blocked Punt for TD: Phillip Ruhl vs. Nevada, 2013 Indiv. Punted 10+ times: Aaron Perez, 10 vs. USC, 2008 UCLA did not punt in a game: 0, last vs. New Mexico State, 2013 Indiv. 5+ punts downed inside the 20: 6 by Matt Mengel vs. Arizona, 2014 Indiv. had 95+ yard intercept. ret: 96 by Ishmael Adams vs. Colorado, 2015 Indiv. had 3 or More Consecutive 300-Yd. Total Off. Games: Brett Hundley, 2012, '13'14 UCLA Recorded 10 or more sacks in game: 11 vs. BYU, 1993 Defensive Player Scored a TD playing offense: Kenny Clark, 3-yd pass from Rosen vs. Virginia, 2015 Scored 50+ points in one half: 1st half at Arizona, 2015 (42); 2nd half vs. Nevada, 2013 (41) Scored 50+ points in one half: 1st half at Arizona, 2015 (42); 2nd half vs. Nevada, 2013 (41) Scored 50+ points in one half: 1st half vs. Colorado, 1980 (56) Rallied from 20-point deficit: 2005 vs. Northwestern (0-22 in first quarter) Rallied to win from a fourth quarter double-digit deficit: 10-20 v. BYU, 2015 to 24-23 win Played a game in the snow: 2011 at Utah (31°); snow showers, 2013 at Utah (42°) Played a game in less than 30° temperature: 2012 at Washington State (27°) Played a game in less than 30° temperature: 2012 at Washington State; home-2012 vs. USC Played a game in 100° degree temperature: 2009 vs. Cal (100°) UCLA INDIVIDUAL PASSING Passed for 300+ yards: Mike Fafaul, 2016 Utah (464) Passed for 350+ yards: Mike Fafaul, 2016 Utah (464) Passed for 400+ yards: Mike Fafaul, 2016 Utah (464) Passed for 500+ yards: Drew Olson, 2005 vs. Arizona State (510) Passed for less than 100 yards: Brett Hundley, 2013 at Oregon (64) Had 30+ completions: Mike Fafaul, 2016 vs. Utah (40) Had 50+ attempts: Mike Fafaul, 2016 vs. Utah (70) Had 4 or more touchdown passes: Mike Fafaul vs. Utah, 2016 (5) Had four passes intercepted: Mike Fafaul, 2016 vs. Utah (4) Had 300 yards total offense: Mike Fafaul, 2016 vs. Utah (487) Had 400 yards total offense: Mike Fafaul, 2016 vs. Utah (487) Had 500 yards total offense: Mike Fafaul, 2016 vs. Utah (487) Had 500 yards total offense: Mike Fafaul, 2016 vs. Utah (487) Had 500 yards total offense: Drew Olson, 2005 vs. Arizona State (501) Had 500 yards total offense: Drew Olson, 2005 vs. Arizona State (501) Had 500 yards total offense: Drew Olson, 2005 vs. Arizona State (501) Had 50+ yard pass completion: 75 yds., M. Fafaul to J. Lasley, vs. Utah, 2016 Had 60+ yard pass completion: 75 yds., M. Fafaul to J. Lasley vs. Utah, 2016 Had 70+ yard pass completion: 75 yds., M. Fafaul to J. Lasley vs. Utah, 2016 Had 80+ yard pass completion: 80 yds., Brett Hundley to Jordan Payton vs. Ariz St., 2014 Had 90+ yard pass completion: 93 yds., Brett Hundley to Devin Fuller vs. Utah, 2014 Played a game in 100° degree temperature: 2009 vs. Cal (100°) OPPONENT TEAM Kick return for touchdown: Cory Butler-Byrd vs. Utah, 2016 (99 yds) Punt return for touchdown: Adoree' Jackson, at USC, 2015 (42 yds) Interception return for touchdown: A. Holder at Stanford, 2015 (31 yds) Scored on by a blocked punt (TD): Lawrence Timmons, Florida St., 2006 (25 yards) Scored on a fumble recovery (TD): Solomon Thomas vs. Stanford, 2016 (42 yards) Scored on a safety: Arizona State (2), 2015 Scored on a failed extra point attempt: none Scored on a failed extra point attempt: none Scored on a two-point conversion: Utah, 2016 50+ points scored: 52, Utah, 2016 Shutout at home: 2010 by Stanford (0-35) Shutout on road: 2011 at USC (0-50) Rushed for 300+ yards: Utah, 2016 (360) Rushed for less than 23 yards: at Arizona State, 2008 (21) Passed for less than 75 yards: at UNLV, 2015 (56) Had 500+ yards total offense: Utah, 2016 (539) Had 600+ yards total offense: Arizona State, 2014 (626) Had less than 150 yards total off: 121 by Arizona State, 2009 Had less than 150 yards total off: 122 by Arkansas, 1989 Had less than 150 yards total off: 42 by Arkansas, 1989 Forced UCLA to have more than 5 Turnovers: Notre Dame, 2007 (7) Intercepted five UCLA passes: Washington State, 2001 (5) OPPONENT INDIVIDUAL RUSHING UCLA INDIVIDUAL RECEIVING Had 100+ yards receiving: Jordan Lasley vs. Utah, 2016 (117) Had 100+ yards receiving by running back: Chris Markey vs. Arizona State, 2005 Had 150+ yards receiving: 152 by Jordan Payton vs. Washington State, 2014 Had 200+ yards receiving: 230 by Craig Bragg vs. Oregon, 2003 Back-to-back games 100+ yds receiving: Jordan Payton, 2015 -105 at Utah, 152 v. WSU Two players 100+ yds receiving in same game: N. lese (146), J. Lasley (117) vs. Utah, 2016 Three players 100+ yds receiving in same game: Marcedes Lewis(108), Joe Cowan (109), Chris Markey (120) vs. Arizona State, 2005 Markey (120) Vs. Arizona State, 2005 Caught at least 10 passes in game: Jordan Payton, 14 vs. Washington State, 2015 Caught more than 10 passes: 14 by Jordan Payton vs. Washington State, 2015 Had 80+ yard reception: 80 by Jordan Payton at Arizona State, 2014 Had 90+ yard reception: 93 by Devin Fuller vs. Utah, 2014 Had 3 touchdown catches: 3 by Marcedes Lewis vs. Arizona, 2004 Had 4 touchdown catches: 4 by J.J. Stokes vs. Washington, 1993 UCLA TEAM Kickoff Ret. for TD: Ishmael Adams at Arizona St., 2014 (100 yds) Punt Ret. for TD: Ishmael Adams at Arizona St., 2014 (100 yds) Punt Ret. for TD: Maurice Drew vs. California, 2005 (81 yds) Interception Return for TD: Ishmael Adams, 2015 (96 yds) Scored on a blocked punt (TD): Phillip Ruhl (block by Kene Orjioke) vs. Nevada, 2013 (4 yds) Scored on a blocked punt (TS): Phillip Ruhl (block by Kene Orjioke) vs. Nevada, 2013 (4 yds) Scored on a blocked punt (FD): Phillip Ruhl (block by Kene Orjioke) vs. Nevada, 2013 (4 yds) Scored on a blocked field goal: Sheldon Price at Wash. State, 2012 (88 yds) Scored on a blocked extra point attempt: Bret Lockett vs. Fresno State, 2008 60+ Points: 66 vs. Arizona, 2012 (66-10) 50+ Points: 56 at Arizona, 2015 (56-30) 30 or more points in a quarter: 30 at Washington State, 2012 Did not score in first half of game: 2016 at Washington State (0-10) Did not score in second half of game: 2014 vs. Stanford (0-10) Shutout of a team at home: Oregon, 2007 (16-0) Shutout of a team at home: Oregon, 2007 (16-0) Shutout of a team an oroad: at Oregon State, 2015 (41-0) Overtime Game: at Texas A&M (24-31 loss, 1 ot), 2016 Did not allow an opponent touchdown: 2015 at Utah (17-9) Did not score a touchdown vs. an opponents: 2011 at USC Scored on a two-point PAT: Austin Roberts pass from Josh Rosen at Texas A&M, 2016 300+ yards rushing: 331 vs. Kansas State, 2014 (39att/331) 400+ yards rushing: 331 vs. Kansas State, 2014 (39att/331) Less than 25 yards rushing: 1-1 at Arizona State, 2016 (23 att.);18 vs. Illinois, 2011 (30 att) 300+ yards passing: 464 vs. Utah, 2016 400+ yards passing: 464 vs. Utah, 2016 500+ yards passing: 464 vs. Utah, 2016 600+ yards passing: 464 vs. Utah, 2016 600+ yards passing: 464 vs. Utah, 2016 600+ yards total offense: 510 (46, 464) vs. Utah, 2016 600+ yards total offense: 510 (46, 464) vs. Utah, 2016 600+ yards total offense: 510 (46, 464) vs. Utah, 2016 600+ yards total offense: 510 (46, 464) vs. Utah, 2016 600+ yards total offense: 510 (46, 464) vs. Utah, 2016 OPPONENT INDIVIDUAL RUSHING Rushed for 100+ yards: Joe Williams, 2016 vs. Utah (332) Two Players Rushed for 100+ yards: N. Wilson (136) and J. Randall (128), at Arizona, 2015 Rushed for 200+ yards: Joe Williams, vs. Utah, 2016 (332) Rushed for 250+ yards: Joe Williams, Utah, 2016 (332) Had run of 50+ yards: Joe Williams, Utah, 2016 (555) Had run of 60+ yards: Joe Williams, Utah (64) Had run of 75+ yards: David Piland, Houston, 2012 (86) Had 35+ rushing attempts: T. Gaffney, Stanford, 2013 (36) Had 40+ rushing attempts: Jerome Harrison, Washington State, 2004 (42) Had four or more rushing touchdowns: Joe Williams, Utah, 2016 (4) OPPONENT INDIVIDUAL PASSING Passed for 400+ yards: Mike Bercovici, at Arizona State, 2014 (488) Had 30+ completions: Luke Falk, Wash. State, 2015 (38) Had 50+ attempts: Luke Falk, Wash. State, 2015 (53) Had 60+ attempts: David Piland, Houston (60) Completed a pass for 75+ yards:75 by Sean Mannion to Brandin Cooks, Oregon St, 2012 Had 4+ touchdown passes: Connor Halliday (5), at Washington State, 2012 Had more than 5 touchdown passes: Matt Barkley (6), at USC, 2011 Threw 5+ interceptions: Travis Wilson (6), at Utah, 2013 OPPONENT INDIVIDUAL RECEIVING Caught 10+ passes: Tim White at Arizona State, 2016 (11) Had multiple receivers catch 10+ passes: Tyler Lockett (13), Curry Sexton (10) vs. K State, 2014 Had 100+ yards receiving: Tim White, at Arizona State, 2016 (123) Multiple receivers with 100+ yds recving: Tyler Lockett (164) and Curry Sexton (104), vs. Kansas State, 2014 Had 150+ yards receiving: Tyler Lockett, Kansas State, 2014 (164) Had 200+ yards receiving: Marquise Lee at USC, 2011 (224) Had 3 or more TD catches: Juron Criner, at Arizona, 2011 (3) OPPONENT DEFENSE Had 15+ tackles: Butch Pau'u, at BYU 2016 (19) Had 3 or more interceptions: Kameron Jackson, at Cal, 2012 (3) Had 4 or more sacks: Nate Orchard, Utah, 2014 (4) Blocked a punt: Wash. State, 2015 Blocked a field goal: at Oregon State, 2011 OPPONENT MISCELLANEOUS Had 350 or more all-purpose yards: Christian McCaffrey, Stanford 2015 (369) Scored four touchdowns: Joe Williams, Utah, 2016, (4) Kicked 50+ yard field goal: V. D'Amato, Cal, 2013 (51) Made five or more field goals: USC, 2004 (5) Returned blocked field goal for score: Oregon State, 2002 Scored on blocked punt: Florida State, 2006 Returned fumble for score: Stanford, 2016 Returned interception for score: at Stanford, 2015 Recovered own offensive fumble for touchdown: at Houston, 2011 Blocked a PAT: Rice, 2012 UCLA INDIVIDUAL DEFENSE Had at least 15 tackles: 15 by Jaleel Wadood, 2016 Had more than 15 tackles: 18 by Jayon Brown, Colorado, 2015 Had at least 20 tackles: 20 by Reggie Carter at BYU, 2008 Had more than 20 tackles: 21 by Eric Turner vs. Oregon, 1989 Defensive lineman with more than 10 tackles: 11 by Kenny Clark, 2015 v. Nebraska

22

Uelo

2016 GAME RECAPS

GAME 1

#16 UCLA at Texas A&M - Sept. 3, 2016 at College Station, Texas

Scoring

UCLA 3 6 0 15 0--24 Texas A&M 0 10 14 0 Weather: Fair Skies (88°) / Attn.: 100,443

First Quarter

11:38 UCLA - Molson, JJ 38 yd field goal, 4-22 2:12

Second Quarter

11:33 UCLA - Molson 20 yd field goal, 12-93 4:46

7:26 TAM - Ford, Keith 7 yd run (Daniel LaCamera kick), 11-70 4:07 4:56 UCLA - Molson 23 yd field goal, 7-69 2:30

2:55 TAM - LaCamera 23 yd field goal, 7-62 2:01

Third Quarter

9:08 TAM - Knight, Trevor I yd run (LaCamera kick), II-87 4:10 3:53 TAM - Reynolds, Josh 40 yd pass from Knight (LaCamera kick), 5-74 2:23

Fourth Quarter

4:19 UCLA - Olorunfunmi, Bolu 9 yd run (Molson kick), 7-64 2:59 2:39 UCLA - Walker, Kenneth 62 yd pass from Rosen, Josh (Roberts, Austin pass from Rosen), 3-77 1:03

Overtime

TAM - Knight I yd run (LaCamera kick), 8-25 0:00

UCLA		TAMU
28	First Downs	23
40/125	Carries/Net Yards Rushing	41/203
343	Net Yards Passing	239
26/47/3	Pass Comp/Att/Int	22/42/1
87/468	Total Plays/Total Yards	83/442
2/0	Fumbles/Fumbles Lost	1/1
4/17	Penalties	6/67
33:18	Time of Possession	26:42
5/18	Third Down Conversion/ Att	4/15
0/0	Sacks/Yds	5/39
4/6	Red Zone	4/5

Top Individuals

Rushing - Jamabo (U) 23-91, Olorunfunmi (U) 7-48, Adams (U) 2-4, Rosen 8-(-18); Williams (T) 15-94, Ford (T) 14-65; Receiving - Walker (U) 5-115, Robertts (U) 5-61, Jamabo (U) 5-41, Massington (U) 4-47, Andrews (U) 3-41; Kirk (T) 8-58, Reynolds (T) 4-78; Passing - Rosen (U) 26-46-3-343-1; Knight (T) 22-42-1-239-1; Tackles - Goodman (U) 8, Brown (U) 7, Young (U) 7; Interceptions - Pickett (U); Evans (T)-2, Willis (T).



COLLEGE STATION, Texas (AP) Trevor Knight threw for 239 vards and a touchdown and ran for two more scores, including one in overtime to lead Texas A&M to a 31-24 victory over No. 16 UCLA on Saturday.

The Aggies had a fourth-and-1 from the 1 in overtime when Knight waltzed into the end zone for the score in the opener

for both teams.

Texas A&M sealed the victory when Justin Evans knocked down Josh Rosen's pass at the goal line on fourth down

Rosen threw three interceptions while working under heavy pressure from a defense led by Myles Garrett.

The Aggies looked to have this one wrapped up when they led by 15 in the fourth quarter after scoring two third-quarter touchdowns.

But UCLA's offense got going after that, scoring twice in two minutes with the second one coming on a 62yard pass by Rosen to Kenneth Walker to cut it to 2. A 2-point conversion pass from Rosen to Austin Roberts after that TD tied it with 2:39 remaining.

The Bruins were driving again after a third straight punt by A&M when Evans intercepted Rosen's pass for the second time to give A&M a chance to win it in regulation.

But Knight's pass was knocked down in the end zone to send the game into overtime.

GAME 2

UNLV at UCLA - Sept. 10, 2016 at Rose Bowl

Scoring

UNLV 7 7 Ω --21 UCLA 7 21 0 14 --42 Weather: Light Haze (84°) / Attn.: 63,712

First Ouarter

8:21 UCLA - Jamabo, Soso 3 yd run (Molson, JJ kick), 14-71 5:40 2:15 LV - Thomas, Lexington 12 yd run (Pantels, Evan kick), 12-70 5:59

Second Quarter

12:45 UCLA - Jamabo 23 yd run (Molson kick), 9-66 4:16 8:04 UCLA - Johnson, Mossi 29 yd pass from Rosen, Josh (Molson kick), 7-75 3:12

3:49 - UCLA - Jamabo, Soso 7 yd run (Molson kick), 6-21 2:52 0:37 LV - Stevenson, Mekhi 14 yd pass from Stanton, Johnny (Pantels kick), 10-76 3:07

Third Quarter

5:13 LV - Stanton 11 yd run (Pantels kick), 11-60 4:52

Fourth Quarter

11:39 UCLA - Olorunfunmi, Bolu I yd run (Molson kick), 10-73 3:00 4:54 UCLA - Rosen, I yd run (Strauch, Andrew kick), 13-88 5:43

UCLA		UNLV
30	First Downs	18
40/219	Carries/Net Yards Rushing	35/175
280	Net Yards Passing	328
24/39/0	Pass Comp/Att/Int	11/28/2
79/499	Total Plays/Total Yards	63/328
1/1	Fumbles/Fumbles Lost	0/0
9/74	Penalties	7/70
33:38	Time of Possession	26:22
8/13	Third Down Conversion/ Att	8/15
1/8	Sacks/Yds	1/8
5/6	Red Zone	3/3

Top Individuals

. Rushing - Jamabo (U) 11-90, Stephens (U) 11-71, Starks, J. (U) 7-28, Olorunfunmi (U) 7-20, Adams (U) 1-7, Rosen 3-3; Thomas (LV) 19-112, Stanton (LV) 10-46; Receiving - Adams (U) 4-41, Lasley (U) 3-61, Massington (U) 3-29, Andrews (U) 3-28, Taua (U) 2-16, Johnson, M. (U) 1-29, Jamabo (U) 1-22; Boyd (LV) 5-84, Woods, Jr. (LV) 3-30; Passing - Rosen (U) 23-38-0-267-1, Fafaul (U) 1-1-0-13-0; Stanton (LV) 11-28-2-153-1; Tackles - Ankou (U) 8, Brown (U) 7, Young (U) 7; Interceptions - Goforth (U)-2.



PASADENA, Calif. (AP)- Josh Rosen threw for 267 yards and Soso Jamabo rushed for three touchdowns as the UCLA defeated UNLV at the Rose Bowl.

The Bruins scored a pair of fourth quarter touchdowns to secure a 21-point lead after UNLV had reduced UCLA's cushion to seven points, 28-21, midway through the third quarter.

Rosen, UCLA's sophomore quar-

terback, completed 23 of 38 passes in the team's second game of the season. He threw one touchdown pass and added a score on the ground.

The Bruins totaled 219 yards on the ground. Jamabo registered 90 yards on 11 carries, as all three of his touchdown runs came in the first half. Brandon Stephens finished with 71 yards on 11 attempts.

"It's good to get a win," UCLA head coach Jim Mora said. "That was a hard-fought game against a really worthy opponent. That's a [UNLV] team that has made a lot of improvement in a year...'

UCLA never trailed and led by as many as 21 points late in the second guarter. UCLA secured a 28-7 lead with 3:49 to play before half on a 7-yard carry by Jamabo.

UNLV responded with a touchdown in the final minute of the second quarter, cutting UCLA's advantage to 28-14. The Rebels reduced the Bruins' cushion to 28-21 with 5:13 left in the third after Stanton's 11-yard touchdown carry. UCLA's Bolu Olorunfunmi helped the Bruins push their lead back to 14 points, 35-21, with a one-yard carry at the 11:39 mark in the fourth quarter. UCLA pushed its margin back to 21 points, as Rosen kept the ball for a one-yard touchdown carry with 5:57 to play to cap the Bruins' 88-yard, 13-play drive.

GAME 3

UCLA at BYU - Sept. 17, 2016 at Provo, Utah

Scoring

UCLA 0 10 7 0 --17 BYU 0 0 Weather: Partly Cloudy (65°) / Attn.: 62,904

First Quarter

no scoring
Second Quarter

12:50 UCLA - Griffin, Cameron 6 yd pass from Rosen, Josh (Molson, JJ kick), 12-80 5:41

6:57 UCLA - Molson 24 yd field goal, 6-32 1:54

Third Ouarter

7:24 UCLA - Andrews 33 yd pass from Rosen (Molson kick), 10-76

3:07 BYU - Williams, Jamaal I yd run (Almond, Rhett kick), 10-75 4:17

Fourth Quarter 0:37 BYU - Kurtz, Nick 23 yd pass from Hill, Taysom (Almond kick),

UCLA		BYU
18	First Downs	19
34/50	Carries/Net Yards Rushing	25/23
307	Net Yards Passing	250
26/40/1	Pass Comp/Att/Int	26/49/1
74/357	Total Plays/Total Yards	74/273
1/0	Fumbles/Fumbles Lost	1/0
5/49	Penalties	2/15
32:02	Time of Possession	27:58
6/17	Third Down Conversion/ Att	7/18
4/26	Sacks/Yds	1/8
2/2	Red Zone	1/1

Top Individuals

Rushing - N. Starks (U) 15-39, Olorunfunmi (U) 8-15, Stephens (U) 5-4, Starks, J. (U) 2-1, Rosen 1-(-8); Williams (B) 14-28; Receiving -Andrews (U) 4-91, Lasley (U) 4-21, N. Starks (U) 3-16, lese (U) 2-34, Adams (U) 2-32, Massington (U) 2-27, M. Johnson (U) 2-26, Walker (U) 2-25, Griffin (U) 2-18; Kurtz (B) 8-83, Laulu-Pututau (B) 6-51; Passing - Rosen (U) 26-40-1-307-2; Hill (B) 26-48-1-250-1; Tackles - Brown (U) 9, Young (U) 7; Interceptions - Pickett (U), Warner (B).



PROVO, Utah (AP)- Josh Rosen threw for 307 yards and two touchdowns as UCLA suffocated BYU 17-14 on Saturday night.

Defenses controlled most of the night, but UCLA was able to hold BYU to 273 yards, including 23 on the ground (fewest since 2008 against Arizona State). The Cougars were held to negative rushing yards until late in the third quarter and 91 of those offensive

yards came on their final possession.

Rosen, who registered his eighth career 300-yard passing day, completed a handful of big passing plays, including a 33-yard touchdown to Darren Andrews and a short scoring toss to fullback Cameron Griffin which opened the scoring. Andrews finished with four catches for 91 yards for the game. Jordan Lasley was also on the receiving end of four of Rosen's tosses for 21 yards.

BYU quarterback Taysom Hill finished with 250 passing vards, one touchdown one interception and was sacked four times (Jayon Brown, Kenny Young, Takkarist McKinlev, Rick Wade).

UCLA gave up 378 rushing yards and five rushing touchdowns in the first two games, but held running back Jamaal Williams to 28 vards and shut down the mobile Hill. The Bruins also blanketed the Cougar receivers, giving Hill few options in the pass game.

Nate Starks made his first start of the season and finished with 39 yards rushing on a career-high 15 carries.

The win marked the 28th straight victory overall for the Bruins in a game in which they have held the opponent to less than 20 points and the 47th straight such victory in the regular season. UCLA owns a 14-2 record in the month of September under Coach Mora.

The Bruins begin Pac-12 play against No. 7 Stanford next Saturday.

2016 GAME RECAPS

GAME 4

#7 Stanford at UCLA - Sept. 24, 2016 at Rose Bowl

Scoring

Stanford 3 0 3 16 --22 UCLA 7 3 0 3

Weather: Light Haze (88°) / Attn.: 70,833

First Quarter

9:05 Stan - Ukropina, Conrad 37 yd field goal, 10-50 5:51

0:18 UCLA - lese, Nate 10 yd pass from Rosen, Josh (Molson, JJ kick), 6-26 3:03

Second Quarter

2:01 UCLA - Molson 27 yd field goal, 13-70 5:02

Third Quarter

3:10 Stan - Ukropina 37 field goal, 7-50 2:56

Fourth Quarter

10:55 Stan - Ukropina 44 field goal, 9-31 4:33

6:32 UCLA - Molson 35 field goal, 9-57 4:23 0:24 Stan - Arcega-Whiteside, JJ 8 yd pass from Burns, Ryan (Ukropina

kick), 10-70 1:41

0:00 Stan - Thomas, Solomon 42 yd fumble recovery (no kick)

UCLA		Stanford
16	First Downs	20
33/77	Carries/Net Yards Rushing	37/207
248	Net Yards Passing	143
18/27/0	Pass Comp/Att/Int	14/28/1
60/325	Total Plays/Total Yards	65/350
2/1	Fumbles/Fumbles Lost	1/1
5/45	Penalties	6/35
27:25	Time of Possession	32:35
7/15	Third Down Conversion/ Att	6/13
2/10	Sacks/Yds	3/21
3/3	Red Zone	3/3

Top Individuals

Rushing - Olorunfunmi (U)11-51, Starks, N. (U) 10-24, Jamabo (U) 7-17, Rosen 4-(-19); McCaffrey (S) 26-138, Love (S) 5-51; Receiving - lese (U) 5-89. Walker (U) 2-38. Andrews (U) 2-33. Adams (U) 2-24. Lasley (U) 2-16, Massington (U) 2-8, Wilson, C. (U) 1-29; Irwin (S) 7-81, Arcega-Whiteside (S) 3-29; Passing - Rosen (U) 18-27-0-248-1; Burns (S) 13-25-1-137-1, Chryst (S) 1-2-0-6-0; Tackles - Brown (U) 10, Wadood (U) 10, Young (U) 6; Interceptions - Young (U).



PASADENA, Calif. (AP) -- UCLA contained Christian McCaffrey, kept Stanford's offense out of the end zone and generated just enough points to lead the Pac-12 champions until the Cardinal's final drive.

J.J. Arcega-Whiteside caught an 8-yard touchdown pass from Ryan Burns with 24 seconds to play, and No. 7 Stanford rallied

for its ninth consecutive victory over the Bruins, 22-13. McCaffrey rushed for 138 yards for the Cardinal, but they struggled on offense for 3 1/2 quarters. Stanford got the ball back with 2:05 left and coolly put together a 70-yard drive capped by Burns' fade to Arcega-Whiteside, who got one foot in bounds on an acrobatic play. Solomon Thomas then returned Josh Rosen's fumble 42 yards for a touchdown on the game's final play, punctuating the heartbreak for a lively Rose Bowl crowd. Even with that TD, Stanford had its lowest-scoring performance since the 2015 season opener.

"That's about as difficult as it gets," said UCLA coach Jim Mora. "It stings when you lose like that, and played so courageously on defense, and done such a great job against a really good team, and they make the play. Doesn't matter who you play. Losing like that is

Rosen passed for 248 yards for the Bruins, hitting Nate lese for his only touchdown in the first half. He got the Bruins to midfield in the final seconds, but couldn't reach field goal range before fumbling on a sack from behind.

GAME 5

Arizona at UCLA - Oct.1, 2016 at Rose Bowl

Scoring

Arizona 0 3 14 --24 UCLA 14 0 10 21 --45 Weather: Partly Cloudy (74°) / Attn.: 68,013

First Quarter

11:07 Ariz - Samajie, Grant 12 yd pass from Dawkins, Brandon (Pollack,

Josh kick), 5-79 1:36 9:18 UCLA - Starks, Nate 2 yd run (Molson, JJ kick), 5-40 1:39 0:00 UCLA - Walker, Kenneth 62 yd pass from Rosen, Josh (Molson kick), I-62 0:14

Second Quarter

no scoring

Third Quarter

12:38 UCLA - Howard, Theo 19 yd pass from Rosen (Molson kick), 6-65 2:22

9:12 UCLA - Molson 39 yd field goal, 4-8 2:03 2:53 Ariz - Pollack 20 yd field goal, 15-87 6:10

Fourth Ouarter

14:15 UCLA - Rosen I yd run (Molson kick), 9-68 3:34 11:04 Ariz - Brown, Shun 31 yd pass from Tate, Khalil (Pollack kick),

9-80 3:07

8:37 UCLA - Walker 29 yd pass from Rosen (Molson kick), 5-45 2:17 3:30 UCLA - Andrews, Darren 26 yd run (Molson kick), 7-96 3:40 0:38 Ariz - Denson, Cam 13 yd pass from Tate (Pollack kick), 9-76 2:47

UCLA		Arizona
20	First Downs	22
32/125	Carries/Net Yards Rushing	49/242
350	Net Yards Passing	145
20/37/0	Pass Comp/Att/Int	13/31/0
69/475	Total Plays/Total Yards	80/387
0/0	Fumbles/Fumbles Lost	1/0
5/60	Penalties	5/40
28:28	Time of Possession	31:32
4/12	Third Down Conversion/ Att	4/17
2/13	Sacks/Yds	0/0
3/4	Red Zone	3/3

Top Individuals

Rushing - Starks, N. (U) 17-80, Andrews (U) 1-26, Adams (U) 1-14, Olorunfunmi (U) 3-9, Walker (U) 1-8, Rosen (U) 2-1, Jamabo (U) 6-(-12); Tate (A) 15-79, Johnson (A) 16-77; Receiving - Andrews (U) 9-108, Walker (U) 4-114, Adams (U) 2-11, Massington (U) 1-37; Brown (A) 4-50, Griffey (A) 2-38; Passing - Rosen (U) 20-37-0-350-3; Dawkins (A) 8-17-0-73-1, Tate (S) 5-9-0-72-2; Tackles - Young (U) 12, Brown (U) 11, Goforth (U) 7; Interceptions - none.



PASADENA, CALIF. (AP) -UCLA coach Jim Mora challenged his offense at halftime, asking them to play at the same level shown on defense and special teams through the first 30 minutes.

The Bruins responded, with Josh Rosen throwing two of his three touchdowns and rushing for one touchdown,

and UCLA pulled away from Arizona.

Rosen was 20 of 37 for 350 yards, Kenneth Walker had four catches for 114 yards with a pair of touchdowns and Darren Andrews added 108 yards receiving and a 26-vard TD run.

"If we could just find a way to put it together as a football team we could be pretty darn dynamic, and that's the challenge," Mora said. "I think it's pretty evident we can play some really good defense. We can play some good special teams. We can play some good offense. We just got to do it all at the same time."

UCLA wide receiver Theo Howard caught his first career touchdown early in the third quarter, providing the spark Mora was looking for with a 19-yard catch-andrun where he shook an Arizona defensive back and sprinted up the far sideline.

After last week's last-second loss to Stanford, the Bruins got everything they needed to remain in the Pac-12 South race. Utah lost at California and Arizona State was pummeled at Southern California, leaving surprising Colorado as the only team in the division unbeaten in conference play.

GAME 6

UCLA at Arizona State - Oct. 8, 2016 at Tempe, Ariz.

Scoring

UCLA 0 3 --20 Arizona State 3 0 17 3 --23

Weather: Mostly Clear (90°) / Attn.: 48,509

First Ouarter 7:54 ASU - Gonzalez, Zane 35 yd field goal, 4-6 1:22

Second Quarter 14:56 UCLA - Molson, JJ 38 yd field goal, 8-34 3:13

Third Quarter

12:10 ASU - Gonzalez 23 yd field goal, 4- (-1) 1:41

8:29 ASU - Richard, Demario 5 yd run (Gonzalez kick)7-57 1:55

6:02 UCLA - Molson 19 yd field goal, 7-73 2:27

3:08 UCLA - Lasley, Jordan 52 yd pass from Rosen, Josh (Molson kick)

0:00 ASU - Harry, N'Keal 14 yd pass from White, Brady (Gonzalez kick) 7-75 3:08

Fourth Quarter

12:28 ASU - Gonzalez 46 yd field goal, 4-4 1:23

11:10 UCLA - lese 18 yd pass from Rosen (Molson kick) 6-75 1:18

UCLA		Arizona State
18	First Downs	15
23/-1	Carries/Net Yards Rushing	34/79
444	Net Yards Passing	196
27/54/3	Pass Comp/Att/Int	20/39/3
77/443	Total Plays/Total Yards	73/275
4/1	Fumbles/Fumbles Lost	3/1
5/50	Penalties	5/64
30:34	Time of Possession	29:20
5/19	Third Down Conversion/ Att	4/17
1/4	Sacks/Yds	5/29
3/3	Red Zone	4/5

Top Individuals

Rushing - Starks, N. (U) 14-31, Jamabo (U) 3-9, Rosen (U) 4-(-31), Fafaul (U) 2-(-10); Ricahrd (A) 15-62, Ballage (A) 12-24; Receiving - Jamabo (U) 4-85, Lasley (U) 4-76, lese (U) 4-60, Andrews (U) 4-22, Roberts (U) 3-106, Massington (U) 3-58; White (A) 11-123, Harry (A) 3-38; Passing - Rosen (U) 24-43-1-400-2; Fafaul (U) 3-11-2-44-0; White, B. (A) 19-36-1-179-1; Tackles - Brown (U) 9, Young (U) 6; Interceptions - Moreau (U), Pickett (U), Hayes (A), Ball (A), Robinson (A).



TEMPE, Ariz. (AP) - Zane Gonzalez kicked three field goals to become the NCAA's alltime leader and Arizona State grinded out a 23-20 victory over UCLA Saturday night. Gonzalez converted the 89th successful field goal attempt of his career and his third of the game provided the winning margin.

UCLA quarterback Josh Rosen suffered a pair of injuries in the game, both of which forced him from the contest but rallied to throw for a career-best 400 yards, tied for the fifth-best single game mark in school history.

Gonzalez hit from 35, 23 and 46 yards to reach 89 career field goals, passing Florida State's Dustin Hopkins, who had 88 from 2009-12. Arizona State needed all of those after struggling offensively. UCLA had a strong defensive game, holding the high-scoring Sun Devils to 275 total yards. Offensively, the Bruins had four turnovers and missed on two scoring opportunities in the first half, when JJ Molson failed to convert a pair of field goal attempts

Rosen left in the first half with a leg injury, but returned in the third quarter to throw scoring passes to Jordan Lasley (52 yards) and Nate lese (18 yards). The sophomore was unable to come back after injuring his right shoulder on a hard hit in the fourth quarter. He connected on 24-of-43 passing attempts with an interception.

The Bruins could not muster a rushing attack against the active ASU defense, finishing with minus-1 yard rushing on 23 carries.

2016 GAME RECAPS

GAME 7

UCLA at Washington State - Oct. 15, 2016 at Pullman, Wash.

Scoring

UCLA 0 0 7 --21 Wash. State 3 7 14 3 --27 Weather: Rain (49°) / Attn.: 29,310

First Quarter

6:58 WSU - Powelll, Erik 36 yd field goal, 8-23 2:13

Second Ouarter

4:15 WSU - Wicks, Gerard 1 yd run (Powell kick), 18-91 7:08

Third Ouarter

10:41 UCLA - Andrews, Darren 22 yd pass from Fafaul, Mike (Strauch kick), 3-25 1:13

7:39 WSU - Wicks I yd run (Powell kick) 7-61 2:54

1:35 WSU - Morrow, Jamal (Powell kick), 9-57 3:54

Fourth Quarter

11:37 UCLA - Lasley, Jordan 5 yd pass from Fafaul (Molson kick), 15-75 4:58

5:09 WSU - Powell 36 yd field goal, 15-57 6:28

3:17 UCLA - Andrews 4 yd pass from Fafaul (Molson kick), 6-63 1:46

UCLA		WSU
18	First Downs	25
25/43	Carries/Net Yards Rushing	35/95
258	Net Yards Passing	261
24/40/2	Pass Comp/Att/Int	28/48/1
65/301	Total Plays/Total Yards	83/356
5/2	Fumbles/Fumbles Lost	1/1
7/69	Penalties	8/60
26:08	Time of Possession	33:52
6/13	Third Down Conversion/ Att	6/17
3/12	Sacks/Yds	0/0
2/2	Red Zone	5/6

Top Individuals

. Rushing - Olorunfunmi (U)10-22, Starks, N. (U) 10-7 Jamabo (U) 2-12, Rosen 2-2); Morrow (W) 8-51, Williams (W) 9-28, Wicks (W) 9-24; Receiving - Andrews (U) 8-116, Lasley (U) 4-46, Massington (U) 2-27, Walker (U) 2-20, lese (U) 2-16, Adams (U) 2-15 lese; Cracraft (W) 6-74, Marks (W) 6-36; Passing - Fafaul (U) 24-40-2-258-3; Falk (W) 28-48-1-261-0; Tackles - Brown (U) 10, Dickerson (U) 7 McKinley (U) 6, Young (U) 6; Interceptions - Brown (U), Pippins (W), White (W).



PULLMAN, Wash. (AP) -- Over the past three weeks. Washington State has defeated Oregon, Stanford and UCLA. The Cougars holding on for a 27-21 win over the Bruins, who played without injured quarterback Josh Rosen on Saturday night before a Homecoming crowd which was pelted by rain throughout the contest.

Gerald Wicks' first touchdown late in the second quarter gave the Cougars a 10-0 lead going into the break. The Bruins answered with the first score of the second half on a 22-yard scoring strike from Mike Fafaul to Darren Andrews. The score coming after a fumble by WSU quarterback Luke Falk.

Wicks' second 1-yard plunge pushed the lead to 17-7 and Jamal Morrow added a 3-vard TD run late in the third as the Cougars upped their advantage to 24-7. The Bruins rallied in the fourth quarter. Fafaul led a 15-play, 75-yard drive which culminated on a five-yard scoring pass to Jordan Lasley. WSU answered with its own 15-play drive for a field goal with 5:09 to go. The Bruins were not done and went 63 yards on six plays for a second touchdown pass to Andrews, who finished with 116 receiving yards on the night.

UCLA forced the Cougars to punt on the next possession and took over at their own 30 with 2:47 to play. Fafaul connected with Lasley on the first play of that drive, but he fumbled and WSU took over. The Bruin defense forced another punt, but Fafaul's final pass was intercepted.

Falk failed to throw a touchdown pass for the first time in his career and was intercepted in the end zone in the first half by Javon Brown, UCLA saw its defense give up more than 24 points in regulation for the first time this season.

GAME 8

No. 19 Utah at UCLA - Oct. 22, 2016 at Rose Bowl

Scoring

Utah 14 13 18 --52 7 Wash. State 21 0 14 10 --45 Weather: Clear (84°) / Attn.: 66,243

First Ouarter

14:48 Utah - Butler-Byrd, Cory 99 yd kickoff return (Phillips, Andy kick) 11:38 Utah - Williams, Joe 3 yd run (Phillips kick), 4-59 1:47 9:48 UCLA - Olorunfunmi, Bolu II yd pass Fafaul, Mke (Strauch,

Andrew kick), 10-71 1:45 6:08 UCLA - lese, Nate 13 yd pass from Fafaul (Strauch kick), 7-76 1:31 4:39 UCLA - Olorunfunmi 7 yd run (Strauch kick), 3-14 0:41

Second Quarter 13:56 Utah - Phillips 45 yd field goal, 6-22 2:35 6:55 Utah - Williams, J. 43 yd run (Phillips kick), 3-52 1:21 0:00 Utah - Phillips 45 yd field goal, 4-1 0:52

Third Quarter

13:30 UCLA - lese 50 yd pass from Fafaul (Strauch kick), 6-75 1:30 9:18 Utah - Williams, Troy 2 yd run (Simpkins, Demari pass from Williams, T.), 9-78 4:05

9:01 UCLA - Lasley, Jordan 75-yd pass from Fafaul (Strauch kick), 2-75 0:17 1:39 Utah - Phillips 46 yd field goal, 6-20 2:35

0:49 Utah - Williams, J. 64 yd run (Phillips kick), I-64 0:11

Fourth Quarter

13:44 UCLA - Strauch 39 yd field goal, 8-43 1:59

10:28 Utah - Williams, J. 55 yd run (Phillips kick), 1-55 0:11

4:38 UCLA - Roberts, Austin 13 pass from Fafaul (Strauch kick), 3-35 0:27

UCLA		Utah
29	First Downs	20
16/46	Carries/Net Yards Rushing	49/360
464	Net Yards Passing	179
40/70/4	Pass Comp/Att/Int	12/24/1
87/510	Total Plays/Total Yards	73/539
1/1	Fumbles/Fumbles Lost	3/1
3/35	Penalties	9/103
23:49	Time of Possession	36:11
6/15	Third Down Conversion/ Att	3/15
5/17	Sacks/Yds	2/11
4/5	Red Zone	3/4

Top Individuals

Rushing - Olorunfunmi (U)9-24, Fafaul (U) 6-23; WIlliams, J. (Ut) 29-332; Receiving - lese (U) 8-146, Lasley (U) 7-117, Adams (U) 5-29, Olorunfunmi (U) 5-22, Andrews (U) 4-46, Massington (U) 3-52; Butler-Byrd (Ut) 5-67; Passing - Fafaul (U) 40-70-4-464-5; Williams, T. (Ut) 12-24-1-179-0; Tackles - Wadood(U) 15, Brown(U) 9; Interceptions - Allen (Ut) 2, Fogal (Ut) 2, Brown (U),



PASADENA, Calif. (AP) -- Five years after Utah running back Joe Williams and UCLA quarterback Mike Fafaul left Fork Union Military Academy together, they both posted record-breaking performances. Williams rushed for a schoolrecord 332 yards and four touchdowns, and No. 19 Utah held off UCLA. He broke off TD

runs of 3, 43, 64 and 55 yards in the game.

Fafaul made his own history, setting UCLA records for pass attempts (70) and completions (40) while throwing for 464 yards, third most in school annals.

The former walk-on, who started for the second straight game in place of the injured Josh Rosen, had five touchdown passes and four interceptions for the Bruins while posting the third-biggest passing performance in UCLA history, trailing only 500-yard games by Cade McNown and Drew Olson.

Senior defensive end Takkarist McKinley stood out for the Bruin defense. He recorded six tackles, three sacks, 5.0 tackles for loss, two pass defenses, a forced fumble and a fumble recovery. His sack and quarterback strip fumble recovery gave UCLA the ball at the Utah 14-yard line. Three plays later the Bruins were in the end zone with a 21-14 lead.

Tight end Nate lese was on the receiving end of eight balls from Fafaul for a total of 146 vards and two scores. lese consistently broke tackles on his career-high catches and found the end zone on plays that covered 50 and 13 yards.

2016 UCLA Football UCLA Combined Team Statistics (as of Oct 22, 2016) All games

Date Opponent Sep 03, 201 at Texas A&M Sep 10, 201 UNLV Sep 17, 201 at BYU * Sep 24, 201 #7 STANFORD	Score Att. L 24-31 100443 W 42-21 63712 W 17-14 62904 L 13-22 70833	Record: Overall All games 3-5 Conference 1-4 Non-Conference 2-1	Home Away Neutral 2-2 1-3 0-0 1-2 0-2 0-0 1-0 1-1 0-0
* Oct 01, 201 ARIZONA * Oct 08, 201 at Arizona State * Oct 15, 201 at Washington State * Oct 22, 201 #19 UTAH	W 45-24 68013 L 20-23 48509 L 21-27 29310 L 45-52 66243	Team Statistics FIRST DOWNS Rushing Passing Penalty	UCLA OPP 177 162 42 65 118 81 17 16
Rushing gp-gs att gain loss Jamabo, Soso 7-3 53 232 26 Olorunfunmi, Bolu 7-1 55 199 10 Starks, Nate 6-4 66 212 31 Stephens, Brandon 4-0 16 75 0 Adams, Ishmael 7-2 7 30 0 Starks, Jalen 3-0 9 35 6 Andrews, Darren 8-3 1 26 0 Fafaul, Mike 7-2 10 38 23 Walker, Kenneth 8-7 1 8 0 Total 8 243 890 206 Opponents 8 305 1536 152	net avg td lg avg/g 206 3.9 3 31 29.4 189 3.4 3 32 27.0 181 2.7 1 29 30.2 75 4.7 0 22 18.8 30 4.3 0 14 4.3 29 3.2 0 10 9.7 26 26.0 1 26 3.2 15 1.5 0 15 2.1 8 8.0 0 8 1.0 684 2.8 10 32 85.5 1384 4.5 15 64 173.0	RUSHING YARDAGE Rushing Attempts Average Per Rush Average Per Game TDs Rushing PASSING YARDAGE Comp-Att-Int Average Per Pass Average Per Catch Average Per Game TDs Passing TOTAL OFFENSE Average Per Play	177 10 684 1384 243 305 2.8 4.5 85.5 173.0 10 15 2694 1566 205-355-13 146-289-9 7.6 5.4 13.1 10.7 336.8 195.8 18 8 3378 2950 5.6 5.0
Passing gp-gs efficcomp-att-effication Rosen, Josh 6-6 138.90 137-231 Fafaul, Mike 7-2 117.90 68-122-effication TEAM 4-0 0.00 0-2-0 Total 8 130.90 205-355-effication Opponents 8 98.94 146-289	-5 59.3 1915 10 66 319.2 8 55.7 779 8 75 111.3 0.0 0 0 0 0.0 13 57.7 2694 18 75 336.8	Average Per Game KICK RETURNS: #-Yards PUNT RETURNS: #-Yards INT RETURNS: #-Yards FUMBLES-LOST PENALTIES-Yards PUNTS-AVG	
Receiving gp-gs no. yds avg Andrews, Darren 8-3 37 485 13.1 Lasley, Jordan 7-0 25 348 13.9 lese, Nate 7-7 23 371 16.1 Walker, Kenneth 8-7 21 358 17.0 Massington, Eldridg 8-6 20 285 14.2 Adams, Ishmael 7-2 18 162 9.0 Jamabo, Soso 7-3 13 190 14.6 Roberts, Austin 8-3 12 194 16.2 Olorunfunni, Bolu 7-1 7 30 4.3	3 35 60.6 3 75 49.7 4 50 53.0 3 62 44.8 2 0 37 35.6 0 0 27 23.1 0 0 66 27.1 2 1 49 24.2 3 1 11 4.3	TIME OF POSSESSION/C 3RD-DOWN Conversions 4TH-DOWN Conversions Interceptions no. Pickett, Adarius 3 Goforth, Randall 2 Brown, Jayon 2 Young, Kenny 1 Moreau, Fabian 1	
Wilson, Caleb 8-0 6 74 12.3 Howard, Theo 5-1 5 50 10.0 Starks, Nate 6-4 5 26 5.2 Johnson, Mossi 5-0 3 55 18.3 Van Dyke, Alex 7-0 3 19 6.3 Griffin, Cameron 7-1 2 18 9.0 Total 8 205 2694 13.1 Opponents 8 146 1566 10.7	0 1 19 10.0 2 0 15 4.3 3 1 29 11.0 3 0 7 2.7 0 1 12 2.6 18 75336.8	Kent, Austin 39 1 Searl, Adam 3 1	ds avg lg tb fc i2050+ blk 50 38.7 61 1 20 11 6 0 21 40.3 44 0 2 1 0 0 93 46.5 51 0 0 0 1 0 yds avg td lg 45 3.2 0 16
Field Goals fg pct. 01-19 20-29 Molson, JJ 9-14 64.3 1-1 4-4 Strauch, Andrew 1-1 100. 0-0 0-0	30-39 40-49 50-99 lg blk 4-6 0-3 0-0 39 0 1-1 0-0 0-0 39 0	Pickett, Adarius 7 Goforth, Randall 2 Johnson, Mossi 1 Total 24 Opponents 11	78 11.1 0 35 9 4.5 0 9 1 1.0 0 1 133 5.5 0 35 67 6.1 0 17
	rcv pass dxp saf pts 46 24 24 18 18	Kick Returns no. Adams, Ishmael 18 Goforth, Randall 2 lese, Nate 1 Wilson, Caleb 1 Total 22 Opponents 28	yds avg td lg 399 22.2 0 52 65 32.5 0 50 2 2.0 0 2 7 7.0 0 7 473 21.5 0 52 694 24.8 1 99
Rosen, Josh 2 Strauch, Andrew - 1-1 8-8	- 1-1	Andrews, Darr 8 26 Jamabo, Soso 7 206 lese, Nate 7 0 Walker, Kenn 8 8	rcv pr kr ir total avg/g 162 45 399 0 636 90.9 485 0 0 0 511 63.9 190 0 0 0 396 56.6 371 0 2 0 373 53.3 358 0 0 0 366 45.8 694 133 473 98 4082 510.2 566 67 694 88 3799 474.9
Score by Quarters 1st 2nd 3rd 4t UCLA 52 43 48 86 Opponents 37 37 83 50	h <u>от Total</u> 4 0 227	Rosen, Josh Fafaul, Mike 7 Jamabo, Soso 7 Olorunfunmi, Bolu 7 Starks, Nate 6 Total 8	ays rush pass total avg/g 253 -72 1915 1843 307.2 132 15 779 794 113.4 53 206 0 206 29.4 55 189 0 189 27.0 66 181 0 181 30.2 598 684 2694 3378 422.2 594 1384 1566 2950 368.8

2016 UCLA Football UCLA Overall Team Statistics (as of Oct 22, 2016) All games

Team Statistics	UCLA	OPP
SCORING	227	214
Points Per Game	28.4	26.8
Points Off Turnovers	74	70
FIRST DOWNS	177	162
Rushing	42	65
Passing	118	81
Penalty	17	16
RUSHING YARDAGE	684	1384
Yards gained rushing	890	1536
Yards lost rushing	206	152
Rushing Attempts	243	305
Average Per Rush	2.8	4.5
Average Per Game	85.5	173.0
TDs Rushing	10	173.0
PASSING YARDAGE	2694	1566
Comp-Att-Int	205-355-13	146-289-9
Average Per Pass	7.6	5.4
Average Per Catch	13.1	10.7
Average Per Game	336.8	195.8
TDs Passing	18	8
TOTAL OFFENSE	3378	2950
Total Plays	598	594
Average Per Play	5.6	5.0
Average Per Game	422.2	368.8
KICK RETURNS: #-Yards	22-473	28-694
PUNT RETURNS: #-Yards	24-133	11-67
INT RETURNS: #-Yards	9-98	13-88
KICK RETURN AVERAGE	21.5	24.8
PUNT RETURN AVERAGE	5.5	6.1
INT RETURN AVERAGE	10.9	6.8
FUMBLES-LOST	16-6	11-5
PENALTIES-Yards	43-399	48-454
Average Per Game	49.9	56.8
PUNTS-Yards	44-1722	52-2237
Average Per Punt	39.1	43.0
Net punt average	37.2	40.1
KICKOFFS-Yards	46-2857	42-2566
Average Per Kick	62.1	61.1
Net kick average	38.9	38.5
TIME OF POSSESSION/Game	29:26	30:34
3RD-DOWN Conversions	47/122	41/126
		33%
3rd-Down Pct	39%	
4TH-DOWN Conversions	5/10	7/12
4th-Down Pct	50%	58%
SACKS BY-Yards	18-90	17-116
MISC YARDS	0	3
TOUCHDOWNS SCORED	28	25
FIELD GOALS-ATTEMPTS	10-15	13-16
ON-SIDE KICKS	0-0	0-1
RED-ZONE SCORES	(25-30) 83%	(26-30) 87%
RED-ZONE TOUCHDOWNS	(17-30) 57%	(17-30) 57%
PAT-ATTEMPTS	(27-27) 100%	(23-23) 100%
ATTENDANCE	268801	241166
Games/Avg Per Game	4/67200	4/60292
Neutral Site Games		0/0

Score by Quarters	1st	2nd	3rd	4th	ОТ	Total
UCLA	52	43	48	84	0	227
Opponents	37	37	83	50	7	214

2016 UCLA Football UCLA Overall Individual Statistics (as of Oct 22, 2016) All games

Rushing g	gp-gs a	tt gain loss	net avg td lg avg/g	Punt Returns	no.	yds avg td lg
Jamabo, Soso	7-3 5			Adams, Ishmael	14	45 3.2 0 16
Olorunfunmi, Bolu	7-1 5			Pickett, Adarius	7	7811.1 0 35
Starks, Nate	6-4 6	6 212 31	181 2.7 1 29 30.2	Goforth, Randall	2	9 4.5 0 9
Stephens, Brandon	4-0 1	6 75 0	75 4.7 0 22 18.8	Johnson, Mossi	1	1 1.0 0 1
Adams, Ishmael	7-2	7 30 0	30 4.3 0 14 4.3	Total	24	133 5.5 0 35
Starks, Jalen	3-0	9 35 6	29 3.2 0 10 9.7	Opponents	11	67 6.1 0 17
Andrews, Darren	8-3	1 26 0	2626.0 1 26 3.2			
Fafaul, Mike	7-2 1	0 38 23	15 1.5 0 15 2.1	Interceptions	no.	yds avg td lg
Walker, Kenneth	8-7	1 8 0	8 8.0 0 8 1.0	Pickett, Adarius	3	0 0.0 0
TEAM	4-0	3 0 3	-3 -1.0 0 0 -0.8	Goforth, Randall	2	4924.5 0 52
Rosen, Josh	6-6 2	2 35 107	-72 -3.3 <u>2</u> 12 -12.0	Brown, Jayon	2	9 4.5 0 9
Total	8 24	3 890 206	684 2.8 10 32 85.5	Young, Kenny	1	4040.0 0 40
Opponents	8 30	5 1536 152	1384 4.5 15 64173.0	Moreau, Fabian	1	0 0.0 0
				Total	9	9810.9 0 52
Passing g	gp-gs e	effic comp-at		Opponents	13	88 6.8 0 37
Rosen, Josh	6-6138	3.90 137-231	1-5 59.3 1915 10 66319.2			
Fafaul, Mike	7-2117	.90 68-122	2-8 55.7 779 8 75111.3	Kick Returns	no.	yds avg td lg
TEAM		0.00 0-2-0		Adams, Ishmael	18	399 22.2 0 52
Total	8130	0.90205-355	5-1357.7 2694 18 75336.8	Goforth, Randall	2	65 32.5 0 50
Opponents	8 98	3.94 146-289	9-9 50.5 1566 8 43195.8	Wilson, Caleb	1	7 7.0 0 7
				Iese, Nate	1	2 2.0 0 2
Receiving g	gp-gs no		0 0 0	Total	22	473 21.5 0 52
Andrews, Darren	8-3 3			Opponents	28	69424.8 1 99
Lasley, Jordan	7-0 2					
lese, Nate	7-7 2			Fumble Returns	no.	yds avg td lg
Walker, Kenneth	8-7 2			Total	0	0 0.0 0
Massington, Eldrid	8-6 2			Opponents	1	4242.0 1 42
Adams, Ishmael	7-2 1					
Jamabo, Soso	7-3 1					
Roberts, Austin	8-3 1					
Olorunfunmi, Bolu		7 30 4.				
Wilson, Caleb		6 74 12.				
Howard, Theo		5 50 10.				
Starks, Nate		5 26 5				
Johnson, Mossi	5-0	3 55 18.				
Van Dyke, Alex		3 19 6.				
Griffin, Cameron		2 18 9.0				
Taua, Ainuu		2 16 8.0				
Stephens, Brandon		2 0 0.0				
Sochowski, Brad	2-0	1 13 13.				
Total		5 2694 13.				
Opponents	o 14	6 1566 10.	7 8 43195.8			

2016 UCLA Football UCLA Overall Individual Statistics (as of Oct 22, 2016) All games

				PAT	Γ		
Scoring	td	fg	kick	rush	rcv pass	dx sa	f pts
Molson, JJ	-	9-14	19-19	-			46
Olorunfunmi, Bolu	4	-	-	-			- 24
lese, Nate	4	-	-	-			- 24
Andrews, Darren	4	-	-	-			- 24
Lasley, Jordan	3	-	-	-			- 18
Walker, Kenneth	3	-	-	-			- 18
Jamabo, Soso	3	-	-	-			- 18
Rosen, Josh	2	-	-	-	- 1-1		· 12
Strauch, Andrew	-	1-1	8-8	-			- 11
Roberts, Austin	1	-	-	-	1 -		. 8
Griffin, Cameron	1	-	-	-			. 6
Starks, Nate	1	-	-	-			. 6
Howard, Theo	1	-	-	-			. 6
Johnson, Mossi	1	-	-	-		-	<u> 6</u>
Total	28	10-15	27-27	-	1 1-1		227
Opponents	25	13-16	23-23	-	1 1-1		214

Total Offense	gι	olays	rush	pass	total	avg/g
Rosen, Josh	6	253	-72	1915	1843	307.2
Fafaul, Mike	7	132	15	779	794	113.4
Jamabo, Soso	7	53	206	0	206	29.4
Olorunfunmi, Bolu	7	55	189	0	189	27.0
Starks, Nate	6	66	181	0	181	30.2
Stephens, Brandon	4	16	75	0	75	18.8
Adams, Ishmael	7	7	30	0	30	4.3
Starks, Jalen	3	9	29	0	29	9.7
Andrews, Darren	8	1	26	0	26	3.2
Walker, Kenneth	8	1	8	0	8	1.0
TEAM	4	5	-3	0	-3	-0.8
Total	8	598	684	2694	3378	422.2
Opponents	8	594	1384	1566	2950	368.8

Field Goals	fg	pct.	01-19	20-29	30-39	40-49	50-99	lg l	<u>əlk</u>
Molson, JJ	9-14	64.3	1-1	4-4	4-6	0-3	0-0	39	0
Strauch, Andrew	1-1	100.	0-0	0-0	1-1	0-0	0-0	39	0

FG Sequence	UCLA	Opponents
Texas A&M	(38),(20),(23),48	38,(23)
UNLV	-	-
BYU	(24),38	55
STANFORD	(27),(35)	(37),(37),(44)
ARIZONA	36,(39)	(20)
Arizona State	46,(38),49,(19)	(35),(23),(46)
Washington State	-	(36),(36)
UTAH	(39)	44,(45),(45),(46)

Punting	no.	yds	avg	lg	tb	fc	i205	50+	blk
Kent, Austin	39	150	38.7	61	1	20	11	6	0
Searl, Adam	3	121	40.3	44	0	2	1	0	0
Flintoft, Stefan	2	93	46.5	51	0	0	0	1	0
Total	44	172	39.1	61	1	22	12	7	0
Opponents	52	223	43.0	59	1	8	20	9	0
Kickoffs	no.	yds	avg	tb	ob	reti	n n	et y	dln
Molson, JJ	45	279	62.2	15	3				
Strauch, Andrew	1	60	60.0	0	0				
Total	46	285	62.1	15	3	24.8	338	.9	26
Opponents	42	256	61.1	19	2	21.	538	.5	26

Numbers in (parentheses) indicate field goal was made.

2016 UCLA Football UCLA Overall Individual Statistics (as of Oct 22, 2016) All games

All Purpose	g	rush	rcv	pr	kr	ir	total avg/g	g
Adams, Ishm	7	30	162	45	399	0	636 90.9	9
Andrews, Dar	8	26	485	0	0	0	511 63.9	9
Jamabo, Sos	7	206	190	0	0	0	396 56.6	ó
lese, Nate	7	0	371	0	2	0	373 53.3	3
Walker, Kenn	8	8	358	0	0	0	366 45.8	3
Lasley, Jorda	7	0	348	0	0	0	348 49.7	7
Massington,	8	0	285	0	0	0	285 35.6	5
Olorunfunmi,	7	189	30	0	0	0	219 31.3	3
Starks, Nate	6	181	26	0	0	0	207 34.5	5
Roberts, Aust	8	0	194	0	0	0	194 24.2	2
Goforth, Ran	7	0	0	9	65	49	123 17. <i>6</i>	5
Wilson, Caleb	8	0	74	0	7	0	81 10.1	1
Pickett, Adari	8	0	0	78	0	0	78 9.8	3
Stephens, Br	4	75	0	0	0	0	75 18.8	3
Johnson, Mo	5	0	55	1	0	0	56 11.2	2
Howard, The	5	0	50	0	0	0	50 10.0)
Young, Kenn	8	0	0	0	0	40	40 5.0)
Starks, Jalen	3	29	0	0	0	0	29 9.7	7
Van Dyke, Al	7	0	19	0	0	0	19 2.7	7
Griffin, Came	7	0	18	0	0	0	18 2. <i>6</i>	5
Taua, Ainuu	6	0	16	0	0	0	16 2.7	7
Fafaul, Mike	7	15	0	0	0	0	15 2.1	1
Sochowski, B	2	0	13	0	0	0	13 6.5	5
Brown, Jayon	8	0	0	0	0	9	9 1.1	1
TEAM	4	-3	0	0	0	0	-3 -0.8	3
Rosen, Josh	6	-72	0	0	0	0	-72 -12.0)
Total	8	684	2694	133	473	98	4082510.2	2
Opponents	8	1384	1566	67	694	88	3799474.9)

2016 UCLA Football UCLA Overall Defensive Statistics (as of Oct 22, 2016) All games

				Ta	ickles		Sacks	Pass d	efense		Fumbles		blkd	
##	Defensive Leaders	gp-gs	ua	а	tot	tfl/yds	no-yds	int-yds	brup	qbh	rcv-yds	ff	kick	saf
12	Brown, Jayon	8-8	45	27	72	4.5-11	2.5-10	2-9	4	1				
42	Young, Kenny	8-8	34	25	59	5.5-24	4.0-21	1-40	2		2-0			
2	Wadood, Jaleel	7-7	28	16	44	2.0-7			4					
98	McKinley, Takkarist	7-7	27	6	33	14.0-46	7.0-34		4		1-0	2		
0B	Goforth, Randall	7-7	21	10	31	3.0-9		2-49	5			1		
91	Tuioti-Mariner, Jaco	8-6	15	13	28	2.0-10	2.0-10			1	1-0			
99	Dickerson, Matt	8-7	8	19	27	1.5-1								
0D	Pickett, Adarius	8-4	19	4	23			3-0	3		1-0			
21	Goodman, Tahaan	8-2	16	6	22				3			2		
96	Ankou, Eli	6-4	11	11	22								1	
47	Vanderdoes, Eddie	8-8	8	13	21	0.5-1	0.5-1							
10	Moreau, Fabian	8-8	15	6	21	1.0-1		1-0	9			1		
4	Judge, Cameron	7-2	11	5	16	1.5-3								
22	Meadors, Nate	6-5	12	3	15				5					
19	Woods, Josh	7-3	8	4	12									
90	Wade, Rick	8-0	8	2	10	3.0-17	1.0-13							
75	Tagaloa, Boss	8-0	2	8	10									
44	Savaiinaea, Isaako	7-0	4	5	9	0.5-1								
18	Spencer, Octavius	7-0	3	5	8				1					
0F	·	8-1	7	1	8				1			1		
2E	Lockett, Will	7-0	6		6									
52		7-1	3	2	5	0.5-1								
0E	Johnson, John	6-1	3	1	4	1.0-1								
1B	Lucier-South, K	8-0	3	1	4	1.0-3			1					
15	Burton, Brandon	6-0	3		3									
58	Hollins, Deon	6-0	2	1	3	1.5-2	1.0-1		1					
24	Dawson, Charles	8-0	1	2	3									
25	Fisher, Denzel	7-0	1	1	2									
11	lese, Nate	7-7	2		2									
94	Terry, Nick	6-0	2		2				1					
33	Luther, Dylan	5-0	1		1									
17	Molson, JJ	8-0	1		1									
23	Starks, Nate	6-4	1		1									
45	Gentosi, Giovanni	4-1		1	1									
	Barnes, Krys	7-0		1	1					Ì				
	Kent, Austin	7-0	1		1									
	Lasley, Jordan	7-0	1		1					i		Ė		
69	Toran, Najee	8-7	1	•	1		•	•			•			
4A	Chambers, Josh	1-0	1	•	1	· i					•	•		
40	Griffin, Cameron	7-1		1	1	i i		•	•		•			
2H		1-0		1	1	1	•	•	•	•	•			
	Fafaul, Mike	7-2	1	'	1	1	•		•			•		
9	Jamabo, Soso	7-2	1	•	1			•			•			•
,	Total	8	337	201	538	43-138	18-90	9-98	44	2	5-0	7	1	•
	Opponents	8	359	144	503	54-196	17-116	13-88	45	10	6-42	7		
	Орропона	ا ت	557	177	505	34 170	17 110	15-00	73	10	0-42	′	•	•

2016 UCLA Football UCLA Team Game-by-Game (as of Oct 22, 2016) All games

TEAM STATISTICS

			Rushir	ng	Receiving			Passing			Kick Returns			Pur	tot		
Date	Opponent	no.	yds	td Ig	no.	yds	td lo	cmp-att-int	yds	td Ig	no.	yds	td Ig	no.	yds	td Ig	off
Sep 03	at Texas A&M	40	125	1 32	26	343	1 62	26-47-3	343	1 62	2	33	0 17	5	32	0 16	468
Sep 10	UNLV	40	219	5 31	24	280	1 29	24-39-0	280	1 29	4	109	0 38	2	-1	0 1	499
Sep 17	at BYU	34	50	0 15	26	307	2 35	26-40-1	307	2 35	1	5	0 5	4	5	0 6	357
Sep 24	STANFORD	33	77	0 23	18	248	1 29	18-27-0	248	1 29	2	36	0 19	1	1	0 1	325
Oct 01	ARIZONA	32	125	3 29	20	350	3 62	20-37-0	350	3 62	4	111	0 52	4	47	0 33	475
Oct 08	at Arizona State	23	-1	0 11	27	444	2 66	27-54-3	444	2 66	1	15	0 15	4	6	0 9	443
Oct 15	at Washington State	25	43	0 12	24	258	3 30	24-40-2	258	3 30	4	60	0 24	1	0	0 0	301
Oct 22	UTAH	16	46	1 15	40	464	5 75	40-71-4	464	5 75	4	104	0 30	3	43	0 35	510
UCLA		243	684	10 32	205	2694	18 75	205-355-1	2694	18 75	22 4	473	0 52	24	133	0 35	3378
		305	1384	15 64	146	1566	8 43	146-289-9	1566	8 43	28 (694	1 99	11	67	0 17	2950

Games played: 8
Avg per rush: 2.8
Avg per catch: 13.1
Pass efficiency: 130.90
Kick ret avg: 21.5
Punt ret avg: 5.5
All purpose avg/game: 510.2
Total offense avg/gm: 422.2

0 0		Ta	ckles		Sacks	Fur	mble	Pass [Defen	se	blkd	PAT At	temp	ots		off	
Date Opponent	ua	а	total	tfl-yds	no-yds	ff	fr-yds	int-yds	qbh	brup	kick	kick r	ush	rcv	saf	t/o	pts
Sep 0 at Texas A&M	41	38	79	2.0-6	0.0-0	1	1-0	1-0	1	5	0	1-1	0	1	0	6	24
Sep 1 UNLV	38	24	62	1.0-8	1.0-8	0	0-0	2-49	0	5	0	6-6	0	0	0	14	42
Sep 1 at BYU	42	12	54	6.0-30	4.0-26	1	0-0	1-0	1	9	1	2-2	0	0	0	6	17
Sep 2 STANFORD	40	20	60	4.0-12	2.0-10	1	1-0	1-40	0	8	0	1-1	0	0	0	20	13
Oct 01 ARIZONA	44	37	81	5.0-21	2.0-13	1	0-0	0-0	0	7	0	6-6	0	0	0	0	45
Oct 08 at Arizona State	40	18	58	7.0-16	1.0-4	0	1-0	2-0	0	3	0	2-2	0	0	0	0	20
Oct 15 at Washington State	40	30	70	7.0-16	3.0-12	0	1-0	1-0	0	2	0	3-3	0	0	0	14	21
Oct 22 UTAH	52	22	74	11.0-29	5.0-17	3	1-0	1-9	0	5	0	6-6	0	0	0	14	45
UCLA	337	201	538	43.0-138	18.0-90	7	5-0	9-98	2	44	1	27-27	0	1	0	74	227
	359	144	503	54.0-196	17.0-116	7	6-42	13-88	10	45	0	23-23	0	1	0	70	214

				Pur	nting					Field	Goals		Ki	ckoffs		
Date Opponent	no.	yds	avg	long	blkd	tb	fc	50+	i20	md-att	long blkd	no.	yds	avg	tb	ob
Sep 0 at Texas A&M	6	260	43.3	55	0	0	4	2	2	3-4	38 0	6	378	63.0	0	0
Sep 1 UNLV	2	88	44.0	47	0	0	0	0	1	0-0	0 0	7	431	61.6	1	1
Sep 1 at BYU	8	348	43.5	53	0	0	3	2	2	1-2	24 0	4	260	65.0	4	0
Sep 2 STANFORD	5	215	43.0	48	0	1	2	0	1	2-2	35 0	4	199	49.8	0	1
Oct 01 ARIZONA	5	169	33.8	40	0	0	4	0	1	1-2	39 0	8	510	63.8	3	0
Oct 08 at Arizona State	8	291	36.4	52	0	0	7	1	2	2-4	38 0	5	322	64.4	3	0
Oct 15 at Washington State	5	137	27.4	61	0	0	0	1	2	0-0	0 0	4	257	64.2	2	0
Oct 22 UTAH	5	214	42.8	51	0	0	2	1	1	1-1	39 0	8	500	62.5	2	1
UCLA	44	1722	39.1	61	0	1	22	7	12	10-15	39 0	46	2857	62.1	15	3
	52	2237	43.0	59	0	1	8	9	20	13-16	46 1	42	2566	61.1	19	2

INDIVIDUAL GAME HIGHS

Rushes	23	Jamabo, Soso at Texas A&M (Sep 03, 2016)
Yards Rushing	91	Jamabo, Soso at Texas A&M (Sep 03, 2016)
TD Rushes	3	Jamabo, Soso vs UNLV (Sep 10, 2016)
Long Rush	32	Olorunfunmi, Bolu at Texas A&M (Sep 03, 2016)
Pass attempts	70	Fafaul, Mike vs UTAH (Oct 22, 2016)
Pass completions	40	Fafaul, Mike vs UTAH (Oct 22, 2016)
Yards Passing	464	Fafaul, Mike vs UTAH (Oct 22, 2016)
TD Passes	5	Fafaul, Mike vs UTAH (Oct 22, 2016)
Long Pass	75	Fafaul, Mike vs UTAH (Oct 22, 2016)
Receptions	9	Andrews, Darren vs ARIZONA (Oct 01, 2016)
Yards Receiving	146	lese, Nate vs UTAH (Oct 22, 2016)
TD Receptions	2	Walker, Kenneth vs ARIZONA (Oct 01, 2016)
	2	Andrews, Darren at Washington State (Oct 15, 2016)
	2	lese, Nate vs UTAH (Oct 22, 2016)
Long Reception	75	Lasley, Jordan vs UTAH (Oct 22, 2016)
Field Goals	3	Molson, JJ at Texas A&M (Sep 03, 2016)
Long Field Goal	39	Molson, JJ vs ARIZONA (Oct 01, 2016)
	39	Strauch, Andrew vs UTAH (Oct 22, 2016)
Punts	8	Kent, Austin at BYU (Sep 17, 2016)
	8	Kent, Austin at Arizona State (Oct 08, 2016)
Punting Avg	46.5	Flintoft, Stefan vs UTAH (Oct 22, 2016)
Long Punt	61	Kent, Austin at Washington State (Oct 15, 2016)
Punts inside 20	2	Kent, Austin at Texas A&M (Sep 03, 2016)
	2	Kent, Austin at BYU (Sep 17, 2016)
	2	Kent, Austin at Arizona State (Oct 08, 2016)
	2	Kent, Austin at Washington State (Oct 15, 2016)
Long Punt Return	35	Pickett, Adarius vs UTAH (Oct 22, 2016)
Long Kickoff Return	52	Adams, Ishmael vs ARIZONA (Oct 01, 2016)
Tackles	15	Wadood, Jaleel vs UTAH (Oct 22, 2016)
Sacks	3.0	McKinley, Takkarist vs UTAH (Oct 22, 2016)
Tackles For Loss	5.0	McKinley, Takkarist vs UTAH (Oct 22, 2016)
Interceptions	2	Goforth, Randall vs UNLV (Sep 10, 2016)

TEAM GAME HIGHS

Rushes	40	at Texas A&M (Sep 03, 2016)
	40	vs UNLV (Sep 10, 2016)
Yards Rushing	219	vs UNLV (Sep 10, 2016)
Yards Per Rush	5.5	vs UNLV (Sep 10, 2016)
TD Rushes	5	vs UNLV (Sep 10, 2016)
Pass attempts	71	vs UTAH (Oct 22, 2016)
Pass completions	40	vs UTAH (Oct 22, 2016)
Yards Passing	464	vs UTAH (Oct 22, 2016)
Yards Per Pass	9.5	vs ARIZONA (Oct 01, 2016)
TD Passes	5	vs UTAH (Oct 22, 2016)
Total Plays	87	at Texas A&M (Sep 03, 2016)
	87	vs UTAH (Oct 22, 2016)
Total Offense	510	vs UTAH (Oct 22, 2016)
Yards Per Play	6.9	vs ARIZONA (Oct 01, 2016)
Points	45	vs ARIZONA (Oct 01, 2016)
	45	vs UTAH (Oct 22, 2016)
Sacks By	5	vs UTAH (Oct 22, 2016)
First Downs	30	vs UNLV (Sep 10, 2016)
Penalties	9	vs UNLV (Sep 10, 2016)
Penalty Yards	74	vs UNLV (Sep 10, 2016)
Turnovers	5	vs UTAH (Oct 22, 2016)
Interceptions By	2	vs UNLV (Sep 10, 2016)
	2	at Arizona State (Oct 08, 2016)
Punts	8	at BYU (Sep 17, 2016)
	8	at Arizona State (Oct 08, 2016)
Punting Avg	44.0	vs UNLV (Sep 10, 2016)
Long Punt	61	at Washington State (Oct 15, 2016)
Punts inside 20	2	at Texas A&M (Sep 03, 2016)
	2	at BYU (Sep 17, 2016)
	2	at Arizona State (Oct 08, 2016)
	2	at Washington State (Oct 15, 2016)
Long Punt Return	35	vs UTAH (Oct 22, 2016)

OPPONENT INDIVIDUAL GAME HIGHS

Yards Rushing 332 Williams, Joe, vs UTAH (Oct 22, 2016) Long Rush 64 Williams, Joe, vs UTAH (Oct 22, 2016) Long Rush 64 HILL, Taysom, at BYU (Sep 17, 2016) Pass attempts 48 HILL, Taysom, at BYU (Sep 17, 2016) Pass completions 28 Falk, Luke, at Washington State (Oct 15, 2016) Yards Passing 261 Falk, Luke, at Washington State (Oct 15, 2016) TD Passes 2 Tate, K., vs ARIZONA (Oct 01, 2016) Long Pass 43 Williams, Troy, vs UTAH (Oct 22, 2016) Receptions 11 White, Tim, at Arizona State (Oct 08, 2016) Yards Receiving 123 White, Tim, at Arizona State (Oct 08, 2016) Yards Receptions 1 Josh Reynolds, at Texas A&M (Sep 03, 2016) TD Receptions 1 STEVENSON, M., vs UNLV (Sep 10, 2016) 1 STEVENSON, M., vs UNLV (Sep 10, 2016) 1 Brown, S., vs ARIZONA (Oct 01, 2016) 1 Brown, S., vs ARIZONA (Oct 01, 2016) 1 Brown, S., vs ARIZONA (Oct 01, 2016) 2 Grant, S., vs ARIZONA (Oct 01, 2016) 3 Harry, N'Keal, at Arizon	Rushes	29	Williams, Joe, vs UTAH (Oct 22, 2016)
TD Rushes			
Long Rush	•		
Pass attempts 48 HILL, Taysom, at BYU (Sep 17, 2016) Pass completions 28 Falk, Luke, at Washington State (Oct 15, 2016) Yards Passing 261 Falk, Luke, at Washington State (Oct 15, 2016) TD Passes 2 Tate, K., vs ARIZONA (Oct 01, 2016) Long Pass 43 Williams, Troy, vs UTAH (Oct 22, 2016) Receptions 11 White, Tim, at Arizona State (Oct 08, 2016) Yards Receiving 123 White, Tim, at Arizona State (Oct 08, 2016) TD Receptions 1 Josh Reynolds, at Texas A&M (Sep 03, 2016) TD Receptions 1 STEVENSON, M., vs UNLV (Sep 10, 2016) 1 KURTZ, Nick, at BYU (Sep 17, 2016) 1 AWhiteside, JJ, vs STANFORD (Sep 24, 2016) 1 Brown, S., vs ARIZONA (Oct 01, 2016) 1 Denson, C., vs ARIZONA (Oct 01, 2016) 1 Denson, C., vs ARIZONA (Oct 01, 2016) 2 Harry, N'Keal, at Arizona State (Oct 08, 2016) 3 Butler-Byrd, C., vs UTAH (Oct 22, 2016) 4 Gonzalez, Zane, at Arizona State (Oct 08, 2016) 5 Gonzalez, Zane, at Arizona State (Oct 08, 2016) 6<		64	
A8 Falk, Luke, at Washington State (Oct 15, 2016) Pass completions 28 Falk, Luke, at Washington State (Oct 15, 2016) Yards Passing 261 Falk, Luke, at Washington State (Oct 15, 2016) TD Passes 2 Tate, K., vs ARIZONA (Oct 01, 2016) Long Pass 43 Williams, Troy, vs UTAH (Oct 22, 2016) Receptions 11 White, Tim, at Arizona State (Oct 08, 2016) Yards Receiving 123 White, Tim, at Arizona State (Oct 08, 2016) TD Receptions 1 Josh Reynolds, at Texas A&M (Sep 03, 2016) 1 STEVENSON, M., vs UNLV (Sep 10, 2016) 1 AWhiteside, JJ, vs STANFORD (Sep 24, 2016) 1 Brown, S., vs ARIZONA (Oct 01, 2016) 1 Brown, S., vs ARIZONA (Oct 01, 2016) 1 Harry, N'Keal, at Arizona State (Oct 08, 2016) 1 Harry, N'Keal, at Arizona State (Oct 08, 2016) 1 Butler-Byrd, C., vs UTAH (Oct 22, 2016) 1 Gonzalez, Zane, at Arizona State (Oct 08, 2016) 2 SPHIlips, Andy, vs UTAH (Oct 22, 2016) 3 Phillips, Andy, vs UTAH (Oct 22, 2016) 4 Phillips, Andy, vs UTAH (Oct 22			·
Pass completions 28 Falk, Luke, at Washington State (Oct 15, 2016) Yards Passing 261 Falk, Luke, at Washington State (Oct 15, 2016) TD Passes 2 Tate, K., vs ARIZONA (Oct 01, 2016) Long Pass 43 Williams, Troy, vs UTAH (Oct 22, 2016) Receptions 11 White, Tim, at Arizona State (Oct 08, 2016) Yards Receiving 123 White, Tim, at Arizona State (Oct 08, 2016) TD Receptions 1 Josh Reynolds, at Texas A&M (Sep 03, 2016) 1 STEVENSON, M., vs UNLV (Sep 10, 2016) 1 KURTZ, Nick, at BYU (Sep 17, 2016) 1 AWhiteside, JJ, vs STANFORD (Sep 24, 2016) 1 Brown, S., vs ARIZONA (Oct 01, 2016) 1 Brown, S., vs ARIZONA (Oct 01, 2016) 1 Grant, S., vs ARIZONA (Oct 01, 2016) 1 Harry, N'Keal, at Arizona State (Oct 08, 2016) 1 Harry, N'Keal, at Arizona State (Oct 08, 2016) 1 Harry, N'Keal, at Arizona State (Oct 08, 2016) 2 Brillips, Andy, vs UTAH (Oct 22, 2016) 2 Gonzalez, Zane, at Arizona State (Oct 08, 2016) 3 Phillips, Andy, vs UTAH (Oct 22, 2016)<	·		-
Yards Passing 261 Falk, Luke, at Washington State (Oct 15, 2016) TD Passes 2 Tate, K., vs ARIZONA (Oct 01, 2016) Long Pass 43 Williams, Troy, vs UTAH (Oct 22, 2016) Receptions 11 White, Tim, at Arizona State (Oct 08, 2016) Yards Receiving 123 White, Tim, at Arizona State (Oct 08, 2016) TD Receptions 1 Josh Reynolds, at Texas A&M (Sep 03, 2016) 1 KURTZ, Nick, at BYU (Sep 10, 2016) 1 KURTZ, Nick, at BYU (Sep 17, 2016) 1 AWhiteside, JJ, vs STANFORD (Sep 24, 2016) 1 Brown, S., vs ARIZONA (Oct 01, 2016) 1 Denson, C., vs ARIZONA (Oct 01, 2016) 1 Grant, S., vs ARIZONA (Oct 01, 2016) 1 Harry, N'Keal, at Arizona State (Oct 08, 2016) 1 Harry, N'Keal, at Arizona State (Oct 08, 2016) 2 Butler-Byrd, C., vs UTAH (Oct 22, 2016) 3 Gonzalez, Zane, at Arizona State (Oct 08, 2016) 4 Phillips, Andy, vs UTAH (Oct 22, 2016) 4 Gonzalez, Zane, at Arizona State (Oct 08, 2016) 4 Phillips, Andy, vs UTAH (Oct 22, 2016) 4	Pass completions	28	· · · · · · · · · · · · · · · · · · ·
Long Pass	·	261	g · · · · · · · · · · · · · · · · · · ·
Receptions	TD Passes	2	Tate, K., vs ARIZONA (Oct 01, 2016)
Receptions 11 White, Tim, at Arizona State (Oct 08, 2016) Yards Receiving 123 White, Tim, at Arizona State (Oct 08, 2016) TD Receptions 1 Josh Reynolds, at Texas A&M (Sep 03, 2016) 1 STEVENSON, M., vs UNLV (Sep 10, 2016) 1 KURTZ, Nick, at BYU (Sep 17, 2016) 1 AWhiteside, JJ, vs STANFORD (Sep 24, 2016) 1 Brown, S., vs ARIZONA (Oct 01, 2016) 1 Denson, C., vs ARIZONA (Oct 01, 2016) 1 Grant, S., vs ARIZONA (Oct 01, 2016) 1 Harry, N'Keal, at Arizona State (Oct 08, 2016) 2 Buller-Byrd, C., vs UTAH (Oct 22, 2016) 3 Ukropina, C, vs STANFORD (Sep 24, 2016) 4 Buller-Byrd, C., vs UTAH (Oct 22, 2016) 5 Phillips, Andy, vs UTAH (Oct 22, 2016) 4 Phillips, Andy, vs UTAH (Oct 22, 2016) 5 Phillips, Andy, vs UTAH (Oct 22, 2016) 6 Puntsing Avg 47.3 8 Bailey, J., vs STANFORD (Sep 24, 2016) 9 Punts inside 20 5 1 Wishnowsky, M., vs UTAH (Oct 22, 2016) 1 Pond Toxas A&M (Long Pass	43	Williams, Troy, vs UTAH (Oct 22, 2016)
TD Receptions 1 Josh Reynolds, at Texas A&M (Sep 03, 2016) 1 STEVENSON, M., vs UNLV (Sep 10, 2016) 1 AWhiteside, JJ, vs STANFORD (Sep 24, 2016) 1 Brown, S., vs ARIZONA (Oct 01, 2016) 1 Denson, C., vs ARIZONA (Oct 01, 2016) 1 Grant, S., vs ARIZONA (Oct 01, 2016) 1 Harry, N'Keal, at Arizona State (Oct 08, 2016) 1 Harry, N'Keal, at Arizona State (Oct 08, 2016) 1 Harry, N'Keal, at Arizona State (Oct 08, 2016) 1 Harry, N'Keal, at Arizona State (Oct 08, 2016) 1 Harry, N'Keal, at Arizona State (Oct 08, 2016) 2 Gonzalez, Zane, at Arizona State (Oct 08, 2016) 3 Gonzalez, Zane, at Arizona State (Oct 08, 2016) 2 Phillips, Andy, vs UTAH (Oct 22, 2016) 2 Punts 10 Pollack, J., vs ARIZONA (Oct 01, 2016) 2 Shane Tripucka, at Texas A&M (Sep 03, 2016) 2 Ung Punt Return 17 Christian Kirk, at Texas A&M (Sep 03, 2016) 2 Dung Kickoff Return 99 Butler-Byrd, C., vs UTAH (Oct 22, 2016) 3 PAU'U, Butch, at BYU (Sep 17, 2016) 3 Crump, Koron, at Arizona State (Oct 08, 2016) 3 PAU'U, Butch, at BYU (Sep 17, 2016) 3 Crump, Koron, at Arizona State (Oct 08, 2016) 3 Dimick, Hunter, vs UTAH (Oct 22, 2016)	•	11	•
1 STEVENSON, M., vs UNLV (Sep 10, 2016) 1 KURTZ, Nick, at BYU (Sep 17, 2016) 1 AWhiteside, JJ, vs STANFORD (Sep 24, 2016) 1 Brown, S., vs ARIZONA (Oct 01, 2016) 1 Denson, C., vs ARIZONA (Oct 01, 2016) 1 Denson, C., vs ARIZONA (Oct 01, 2016) 1 Harry, N'Keal, at Arizona State (Oct 08, 2016) 1 Harry, N'Keal, at Arizona State (Oct 08, 2016) 1 Ukropina, C., vs UTAH (Oct 22, 2016) 1 Ukropina, C., vs UTAH (Oct 22, 2016) 1 Gonzalez, Zane, at Arizona State (Oct 08, 2016) 2 Gonzalez, Zane, at Arizona State (Oct 08, 2016) 3 Phillips, Andy, vs UTAH (Oct 22, 2016) 1 Punts 10 Pollack, J., vs ARIZONA (Oct 01, 2016) 10 Punting Avg 17 Balley, J., vs ARIZONA (Oct 01, 2016) 11 Punts 10 Pollack, J., vs ARIZONA (Oct 01, 2016) 12 Shane Tripucka, at Texas A&M (Sep 03, 2016) 13 Ukropina, C., vs UTAH (Oct 22, 2016) 14 Correct of the service o	Yards Receiving	123	White, Tim, at Arizona State (Oct 08, 2016)
1 STEVENSON, M., vs UNLV (Sep 10, 2016) 1 KURTZ, Nick, at BYU (Sep 17, 2016) 1 AWhiteside, JJ, vs STANFORD (Sep 24, 2016) 1 Brown, S., vs ARIZONA (Oct 01, 2016) 1 Denson, C., vs ARIZONA (Oct 01, 2016) 1 Denson, C., vs ARIZONA (Oct 01, 2016) 1 Harry, N'Keal, at Arizona State (Oct 08, 2016) 1 Harry, N'Keal, at Arizona State (Oct 08, 2016) 1 Ukropina, C., vs UTAH (Oct 22, 2016) 1 Ukropina, C., vs UTAH (Oct 22, 2016) 1 Gonzalez, Zane, at Arizona State (Oct 08, 2016) 2 Gonzalez, Zane, at Arizona State (Oct 08, 2016) 3 Phillips, Andy, vs UTAH (Oct 22, 2016) 1 Punts 10 Pollack, J., vs ARIZONA (Oct 01, 2016) 10 Punting Avg 17 Balley, J., vs ARIZONA (Oct 01, 2016) 11 Punts 10 Pollack, J., vs ARIZONA (Oct 01, 2016) 12 Shane Tripucka, at Texas A&M (Sep 03, 2016) 13 Ukropina, C., vs UTAH (Oct 22, 2016) 14 Correct of the service o	TD Receptions	1	Josh Reynolds, at Texas A&M (Sep 03, 2016)
1 AWhiteside, JJ, vs STANFORD (Sep 24, 2016) Brown, S., vs ARIZONA (Oct 01, 2016) 1 Denson, C., vs ARIZONA (Oct 01, 2016) 1 Denson, C., vs ARIZONA (Oct 01, 2016) 1 Grant, S., vs ARIZONA (Oct 01, 2016) 1 Harry, N'Keal, at Arizona State (Oct 08, 2016) Long Reception 43 Butler-Byrd, C., vs UTAH (Oct 22, 2016) Field Goals 3 Ukropina, C, vs STANFORD (Sep 24, 2016) Gonzalez, Zane, at Arizona State (Oct 08, 2016) Long Field Goal 46 Gonzalez, Zane, at Arizona State (Oct 08, 2016) Punts 10 Pollack, J., vs ARIZONA (Oct 01, 2016) Punting Avg 47.3 Bailey, J, vs STANFORD (Sep 24, 2016) Long Punt 59 Shane Tripucka, at Texas A&M (Sep 03, 2016) Punts inside 20 5 Wishnowsky, M., vs UTAH (Oct 22, 2016) Long Punt Return 17 Christian Kirk, at Texas A&M (Sep 03, 2016) Long Kickoff Return 99 Butler-Byrd, C., vs UTAH (Oct 22, 2016) Tackles 19 PAU'U, Butch, at BYU (Sep 17, 2016) Sacks 2.0 Crump, Koron, at Arizona State (Oct 08, 2016) Dimick, Hunter, vs UTAH (Oct 22, 2016)		1	STEVENSON, M., vs UNLV (Sep 10, 2016)
Brown, S., vs ARIZONA (Oct 01, 2016)		1	KURTZ, Nick, at BYU (Sep 17, 2016)
Denson, C., vs ARIZONA (Oct 01, 2016)		1	AWhiteside, JJ, vs STANFORD (Sep 24, 2016)
1 Grant, S., vs ARIZONA (Oct 01, 2016) 1 Harry, N'Keal, at Arizona State (Oct 08, 2016) Long Reception 43 Butler-Byrd, C., vs UTAH (Oct 22, 2016) Field Goals 3 Ukropina,C, vs STANFORD (Sep 24, 2016) 3 Gonzalez, Zane, at Arizona State (Oct 08, 2016) 46 Phillips, Andy, vs UTAH (Oct 22, 2016) Punts 10 Pollack, J., vs ARIZONA (Oct 01, 2016) Punting Avg 47.3 Bailey, J, vs STANFORD (Sep 24, 2016) Long Punt 59 Shane Tripucka, at Texas A&M (Sep 03, 2016) Punts inside 20 5 Wishnowsky, M., vs UTAH (Oct 22, 2016) Long Punt Return 17 Christian Kirk, at Texas A&M (Sep 03, 2016) Long Kickoff Return 99 Butler-Byrd, C., vs UTAH (Oct 22, 2016) Tackles 19 PAU'U, Butch, at BYU (Sep 17, 2016) Sacks 2.0 Crump, Koron, at Arizona State (Oct 08, 2016) Tackles For Loss 2.5 Barton, Cody, vs UTAH (Oct 22, 2016) Dimick, Hunter, vs UTAH (Oct 22, 2016) Dimick, Hunter, vs UTAH (Oct 22, 2016)		1	Brown, S., vs ARIZONA (Oct 01, 2016)
Harry, N'Keal, at Arizona State (Oct 08, 2016) Long Reception		1	Denson, C., vs ARIZONA (Oct 01, 2016)
Long Reception 43 Butler-Byrd, C., vs UTAH (Oct 22, 2016) Field Goals 3 Ukropina,C, vs STANFORD (Sep 24, 2016) 3 Gonzalez, Zane, at Arizona State (Oct 08, 2016) 46 Phillips, Andy, vs UTAH (Oct 22, 2016) 46 Phillips, Andy, vs UTAH (Oct 22, 2016) Punts 10 Pollack, J., vs ARIZONA (Oct 01, 2016) Punting Avg 47.3 Bailey,J, vs STANFORD (Sep 24, 2016) Long Punt 59 Shane Tripucka, at Texas A&M (Sep 03, 2016) Punts inside 20 5 Wishnowsky, M., vs UTAH (Oct 22, 2016) Long Punt Return 17 Christian Kirk, at Texas A&M (Sep 03, 2016) Long Kickoff Return 99 Butler-Byrd, C., vs UTAH (Oct 22, 2016) Tackles 19 PAU'U, Butch, at BYU (Sep 17, 2016) Sacks 2.0 Crump, Koron, at Arizona State (Oct 08, 2016) Tackles For Loss 2.5 PAU'U, Butch, at BYU (Sep 17, 2016) Barton, Cody, vs UTAH (Oct 22, 2016) Dimick, Hunter, vs UTAH (Oct 22, 2016)		1	Grant, S., vs ARIZONA (Oct 01, 2016)
Field Goals 3 Ukropina,C, vs STANFORD (Sep 24, 2016) 3 Gonzalez, Zane, at Arizona State (Oct 08, 2016) 46 Phillips, Andy, vs UTAH (Oct 22, 2016) Punts 10 Pollack, J., vs ARIZONA (Oct 01, 2016) Punting Avg 47.3 Bailey,J, vs STANFORD (Sep 24, 2016) Punts inside 20 5 Wishnowsky, M., vs UTAH (Oct 22, 2016) Punt Return 17 Christian Kirk, at Texas A&M (Sep 03, 2016) Long Kickoff Return 99 Butler-Byrd, C., vs UTAH (Oct 22, 2016) Sacks 2.0 Crump, Koron, at Arizona State (Oct 08, 2016) Tackles For Loss 2.5 Barton, Cody, vs UTAH (Oct 22, 2016) Dimick, Hunter, vs UTAH (Oct 22, 2016) Dimick, Hunter, vs UTAH (Oct 22, 2016)		1	Harry, N'Keal, at Arizona State (Oct 08, 2016)
Gonzalez, Zane, at Arizona State (Oct 08, 2016) Phillips, Andy, vs UTAH (Oct 22, 2016) Long Field Goal 46 Gonzalez, Zane, at Arizona State (Oct 08, 2016) Phillips, Andy, vs UTAH (Oct 22, 2016) Punts 10 Pollack, J., vs ARIZONA (Oct 01, 2016) Punting Avg 47.3 Bailey, J, vs STANFORD (Sep 24, 2016) Long Punt 59 Shane Tripucka, at Texas A&M (Sep 03, 2016) Punts inside 20 Uishnowsky, M., vs UTAH (Oct 22, 2016) Long Punt Return 70 Christian Kirk, at Texas A&M (Sep 03, 2016) Long Kickoff Return 99 Butler-Byrd, C., vs UTAH (Oct 22, 2016) Tackles 19 PAU'U, Butch, at BYU (Sep 17, 2016) Tackles For Loss 2.5 PAU'U, Butch, at BYU (Sep 17, 2016) Barton, Cody, vs UTAH (Oct 22, 2016) Dimick, Hunter, vs UTAH (Oct 22, 2016)	Long Reception	43	Butler-Byrd, C., vs UTAH (Oct 22, 2016)
Sacks Sack	Field Goals	3	Ukropina,C, vs STANFORD (Sep 24, 2016)
Long Field Goal 46 Gonzalez, Zane, at Arizona State (Oct 08, 2016) Phillips, Andy, vs UTAH (Oct 22, 2016) Punts 10 Punting Avg 47.3 Bailey, J, vs STANFORD (Sep 24, 2016) Long Punt 59 Shane Tripucka, at Texas A&M (Sep 03, 2016) Punts inside 20 Units insid		3	Gonzalez, Zane, at Arizona State (Oct 08, 2016)
46 Phillips, Andy, vs UTAH (Oct 22, 2016) Punts 10 Pollack, J., vs ARIZONA (Oct 01, 2016) Punting Avg 47.3 Bailey, J, vs STANFORD (Sep 24, 2016) Long Punt 59 Shane Tripucka, at Texas A&M (Sep 03, 2016) Punts inside 20 5 Wishnowsky, M., vs UTAH (Oct 22, 2016) Long Punt Return 17 Christian Kirk, at Texas A&M (Sep 03, 2016) Long Kickoff Return 99 Butler-Byrd, C., vs UTAH (Oct 22, 2016) Tackles 19 PAU'U, Butch, at BYU (Sep 17, 2016) Sacks 2.0 Crump, Koron, at Arizona State (Oct 08, 2016) Tackles For Loss 2.5 PAU'U, Butch, at BYU (Sep 17, 2016) Barton, Cody, vs UTAH (Oct 22, 2016) Dimick, Hunter, vs UTAH (Oct 22, 2016)		3	Phillips, Andy, vs UTAH (Oct 22, 2016)
Punts 10 Pollack, J., vs ARIZONA (Oct 01, 2016) Punting Avg 47.3 Bailey, J, vs STANFORD (Sep 24, 2016) Long Punt 59 Shane Tripucka, at Texas A&M (Sep 03, 2016) Punts inside 20 5 Wishnowsky, M., vs UTAH (Oct 22, 2016) Long Punt Return 17 Christian Kirk, at Texas A&M (Sep 03, 2016) Long Kickoff Return 99 Butler-Byrd, C., vs UTAH (Oct 22, 2016) Tackles 19 PAU'U, Butch, at BYU (Sep 17, 2016) Sacks 2.0 Crump, Koron, at Arizona State (Oct 08, 2016) Tackles For Loss 2.5 PAU'U, Butch, at BYU (Sep 17, 2016) 2.5 Barton, Cody, vs UTAH (Oct 22, 2016) Dimick, Hunter, vs UTAH (Oct 22, 2016)	Long Field Goal	46	Gonzalez, Zane, at Arizona State (Oct 08, 2016)
Punting Avg 47.3 Bailey, J, vs STANFORD (Sep 24, 2016) Long Punt 59 Shane Tripucka, at Texas A&M (Sep 03, 2016) Punts inside 20 5 Wishnowsky, M., vs UTAH (Oct 22, 2016) Long Punt Return 17 Christian Kirk, at Texas A&M (Sep 03, 2016) Long Kickoff Return 99 Butler-Byrd, C., vs UTAH (Oct 22, 2016) Tackles 19 PAU'U, Butch, at BYU (Sep 17, 2016) Sacks 2.0 Crump, Koron, at Arizona State (Oct 08, 2016) Tackles For Loss 2.5 PAU'U, Butch, at BYU (Sep 17, 2016) Barton, Cody, vs UTAH (Oct 22, 2016) Dimick, Hunter, vs UTAH (Oct 22, 2016)		46	Phillips, Andy, vs UTAH (Oct 22, 2016)
Long Punt 59 Shane Tripucka, at Texas A&M (Sep 03, 2016) Punts inside 20 5 Wishnowsky, M., vs UTAH (Oct 22, 2016) Long Punt Return 17 Christian Kirk, at Texas A&M (Sep 03, 2016) Long Kickoff Return 99 Butler-Byrd, C., vs UTAH (Oct 22, 2016) Tackles 19 PAU'U, Butch, at BYU (Sep 17, 2016) Sacks 2.0 Crump, Koron, at Arizona State (Oct 08, 2016) Tackles For Loss 2.5 PAU'U, Butch, at BYU (Sep 17, 2016) 2.5 Barton, Cody, vs UTAH (Oct 22, 2016) Dimick, Hunter, vs UTAH (Oct 22, 2016)	Punts	10	Pollack, J., vs ARIZONA (Oct 01, 2016)
Punts inside 20 5 Wishnowsky, M., vs UTAH (Oct 22, 2016) Long Punt Return 17 Christian Kirk, at Texas A&M (Sep 03, 2016) Long Kickoff Return 99 Butler-Byrd, C., vs UTAH (Oct 22, 2016) Tackles 19 PAU'U, Butch, at BYU (Sep 17, 2016) Sacks 2.0 Crump, Koron, at Arizona State (Oct 08, 2016) Tackles For Loss 2.5 PAU'U, Butch, at BYU (Sep 17, 2016) Barton, Cody, vs UTAH (Oct 22, 2016) Dimick, Hunter, vs UTAH (Oct 22, 2016)	Punting Avg	47.3	Bailey, J, vs STANFORD (Sep 24, 2016)
Long Punt Return 17 Christian Kirk, at Texas A&M (Sep 03, 2016) Long Kickoff Return 99 Butler-Byrd, C., vs UTAH (Oct 22, 2016) Tackles 19 PAU'U, Butch, at BYU (Sep 17, 2016) Sacks 2.0 Crump, Koron, at Arizona State (Oct 08, 2016) Tackles For Loss 2.5 PAU'U, Butch, at BYU (Sep 17, 2016) 2.5 Barton, Cody, vs UTAH (Oct 22, 2016) Dimick, Hunter, vs UTAH (Oct 22, 2016)	Long Punt	59	Shane Tripucka, at Texas A&M (Sep 03, 2016)
Long Kickoff Return 99 Butler-Byrd, C., vs UTAH (Oct 22, 2016) Tackles 19 PAU'U, Butch, at BYU (Sep 17, 2016) Sacks 2.0 Crump, Koron, at Arizona State (Oct 08, 2016) Tackles For Loss 2.5 PAU'U, Butch, at BYU (Sep 17, 2016) 2.5 Barton, Cody, vs UTAH (Oct 22, 2016) Dimick, Hunter, vs UTAH (Oct 22, 2016)	Punts inside 20	5	Wishnowsky, M., vs UTAH (Oct 22, 2016)
Tackles 19 PAU'U, Butch, at BYU (Sep 17, 2016) Sacks 2.0 Crump, Koron, at Arizona State (Oct 08, 2016) Tackles For Loss 2.5 PAU'U, Butch, at BYU (Sep 17, 2016) 2.5 Barton, Cody, vs UTAH (Oct 22, 2016) Dimick, Hunter, vs UTAH (Oct 22, 2016)	Long Punt Return	17	Christian Kirk, at Texas A&M (Sep 03, 2016)
Sacks 2.0 Crump, Koron, at Arizona State (Oct 08, 2016) Tackles For Loss 2.5 PAU'U, Butch, at BYU (Sep 17, 2016) 2.5 Barton, Cody, vs UTAH (Oct 22, 2016) 2.5 Dimick, Hunter, vs UTAH (Oct 22, 2016)	Long Kickoff Return	99	Butler-Byrd, C., vs UTAH (Oct 22, 2016)
Tackles For Loss 2.5 PAU'U, Butch, at BYU (Sep 17, 2016) 2.5 Barton, Cody, vs UTAH (Oct 22, 2016) 2.5 Dimick, Hunter, vs UTAH (Oct 22, 2016)	Tackles	19	PAU'U, Butch, at BYU (Sep 17, 2016)
2.5 Barton, Cody, vs UTAH (Oct 22, 2016) 2.5 Dimick, Hunter, vs UTAH (Oct 22, 2016)	Sacks	2.0	Crump, Koron, at Arizona State (Oct 08, 2016)
2.5 Dimick, Hunter, vs UTAH (Oct 22, 2016)	Tackles For Loss	2.5	PAU'U, Butch, at BYU (Sep 17, 2016)
		2.5	Barton, Cody, vs UTAH (Oct 22, 2016)
Interceptions 2 Justin Evans, at Texas, A&M (Sen 03, 2016)		2.5	Dimick, Hunter, vs UTAH (Oct 22, 2016)
	Interceptions	2	Justin Evans, at Texas A&M (Sep 03, 2016)
2 Fogal, Jordan, vs UTAH (Oct 22, 2016)			Fogal, Jordan, vs UTAH (Oct 22, 2016)
2 Allen, Brian, vs UTAH (Oct 22, 2016)		2	Allen, Brian, vs UTAH (Oct 22, 2016)

OPPONENT TEAM GAME HIGHS

Rushes	49	vs ARIZONA (Oct 01, 2016)
	49	vs UTAH (Oct 22, 2016)
Yards Rushing	360	vs UTAH (Oct 22, 2016)
Yards Per Rush	7.3	vs UTAH (Oct 22, 2016)
TD Rushes	5	vs UTAH (Oct 22, 2016)
Pass attempts	49	at BYU (Sep 17, 2016)
Pass completions	28	at Washington State (Oct 15, 2016)
Yards Passing	261	at Washington State (Oct 15, 2016)
Yards Per Pass	7.5	vs UTAH (Oct 22, 2016)
TD Passes	3	vs ARIZONA (Oct 01, 2016)
Total Plays	83	at Texas A&M (Sep 03, 2016)
	83	at Washington State (Oct 15, 2016)
Total Offense	539	vs UTAH (Oct 22, 2016)
Yards Per Play	7.4	vs UTAH (Oct 22, 2016)
Points	52	vs UTAH (Oct 22, 2016)
Sacks By	5	at Texas A&M (Sep 03, 2016)
	5	at Arizona State (Oct 08, 2016)
First Downs	25	at Washington State (Oct 15, 2016)
Penalties	9	vs UTAH (Oct 22, 2016)
Penalty Yards	103	vs UTAH (Oct 22, 2016)
Turnovers	3	at Arizona State (Oct 08, 2016)
Interceptions By	4	vs UTAH (Oct 22, 2016)
Punts	10	vs ARIZONA (Oct 01, 2016)
Punting Avg	47.3	vs STANFORD (Sep 24, 2016)
Long Punt	59	at Texas A&M (Sep 03, 2016)
Punts inside 20	5	vs UTAH (Oct 22, 2016)
Long Punt Return	17	at Texas A&M (Sep 03, 2016)

2016 UCLA Football UCLA Red-Zone Results (as of Oct 22, 2016) All games

UCLA Inside Opponent Red-Zone

			Times	Times	Total		Rush	Pass	FGs		Failed t	o sco	re insi	de RZ	
Date	Opponent	Sco	e In RZ	Score	Pts	TDs	TDs	TDs	Made	FGA	Dow	Int	Fum	Half	Gam
Sep 03, 201	at Texas A&M	L 24-3	1 6	4	16	1	1	0	3	0	1	1	0	0	0
Sep 10, 201	UNLV	42-2	1 5	4	28	4	4	0	0	0	0	0	0	1	0
Sep 17, 201	at BYU	17-	4 2	2	10	1	0	1	1	0	0	0	0	0	0
Sep 24, 201	STANFORD	L 13-2	2 3	3	13	1	0	1	2	0	0	0	0	0	0
Oct 01, 201	ARIZONA	45-2	4 4	3	21	3	2	1	0	1	0	0	0	0	0
Oct 08, 201	at Arizona State	L 20-2	3 3	3	13	1	0	1	2	0	0	0	0	0	0
Oct 15, 201	at Washington State	L 21-2	7 2	2	14	2	0	2	0	0	0	0	0	0	0
Oct 22, 201	UTAH	L 45-	2 5	4	28	4	1	3	0	0	0	1	0	0	0
	Totals		30	25	143	17	8	9	8	1	1	2	0	1	0
	25 of 30 (83.3%)														

Opponents Inside UCLA Red-Zone

			Times	Times	Total		Rush	Pass	FGs		Failed t	o sco	re insi	de RZ	
Date	Opponent	Score	In RZ	Score	Pts	TDs	TDs	TDs	Made	FGA	Dow	Int	Fum	Half	Gam
Sep 03, 201	at Texas A&M	L 24-31	5	4	24	3	3	0	1	1	0	0	0	0	0
Sep 10, 201	UNLV	42-21	3	3	21	3	2	1	0	0	0	0	0	0	0
Sep 17, 201	at BYU	17-14	1	1	7	1	1	0	0	0	0	0	0	0	0
Sep 24, 201	STANFORD	L 13-22	3	3	13	1	0	1	2	0	0	0	0	0	0
Oct 01, 201	ARIZONA	45-24	3	3	17	2	0	2	1	0	0	0	0	0	0
Oct 08, 201	at Arizona State	L 20-23	5	4	20	2	1	1	2	0	0	1	0	0	0
Oct 15, 201	at Washington State	L 21-27	6	5	27	3	3	0	2	0	0	1	0	0	0
Oct 22, 201	UTAH	L 45-52	4	3	18	2	2	0	1	0	0	1	0	0	0
	Totals		30	26	147	17	12	5	9	1	0	3	0	0	0
	26 of 30 (86.7%)														

2016 UCLA Football UCLA By-Quarter Statistics (as of Oct 22, 2016) All games

3rd-Down Conversions

Date	Opponent	Score	Over	all	1st (2tr	2nd	Qtr	3rd (2tr	4th	Qtr	Overt	ime
Sep 03, 20	1 at Texas A&M	L 24-31	5-18	27.8	1-4	25.0	1-4	25.0	0-5	0.0	2-3	66.7	1-2	50.0
Sep 10, 201	I UNLV	42-21	8-13	61.5	4-5	80.0	1-2	50.0	1-3	33.3	2-3	66.7		
Sep 17, 201	I at BYU	17-14	6-17	35.3	0-3	0.0	0-4	0.0	4-5	80.0	2-5	40.0		
Sep 24, 201	I STANFORD	L 13-22	7-15	46.7	2-3	66.7	3-5	60.0	1-4	25.0	1-3	33.3		
Oct 01, 201	ARIZONA	45-24	4-12	33.3	0-2	0.0	1-6	16.7	1-2	50.0	2-2	100.0		
Oct 08, 201	at Arizona State	L 20-23	5-19	26.3	1-4	25.0	0-6	0.0	2-5	40.0	2-4	50.0		
Oct 15, 201	at Washington State	L 21-27	6-13	46.2	1-4	25.0	0-2	0.0	3-4	75.0	2-3	66.7		
Oct 22, 201	UTAH	L 45-52	6-15	40.0	1-2	50.0	2-5	40.0	2-3	66.7	1-5	20.0		
	UCLA		47-12	38.5	10-27	37.0	8-34	23.5	14-31	45.2	14-28	50.0	1-2	50.0
	Opponents		41-12	32.5	8-32	25.0	9-35	25.7	13-24	54.2	10-33	30.3	1-2	50.0

4th-Down Conversions

Date	Opponent	Score	Ove	rall	1st	Qtr	2nd	Qtr	3rd	Qtr	4th	Qtr	Over	time
Sep 03, 20	I at Texas A&M	L 24-31	1-2	50.0	0-0	0.0	0-0	0.0	0-0	0.0	1-1	100.0	0-1	0.0
Sep 10, 201	I UNLV	42-21	2-2	100.0	1-1	100.0	1-1	100.0	0-0	0.0	0-0	0.0		
Sep 17, 201	I at BYU	17-14	0-0	0.0	0-0	0.0	0-0	0.0	0-0	0.0	0-0	0.0		
Sep 24, 201	STANFORD	L 13-22	0-1	0.0	0-0	0.0	0-0	0.0	0-1	0.0	0-0	0.0		
Oct 01, 201	ARIZONA	45-24	0-1	0.0	0-0	0.0	0-1	0.0	0-0	0.0	0-0	0.0		
Oct 08, 201	at Arizona State	L 20-23	0-0	0.0	0-0	0.0	0-0	0.0	0-0	0.0	0-0	0.0		
Oct 15, 201	at Washington State	L 21-27	1-1	100.0	0-0	0.0	0-0	0.0	0-0	0.0	1-1	100.0		
Oct 22, 201	UTAH	L 45-52	1-3	33.3	0-0	0.0	0-1	0.0	0-0	0.0	1-2	50.0		
•	UCLA		5-10	50.0	1-1	100.0	1-3	33.3	0-1	0.0	3-4	75.0	0-1	0.0
	Opponents		7-12	58.3	2-5	40.0	2-2	100.0	1-1	100.0	1-3	33.3	1-1	100.0

Time of Possession

Date	Opponent	Score	Overall	1st Qtr	2nd Qtr	3rd Qtr	4th Qtr	Overtime
Sep 03, 201	at Texas A&M	L 24-31	33:18	8:25	8:03	6:18	10:32	0:00
Sep 10, 201	UNLV	42-21	33:38	7:55	8:56	4:10	12:37	
Sep 17, 201	at BYU	17-14	32:02	7:04	7:21	9:20	8:17	
Sep 24, 201	STANFORD	L 13-22	27:25	4:52	7:51	7:20	7:22	
Oct 01, 201	ARIZONA	45-24	28:28	5:57	7:43	7:18	7:30	
Oct 08, 201	at Arizona State	L 20-23	30:40	8:30	9:08	6:48	6:14	
Oct 15, 201	at Washington State	L 21-27	26:08	8:54	5:00	6:35	5:39	
Oct 22, 201	UTAH	L 45-52	23:49	5:36	5:35	4:17	8:21	
	UCLA	Total	235:28	57:13	59:37	52:06	66:32	0:00
		Avg.	29:26	7:09	7:27	6:30	8:19	0:00
	Opponents	Total	244:32	62:47	60:23	67:54	53:28	0:00
		Avg.	30:34	7:50	7:32	8:29	6:41	0:00