

# University of Colorado Buffaloes / Sports Information Service

www.CUBuffs.com
© 2021 CU Athletics

2150 Stadium Drive (574 Champions Center), 357 UCB, Boulder, CO 80309-0357
Telephone 303/492-5626 (E-mail/FB contacts: david.plati@colorado.edu; curtis.snyder@colorado.edu)

Telephone 303/492-5626 (E-mail/FB contacts: david.plati@colorado.edu; curtis.snyder@colorado.edu)

David Plati (Associate AD/SID), Curtis Snyder (Assistant AD), Troy Andre (Associate SID/CUBuffs.com Managing Editor), Linda Sprouse (Associate SID),

Seth Pringle (Assistant SID), Shaun Wicen (Assistant SID), Neill Woelk (Contributing Editor/CUBuffs.com), Ben Rossi (Graduate Assistant)

GAME 1

2021 COLORADO BUFFALO FOOTBALL WEEKLY RELEASE, NOTES & STATISTICS

# COLORADO BUFFALOES VS. NORTHERN COLORADO BEARS

# **BUFFS SEASON OPENER AT FOLSOM FIELD ON A FRIDAY FOR FIRST-TIME EVER**

FRIDAY, SEPTEMBER 3, 2021 ● 7:07 p.m. MDT ● Folsom Field (50,183) ● Boulder, Colo.

**RELEASE NUMBER 1** (Updated August 30, 2021)

PAC-12 Networks (National) | KOA-RADIO | CUBUFFS.COM (Live Stats)

#### **BUFFALO BITS ...**

The **Colorado Buffaloes** will open their **132nd** season of intercollegiate football on Friday, Sept. 3, at Folsom Field in Boulder against the **Northern Colorado Bears**; kickoff is set for **7:07 p.m. MDT** ... CU was 4-2 (3-1, second Pac-12 South) in the abbreviated 2020 season due to the COVID-19 pandemic, while UNC (and all Big Sky Conference teams) opted out for the entire season ... Colorado has opened a season on a Friday seven previous times in its history, but never in Boulder; six times in Denver (**4-2**) and once one the road, at USC in 1964 (**0-1**); the Buffaloes are **18-25** on Fridays all-time including bowl games ... Colorado leads the series with its neighbors to the north by a **10-2** count, but the two, located about 50 miles apart, have met just once since 1934 (a 41-21 CU win in 2017) ... Colorado enters the 2021 season with an all-time record of **714-517-36** (a .578 winning percentage); the Buffaloes are 26th all-time in the NCAA in wins and 36th in winning percentage ... In 131 previous season openers, Colorado owns an **82-44-5** record (.645), which includes a **54-20-1** mark in Boulder (.727); the Buffaloes have won five straight season lid-lifters (CU has opened 2-0

or better the last five seasons) ... Top anniversaries for the CU program in 2021 include the 50th anniversary of the 1971 Astro-Bluebonnet Bowl champion team, which after defeating hometown Houston 29-17 in the game, finished No. 3 in the country behind Nebraska and Oklahoma, to this day the only time the top three teams in the final poll came from the same conference (then the Big Eight) ... It's also the 60th anniversary of CU's first Big Eight title (1961), the 45th of the 1976 crown, the 30th of the 1991 title, and the fifth of CU's Pac-12 South champion team (full list later in these notes) ... The 11 FBS opponents on the 2021 Colorado schedule combined for a **39-33** record in the COVID-19 shortened 2020 season (a 54.2 winning percentage); only one opponent played as many as 10 games (Texas A&M); three teams played as few as four. With most teams returning many players from 2019 with the NCAA eligibility exception, those same 11 teams were **87-55** (.613) ... **CUBuffs.com/media** is all things Buff (on-line media guide, game notes, live stats, etc.).

DEPTH CHART ON PAGE 60; ROSTERS ON PAGES 61-63; STATISTICS N/A

CU-UNC TV (Pac-12 Networks): Guy Haberman (play-by-play) / Shane Vereen (color) / (no sideline reporter) / Mark Shah (producer)

# **STAT OF THE WEEK**

The Buffaloes are **22-10-1** in their last 33 season openers (dating back to 1988). In those 22 wins, Colorado scored **816** points, or an average of **37.1** per game; in the 10 losses, CU scored 172 points, or **17.2** per (it had 31 in the tie with Tennessee in 1990). In the five-game season opener winning streak, CU has scored 206 points, or 41.2, and over the last three, that number jumps to 48.3). In the 22 victories, the opponent scored **385** points, or 17.5 per. The bulk of the games have been against Colorado State (20; CU won 14), but the Buffaloes are 5-0-1 against Power-5 teams.

# **OBSCURE NOTE(S) OF THE WEEK**

**Zero Again**. As in zero starts by quarterbacks on the CU roster for the second straight season; it hadn't happened since 2007 prior to last year. Only two players on the team have attempted passes in a game: **QB Brendon Lewis** was 6-of-10 for 95 yards last year when he replaced Sam Noyer in the Alamo Bowl (his only appearance of the season), and **WR Dimitri Stanley**, who was 0-of-1 on a trick play, also last season.

**Youngins'.** With the NCAA granting all student-athletes an extra year of eligibility due to the COVID-19 pandemic, along with the 2018 rule where if you played four games or less, you don't lose a year, the number of underclassmen nationally have skyrocketed—and it's no exception at Colorado. Of the 119 players on the roster, **69** are freshmen (43 first-year, 16 second-year, 10 third-year); when adding in **21** sophomores (three first-time, 15 second-time and three third-time), that's **90** underclassmen on the Buff roster. There are **23** juniors (20 classified as Jr.-2, or super juniors, with three Jr.-3), and just **3** seniors in their final year of eligibility. The other **3** are graduate transfers (two of whom have two years of eligibility remaining).

# 2021 COLORADO SCHEDULE & RESULTS (0-0, 0-0 Pac-12)

Date CU	* Opponent	Opp*	TV	Result/Time	Record	Series	This-N-That or '20 rewind
SEPT. 3	NORTHERN COLORADO		Pac12	7:07p	0-0	10- 2-0	After not playing for 83 years, CU won 41-21 in Boulder in 2017
Sept. 11	Texas A&M (Denver; N)		FOX	1:30p	0-0	6- 3-0	Last played in 2009 when both were in the Big 12 (CU, 35-34 in Boulder)
SEPT. 18	MINNESOTA		Pac12	11:00a	0-0	3- 0-0	First of home-and-home; last meeting in 1992 at Minneapolis (CU, 21-20)
Sept. 25	<ul> <li>at Arizona State</li> </ul>		TBA	TBA	0-0	3- 8-0	'20 game cancelled on 11/15 due to COVID-19 issues in the Sun Devil program
OCT. 2	<ul> <li>SOUTHERN CALIFORNIA</li> </ul>		TBA	TBA	0-0	0-14-0	'20 game cancelled on 11/26 due to COVID-19 issues in the Trojan program
OCT. 16	<ul><li>ARIZONA (FW)</li></ul>		TBA	TBA	0-0	15- 8-0	Broussard (301 yards) and Buffs (407) run wild, rally from 13-0 down in 2nd Qtr
Oct. 23	at California		TBA	TBA	0-0	4- 6-0	Only the sixth time in 11 years the two will meet with CU as a Pac-12 member
Oct. 30	<ul><li>at Oregon</li></ul>		TBA	TBA	0-0	9-13-0	'20 game cancelled on 12/14 when UO had to replace UW in P12 title game
NOV. 6	<ul> <li>OREGON STATE (HC)</li> </ul>		TBA	TBA	0-0	5- 6-0	OSU rallied from down 31-3 to win 41-34 in OT in last meeting (2018 at Folsom
Nov. 13	at UCLA		TBA	TBA	1-0	5-11-0	Buffs roll to 35-7 second quarter lead and hang on; Broussard has record night
NOV. 20	<ul> <li>WASHINGTON</li> </ul>		TBA	TBA	0-0	6-12-1	CU's 20-14 win in Boulder snapped UW's 9-game winning streak in series
Nov. 26	<ul><li>at Utah</li></ul>		FOX/FS-	1 <b>TBA</b>	0-0	32-32-3	Buffs lose 21-10, Utes score last 28 in game; series tied for first time since '52

**KEY:** \*-AP rank at time of game; ●-Pac-12 Conference game; **N**-Night game; **FW**-Family Weekend; **HC**-Homecoming; All times mountain.





# **COLORADO MEDIA SERVICES**

- Mead coach Karl Dorrell holds a Tuesday media luncheon located in the UCHealth Champions Center (third floor, Room 319). All starts with lunch at 11:15, with Dorrell taking the podium at Noon and select players before and/or afterbward depending on class schedules. This year's dates: Sept. 7-14-21-28, Oct. 12-19-26, Nov. 2-9-16-23-30, Dec. TBA. The press conference portions are streamed live on www.CUBuffs.com and we will offer Zoom access for those not vaccinated or out of town.
- Season Interview Schedule. Dorrell will address the media after practice on Mondays and Wednesdays (has the luncheon on Tuesdays). Interviews with players are allowed post-practice Mondays (indoors), Tuesdays and Wednesdays; phone interviews can be coordinated then or around their class schedules. Interviews on Sundays are at the discretion of the player (and only if selected as a national player of the week), as it being the standard player day off, CU can't require due to NCAA rules. Assistant coaches are game-planning on Sunday and are also only available at their discretion. Note: the interview cutoff for players is Tuesday for Friday games. Reminder: there is no longer a Tuesday Pac-12
- Teleconference Call (ended in 2018). Video highlights of CU games are available through the Pac-12 Network Assignment Desk (assignment@pac-12.org). However, there are usage restrictions; contact Dustin Rocke to coordinate your needs (drocke@pac-12.org).
- The **Pac-12 Networks** are available nationwide through many platforms; check with local cable or satellite subscribers for more info. Comcast and Time Warner carry the Network in Colorado and DISH Network is the league's satellite provider. In the Boulder-Denver area: Comcast 430 & 431 (840 HD); Pac-12 DISH channels include 406 (hopper) and 409 (along with 5453 and 5454 in its auxiliary area).
- The Colorado locker room (home and road) is closed after games; following the customary 10minute cooling off period, players will be available in a timely manner COVID-restrictions permitting (requests will be solicited following the game).
- Colorado's football practices are generally closed, but there is a 20-25 window open early in practice for media photography/videography needs on Monday, Tuesday and Wednesday (follow parameters list in CU's media policies). Thursday & Friday practices are open only to network TV talent if in town.
- The standard practice schedule (mountain time): Sunday: Off; Monday: 11:00-Noon (IPF); Tuesday: 9:15-11:15 (LF); Wednesday: 9:10-11:10 (LF); Thursday: 10:45-11:45 walk-through (IPF); Friday: 10:45-11:45 (IPF; home and road games). IPF—Indoor Practice Facility; LF—Lower Fields.
- **COVID-19 Protocols.** At present, any one desiring any in-person access to the program must provide proof of vaccination and must wear a mask regardless in all public areas on campus.
- Photo Requests. Please direct any photo (.jpg) requests to either david.plati@colorado.edu or curtis.snyder@colorado.edu.



- **Credentials.** CU does not utilize an on-line credential system; we prefer the personal touch. Email Dave Plati with request (david.plati@colorado.edu).
- Collegepressbox.com is the official media website for Division I football. Access and download weekly game notes, quotes, statistics, media guides, headshots, logos and more for each conference and its member schools. Register for access at:
- The Pac-12 Mountain Network is the television home of the Buffaloes; it produces a variety of programming featuring all 12 member institutions.

#### THE BUFFS ON THE INTERNET

www.collegepressbox.com/register.

- The official CU site on the Internet can be found at www.CUBuffs.com has the most up-to-date information, releases, game notes, press conference broadcasts (free), articles by longtime journalist and CUBuffs.com contributing editor Neill Woelk along with podcasts/video by the voice of the Buffs, Mark Johnson; the direct link to the Football Media Center is cubuffs.com/ColoradoMediaCenter. Breaking news with the program will be found here first every time and delivered in full without third-party editing or what they might deem unessential.
- Live Stats for Colorado home games can be accessed at www.colorado.statbroadcast.com; please contact the SID office for the password.
- **BuffsTV** is CU's live streaming service for live games and press conferences not broadcast by the Pac-12 TV partners. In addition, highlights, features, interviews and the Buffalo Stampede weekly show can be found at www.youtube.com/BuffsTV.

# THE BUFFS ON THE AIRWAYS

- KOA-Radio in Denver, 850AM & 94.1FM (KHOW 630AM when conflicts with the Colorado Rockies arise) originates the CU Football Network, with Mark Johnson in his 18th year as the play-by-play voice of the Buffs. Former CU head coach Gary Barnett (analysis) is in his sixth full season on the broadcasts. Sideline duties will be handled by Andy Lindahl (home games) and Bobby Pesavento (road games), with Jeff Campbell as the alternate. Cities on the network in addition to KOA: Aspen (KNFO, 106.1 FM), Buena Vista (KBVC, 104.1 FM); Fort Morgan (KRFD, 100.1 FM), Glenwood Springs (KMTS/99.1 FM), Grand Junction (KTMM/1340AM), Redstone (KNFO/ 105.7FM), Rifle (KNAM/1490AM), Roaring Fork (KNFO/94.3FM), Steamboat Springs (KTYV, 98.9FM), Thomasville (KNFO/96.3FM), Vail (KNFO/105.5FM), and West Glenwood Springs (KMTS/96.7FM). KOA has been the home to CU football for 78 of the last 81 years. Both stations stream the game live on the Internet: www.850koa.com, https://khow.iheart.com.
- The **CU Coaches Radio Show** originates from the Champions Center (taped on Thursdays); Mark Johnson hosts and it airs 7-8 p.m. that night on KOA and the CU Network; the show will air a day earlier for the Utah game; Stream at https://cubuffs.com/watch/.
- The **Buffalo Stampede** will air on Wednesdays (Aug. 25-March. 31) on Altitude Sports Network.
- Satellite Radio: Sirius-XM is the satellite home of the Buffs; the UNC game (KOA broadcast) will be on Sirius, XM & Internet Ch. 84.

#### **PRONUNCIATION GUIDE**

#### Coaches/Staff

Darrin CHIAVERINI (shiv-ah-ree-knee)

Karl DORRELL (door-el)

Darian HAGAN (hay-gun)

**DEMETRICE** Martin (dee-meat-riss)

Brian MICHALOWSKI (michael-ow-ski)

Mitch RODRIGUE (row-dreeg)

#### **Players**

- 68 Edgar AMAYA (uh-my-uh)
- 6 Daniel ARIAS (are-e-us)
- 97 Allan BAUGH (baw)
- 6 MEKHI Blackmon (muh-kve as in eve)
- 87 Derek **BEDELL** (bey-dell)
- JAREK BROUSSARD (jerek brew-sard)
- 69 GERAD Christian-LICHTENHAN (jared lick-tin-han)
- **ASHAAD** Clayton (ah-shod) 0
- John **DEITCHMAN** (dych-mon) 57
- 18 Jeremiah DOSS (dawse)
- Steele DUBAR (do-bar)
- Caleb FAURIA (four-E-A) 18
- 53 Noah FENSKE (fenn-ski)
- 76 Frank FILLIP (phillip)
- 8 Alex FONTENOT (font-en-know)
- Joshka GUSTAV (goo-stovy)
- 94 JANAZ Jordan (juh-nozz)
- 52 Joshua JYNES (rhymes with nines)
- KARY KUTSCH (car-E kutch as in butch)
- 15 Montana **LEMONIOUS**-Craig (lee-moan-e-us)
- Chance LYTLE (lie-tull; hard 7)
- 49 Geno MACIAS (muh-see-us)
- 34 ZEPHANIAH MAEA (zeff-uh-ny-uh my-A)
- Zion MAGALEI (ma-guh-lav)
- 98 Nico MAGRI (ma-gree)
- Tommy NOTARAINNI (no-tree-ah-knee)
- Jared POPLAWSKI (pop-u-law-ski) 85
- 65 Colby PURSELL (per-sell)
- 54 KANAN Ray (kay-ninn)
- 73 Ben REZNIK (rez-nick)
- NA'IM Rodman (ny-eem) 99 Jalen SAMI (sah-me)
- Jack SEAVALL (see-vaul)
- LA'VONTAE SHENAULT (luh-von-tay shuh-nault)
- J.T. SHROUT (rhymes with shout)
- 29 SYRE Stewart (sire)
- JAYLE Stacks (jay-lee)
- KATIN SURPRENANT (kate-in super-not) 50
- KANAAN Turnbull (kay-ninn)
- Jonathan Van DIEST (rhymes w/east)
- 55 Blake WEIHER (we're)

#### **ROSTER CHANGES/DUPE I.D.'s**

Number Changes: none.

NO LONGER ON TEAM: none.

**DUPE NUMBERS:** Those who appear below are in dupe numbers where both are likely see action on special teams; jerseys do have name tags, but skin tone key below to help with identification: A—African-American, C-Caucasian, H-Hispanic; P-Polynesian or Pacific Islander:

#### Offense/Specialist

# 0 Clayton, TB (A) 2 Rice, WR (A)

- 3 Penry, WR (C) Shenault, WR (A)
- 6 Arias, WR (A) 9 Carter, QB (A)
- 15 L-Craig, WR (A) 23 Broussard, TB (A)
- 33 Stacks, TB (A)
- 58 Kutch, OG (C)
- Defense/Specialist 0 Miller, CB (A)
- 2 Striker, CB (A)
- 3 Gonzalez, CB (H)
- 5 M. Perry, S/LB (A)
- 6 Blackmon, CB (A)
- 9 Oliver, S (A)
- 15 Lamb, ILB (C)
- 23 Lewis. S (A)
- 33 Gustav, OLB (C)
- 58 Al. Williams, OLB (A)





#### **UNC WEEK PRACTICE SCHEDULE**

With the season opener on a Friday, the practice schedule is adjusted slightly for the week leading up to the game. CU will practice Monday (9:40-11:40), Tuesday (9:40-11:40), Wednesday (10:15-11:15) and Thursday (10:45-11:30, walkthrough).

# **BRANCH TO FINALLY MAKE HALL**



CU Athletic Hall of Famer **Cliff Branch**, who passed away in 2019, might finally see his dream come true and be selected for induction into the Pro Football Hall of Fame in its next class in 2022. Branch, a three-time All-Pro, and former Super Bowlwinning head coach Dick Vermeil were named finalists on August 24 a five-person panel of selectors for the Hall of Fame. Branch was selected as the Senior finalist and Vermeil the Coach finalist.

Branch, who many say changed the game after he was selected by the Oakland Raiders in the fourth round of the 1972 NFL Draft, as he was deemed a "football player with speed and not a speedster who played football." And he would become one of the most dynamic receivers of his era as the speedy deep threat who stretched opposing defenses. He caught 501 passes for 8,685 yards and 67 touchdowns in 14 seasons (1972 to '85) for the franchise, and added 73 receptions for 1,289 yards and five touchdowns in the postseason (only Jerry Rice, Julian Edelman and Michael Irvin have more postseason receiving yards than Branch). He was a part of three Super Bowl championship teams with the Raiders (two in Oakland, one in L.A.), and led the NFL in touchdown receptions twice, with 13 in 1974 and 12 in 1976. He was a first-team All-Pro in 1974, '75 and '76.

At Colorado, in two seasons, he caught 36 passes for 665 yards and three touchdowns (averaging 18.5 yards per), while rushing 31 times for 354 yards and five scores (11.4 per carry). He returned eight kicks for touchdowns (six punts, two kickoffs); he averaged 25.2 yards per kickoff runback and 16.7 per punt try. He amassed 2,507 all-purpose yards in just 22 games, seventh-most in school history at the time (the six ahead of him all played three years). He died at the age of 71; his sister, Elaine Anderson, said in a call with Hall of Fame president David Baker that her brother "dreamed of this" and "wanted this so bad, he could taste it." If selected, and while not a 100 percent certainty, he would become the first Buffalo in the Pro Hall.

#### **NIL TAKES CENTER STAGE**

Some NIL factoids as everyone is navigating the waters after the NCAA deferred at the last minute to each state's regulations:

- Instead of legislation, the NCAA issued a directive ("Interim Policy") allowing schools located in a state with an active NIL law to follow those laws (in place of NCAA rules) when regulating student-athletes' rights of publicity:
  - o This means that, per Colorado state law, CU student-athletes may earn compensation for the commercial use of their name, image, and likeness without harming their intercollegiate eligibility or athletics scholarship.
- This is not "pay-for-play" where a student-athlete is simply receiving money because of their athletic ability it is a job, a quid pro quo agreement in which value is exchanged between the student-athlete and a third party:
  - This includes publicity activities like personal appearances, autograph sessions, or hosting camps and transactional activities like entering endorsement and sponsorship agreements.
- Student-athlete must engage in these activities as an individual, separate from their CU student-athlete capacity:
  - o Just like any business entity, they must go through the official processes to use CU intellectual property (trademarks, logos, film, photos, institutional productions, etc.) or CU facilities and event spaces.
- Colorado law requires student-athletes disclose their NIL-related activities/agreements to us within 72 hours of making the deal or before their next competition, whichever occurs first:
  - o It is strongly encouraged for student-athletes to report or discuss any potential engagement with CU's compliance office in advance so they can flag any potential NCAA or University issues;
  - o This disclosure process will be facilitated through the <a href="INFLCR Verified">INFLCR Verified</a> app, which is used internally for tracking and monitoring.
- Per Colorado law, student-athletes may contract with a non-relative "professional representative" or a "legal representative" (who must be a licensed attorney) to help them market themselves, arrange partnerships, facilitate relationships with brands, review contracts, etc.
  - o The NCAA rule prohibiting student-athletes from signing with an athletic agent in efforts to secure a professional sports contract remains effective: student-athletes may only receive representation related to their NIL activities;
  - o It is strongly recommended to disclose these representation agreements to the department.
- All international students (not just student-athletes) are heavily restricted in the type of employment activities they are allowed to engage in per their Student Visas; these students are responsible for making sure any employment/compensation activities do not violate immigration regulations.
- Certain sport-specific governing bodies (like the USGA) have their own amateurism rules that are <u>not</u> negated by state law.
- **Buffs with a Brand**, part of CU's Leadership & Career Development Program, exists to educate and support the student-athletes as they explore name, image and likeness opportunities and navigate the related legislation— BWAB will provide programming throughout the school year focusing on brand management, entrepreneurship, and financial literacy.

#### **SEVEN IN COLORADO**

Colorado will play seven games in the state for the 17th time sating back to the 1998 season, but all of those featured a game against Colorado State in Denver, truly a neutral site. With the Texas A&M game in Denver, while technically neutral, it is more of a home game obviously for the Buffs. The last time CU had seven true home games was in 1982; the only other year with more than six was in 1978, when CU played eight home games (including the first five at home – when CU opened 5-0 and allowed exactly 7 points in each of those games).

> The first three or more games are within the state's borders for the eighth time this century (2001, 2002, 2003, 2006, 2008, 2017, 2019, 2021).





#### **OPENING DEPTH CHART NOTES**

The Buffs released their season-opening depth chart on August 30, and for the seventh time in the last nine seasons, CU has more underclassmen than upperclassmen listed (though not a surprise with the NCAA granting an extra year of eligibility). Of the 69 players who are not listed as being out for an extended period of time, **45** are underclassmen (**31** freshmen, **14** sophomores); there are **19** juniors (**16** second-time, three third-time), **two** "super" seniors and **three** graduate transfers (two first-year, one second-year).

- ► The **31** freshmen breakdown into four categories: true (**13**), redshirts (**2**), second-time (**7**, meaning they played as true freshmen in 2020) and third-time (**9**, which means they played less than four games in 2019 and then qualified for the extra year of eligibility due to the NCAA's COVID exception).
- ▶ In both 2016 and 2017, CU did not start a true freshman in any game over the course of the season; that had not happened since 2005. In 2018, true freshmen collectively started 15 games, in 2019, 12 did so and last year, true frosh started seven games (CB Christian Gonzalez 6, WR Brenden Rice 1).

#### **NON-CONFERENCE TWO-FERS**

Not many teams in the so-called "Power 5" schedule two "Power 5" teams in their non-conference slates. Notre Dame technically leads the way with four, not including the agreement to play five ACC teams annually, which then puts it at nine total. Stanford has three scheduled, and just 11 with two, including Colorado. (For season total, add nine Power 5 opponents to the count below to any Pac-12, Big Ten or Big 12 team, and eight to any ACC or SEC team.) A look at who is double-dipping (or more) in 2021:

Clemson (2): vs. Georgia (Sept. 4), at South Carolina (Nov. 27)
Colorado (2): vs. Texas A&M (Sept. 11 in Denver), Minnesota (Sept. 18)
Duke (2): Northwestern (Sept. 18), Kansas (Sept. 25)
Florida State (2): Notre Dame (Sept. 5), at Florida (Nov. 27)
Georgia (2): vs. Clemson (Sept. 4), at Georgia Tech (Nov. 27)
Georgia Tech (2): at Notre Dame (Nov. 20), Georgia (Nov. 27)
Louisville (2): Mississippi (Sept. 5), Kentucky (Nov. 27)

Miami-Fia. (2): vs. Alabama (Sept. 4), Michigan State (Sept. 18)

Notre Dame (4): Purdue (Sept. 18), Wisconsin (Sept. 25), USC (Oct. 23), at Stanford (Nov. 27)

Purdue (2): Oregon State (Sept. 4), at Notre Dame (Sept. 18)

Stanford (3): Kansas State (Sept. 4), at Vanderbilt (Sept. 18), Notre Dame (Nov. 27)

Virginia (2): Illinois (Sept. 11), Notre Dame (Nov. 13)

Virginia Tech (2): at West Virginia (Sept. 18), Notre Dame (Oct. 9)

#### THE BUFFS ON FRIDAY

Colorado has played **43** times on "TGIF" (Friday), seven times to open the season; the Buffaloes are **18-25** on the last day of the work week (15-24 regular season, 3-1 bowl), 4-9 in Boulder, 7-12 on the road, 7-4 at neutral sites (including 4-2 in Denver), 6-8 since joining the Pac-12 Conference and 9-10 in night games. Colorado opened the 1908, 1964, 2014, 2016, 2017, 2018 and 2019 seasons on a Friday; CU's second-ever night game was played on a Friday, against Oklahoma State in Stillwater in 1933. The Buffs have played three Friday night affairs in a season twice, in 2018 and 2019. The bulk of the games have been played in November (a 6-17 record), and the most common opponent has been Nebraska (15 times; 4-11). Here's a look at the games:

Date	Opponent	Result	Date	Opponent	Result	Date	Opponent Result
Nov. 30, 1894	COLORADO MINES	W 18- 0	Nov. 26, 1999	NEBRASKA (OT)	L 30-33	Nov. 25, 2011	at Utah W 17-14
Nov. 25, 1904	^Stanford	L 0-33	Dec. 31, 1999	d—Boston College	W 62-28	Nov. 23, 2012	UTAH L 35-42
Sept. 25, 1908	at Longmont H.S.	W 6- 0	Nov. 24, 2000	at Nebraska	L 32-34	Aug. 29, 2014	*Colorado State (N) L 17-31
Nov. 26, 1915	at Washington	L 0-46	Nov. 23, 2001	NEBRASKA	W 62-36	Nov. 13, 2015	SOUTHERN CALIFORNIA (N) L 24-27
Oct. 6, 1933	at Oklahoma State (N)	W 6- 0	Nov. 29, 2002	at Nebraska	W 28-13	Sept. 2, 2016	*Colorado State (N) W 44- 7
Oct. 12, 1934	at Northern Colorado (N)	L 7-13	Nov. 28, 2003	NEBRASKA	L 22-31	Dec. 2, 2016	e—Washington (N) L 10-41
Oct. 9, 1942	at Utah State (N)	W 31-14	Nov. 26, 2004	at Nebraska	W 26-20	Sept. 1, 2017	*Colorado State (N) W 17- 3
Sept. 18, 1964	at Southern California (N)	L 0-21	Nov. 25, 2005	NEBRASKA	L 3-30	Aug. 31, 2018	*Colorado State (N) W 45-13
Dec. 31, 1971	a—Houston (N)	W 29-17	Nov. 24, 2006	at Nebraska	L 14-37	Sept. 28, 2018	UCLA (N) W 38-16
Oct. 10, 1975	at Miami, Fla. (N)	W 23-10	Nov. 23, 2007	NEBRASKA	W 65-51	Nov. 2, 2018	at Arizona (N) L 34-42
Jan. 1, 1993	<b>b</b> —Syracuse	L 22-26	Nov. 28, 2008	at Nebraska	L 31-40	Aug. 30, 2019	*Colorado State (N) W 52-31
Nov. 29, 1996	at Nebraska	L 12-17	Sept. 11, 2009	at Toledo (N)	L 38-54	Oct. 11, 2019	at Oregon (N) L 3-45
Nov. 28, 1997	NEBRASKA	L 24-27	Nov. 27, 2009	NEBRASKA	L 20-28	Oct. 25, 2019	SOUTHERN CALIFORNIA (N) L 31-35
Nov. 27, 1998	at Nebraska	L 14-16	Nov. 26, 2010	at Nebraska	L 17-45		
Dec. 25, 1998	<b>c</b> —Oregon	W 51-43	Nov. 4, 2011	SOUTHERN CALIFORNIA	(N) L 17-42		

^—in Denver. a—Astro-Bluebonnet Bowl at Houston; b—Fiesta Bowl at Tempe, Ariz.; c—Aloha Bowl at Honolulu; d—Insight.com Bowl at Tucson, Ariz.; e—Pac-12 Championship game at Santa Clara, Calif.

#### **WILSON TO DEBUT AS DC**

New Colorado defensive coordinator **Chris Wilson** will look to join some fine company when the Buffaloes host Northern Colorado in the 2021 season opener. Here's a look at CU's top defensive efforts in the first game of a defensive coordinator since the position evolved in the late 1960s:

# FIRST GAME AS DC / RANKED BY FEWEST POINTS ALLOWED (and others with under 330 yards allowed)

	• · • · · · · · · · · · · · · · · · · ·		mile men de la companya de la compan	iiaoi <b>ee</b> e jarao aiioiioa	,		
Pts	<b>Defensive Coordinator</b>	Date	Opponent	(Score)	Plays	Yards	Avg.
3	Mike Hankwitz	Sept. 10, 1988	vs. Fresno State	(CU, 45-3)	60	177	2.95
3	D.J. Eliot	Sept. 1, 2017	vs. Colorado State in Denver	(CU, 17-3)	80	397	4.96
7	Don James	Sept. 21, 1968	vs. Oregon	(CU, 28-7)	53	191	3.60
7	A.J. Christoff	Sept. 2, 1995	at Wisconsin	(CU, 43-7)	67	297	4.43
10	Dan Radakovich	Sept. 9, 1972	vs. California	(CU, 20-10)	85	377	4.44
19	Ron Collins	Sept. 2, 2006	vs. Montana State	(MSU, 19-10)	70	288	4.11
19	Vince Okruch	Aug. 31, 2002	vs. Colorado State in Denver	(CSU, 19-14)	62	320	5.16
23	Lou Tepper	Sept. 10, 1983	at Michigan State	(MSU, 23-17)	73	329	4.51
27	Kent Baer	Sept. 1, 2013	vs. Colorado State in Denver	(CU, 41-27)	67	295	4.40
28	Jim Leavitt	Sept. 3, 2015	at Hawai'i	(UH, 28-20)	72	302	4.19
31	Dale Evans	Sept. 11, 1982	vs. California	(Cal, 31-17)	69	304	4.41





#### **SEASON OPENERS**

Colorado is **82-44-5** in 131 season openers, with a **54-20-1** record at home, **18-19-3** on the road and **10-5-1** at neutral sites (10-5 in Denver, 0-0-1 in Anaheim). This is CU's first season opener in Boulder since 2009 (CSU). The Buffs have started a season just four times at home since 1997, those coming in 2004, 2005 and 2009 against Colorado State and in 2001 when the Buffs dropped a 24-22 decision to Fresno State in the Jim Thorpe Association Classic. CU was 9-6 in openers as a member of the Big 12 Conference and is 6-4 since joining the Pac-12.

# **SEASON OPENER BESTS**

# A QUICK LOOK AT SOME RECORDS IN SEASON OPENERS BY THE BUFFALOES

#### Individual

Most Rushes: 31, Jarek Broussard vs. UCLA, 2020 (187 yards, 3 TDs) Most Rushing Yards: 217, Mike Pritchard vs. Tennessee, 1990

Most Rushing TDs: 4, Bobby Anderson vs. Tulsa, 1969 Most Pass Attempts: 50, Craig Ochs vs. Fresno State, 2001

Most Pass Completions: 33, Connor Wood vs. Colorado State, 2013
Most Passing Yards: 409, Kordell Stewart vs. Colorado State, 1992
Most Passing TDs: 4, Kordell Stewart vs. Colorado State, 1992 and
4, Joel Klatt vs. Colorado State, 2003

Most Receptions: 11, Laviska Shenault vs. Colorado State, 2018

10, on three occasions

Most Receiving Yards: 222, Walter Stanley vs. Texas Tech, 1981

211, Laviska Shenault vs. Colorado State, 2018

Most Receiving TDs: 2, on several occasions (last: Nelson Spruce vs. CSU, 2014)

Most Total Offense: 430, Kordell Stewart vs. Colorado State, 1992

Most Tackles: 25, Brian Cabral vs. Stanford, 1977

Most Interceptions: 3, Malcolm Miller vs. Kansas, Sept. 24, 1949

#### <u>Team</u>

**Most First Downs:** 30, vs. NE Louisiana in 1994 **Most Rushes:** 79, vs. California in 1975

Most Rushing Yards: 446, vs. Fresno State in 1988
Most Pass Attempts: 51, vs. Fresno State in 2001
Most Pass Completions: 31, vs. Fresno State in 2001
Most Passing Yards: 409, vs. Colorado State in 1992
Most Passing Plays: 94, vs. Colifornia in 1975

Most Total Plays: 94, vs. California in 1975 Most Total Offense: 649, vs. NE Louisiana in 1994

Least Total Offense Allowed: 90, by Colorado Mines in 1942

Most Points: 61, vs. Drake in 1954 (61-0) Most Points Allowed: 56, by UCLA in 1980 (14-56)

#### **SEASON OPENER TRENDS**

Here is a quick look at some team statistical trends over the last **36** Colorado season openers (#—denotes in Denver; %—denotes at Anaheim):

Sept. 6, 1986   COLORADO STATE   W 23-10   40.665   — 26   73.588   2   9-3-0   46   0   82.404   19   22   82   0   41-23-1   208   1   63.200   KCNC (I)	Date	Opponent	Result	Attend.	Rank CU Opp	CU FD	Rushing att yds td	Passing a-c-i vds td	Tot Off no yds	Opp FD	Rushing att yds td	Passing a-c-i vds	Tot		TV
Sept. 12, 1987 OREGON   L 7-10   40,521     14   44   191   1   19   8-2   13   0   63 304   19   46   129   1   30-15-2   156   0   76   285   KONC (I)															
Sept. 12, 1987   OREGON   L. 7-10   40,521     19   52,267   1 18-7-2   87 0   70,354   15   46 102 0   24-16-0   175 1 70 277   KONC (I)															
Sept. 10, 1988															
Sept. 4, 1989   TEXAS (N)   W 27-6   47.269   14     16   55.290   2   13-7-1   95   16   8385   14   33-69   0   35-12-0   190   0   68.268   ESPN															
Regit   Fig.   Regit															
Sept. 7, 1991   WYOMING (N)															
Sept. 5, 1992         COLORADO STATE         W 37-17         52,164         12         22         34 134 0         36-21-1 409 4         70 543         17         45 267 2         23-10-0 115 0         68 382         KCNC (I)           Sept. 4, 1993         TEXAS (N)         W 36-14         52,125 11         27         47 270 1         34-21-0 260 3         81 530         26         39 142 1         49-24-4 366 1         88 508         ESPN           Sept. 3, 1993         NORTHEAST LOUISIANA         W 48-13 48,114         8         30 45 407 6         24-18-1 242 1         96 49         21         37 64 0         37-25-0 255 1         74 37 90         KCNC (I)           Sept. 2, 1995         at Wisconsin (N)         W 43-7         79,015         14         21         21         43 229 1         25-18-0 278 3         68 507         18         41 122 1         26-14-2 175 0         67 297         ABC           Aug. 31, 1996         WASHINGTON STATE         W 31-21 53,416         8         24 17 31 122 1         28-18-1 223 2         59 345         14         33 70 0         22-14-2 215 3         5285 5         FSN I)           Sept. 4, 1999         #—Colorado State (N)         W 42-14         76,036         — 15         23 35 147 1         32-10 257 3         67															
Sept. 4, 1993         TEXAS (N)         W 36-14         52,125         11         — 27         47 270 1         34-21-0         260 3         81 530         26         39 142 1         49-24-4         366 1         88 508         ESPN           Sept. 2, 1995         at Wisconsin (N)         W 48-13         48,114         8         — 30         45 407 6         24-18-1         26 96-99         21         37 64 0         37-25-0         255 1         73 73 9         KONC (I)           Sept. 2, 1995         at Wisconsin (N)         W 43-7         79.015         14         21         21         43 229 1         25-18-0         278 3         86 507         18         41 122 1         21-61-42         215 3         56 80         50         71         80         14         32 31         1989         4000000000000000000000000000000000000															
Sept. 3, 1994         NORTHEAST LOUISIANA         W 48-13         48,114         8         30         45,407 6         24-18-1         242 1         69 649         21         37 64 0         37-25-0         255 1         74,319         KCNC (I)           Sept. 2, 1995         at Wisconsin (N)         W 43-7         79,015         14         21         21         42,21         28 3         86 507         18         41 122 1         26-14-2         175 0         67 297         ABC           Aug. 31, 1996         WASHINGTON STATE         W 31-21         53,416         8         24         17         31 122 1         28-18-1         223 2         59 345         14         33 70 0         22-14-2         215 3         55 285         FSN (r)           Sept. 5, 1998         #—Colorado State (N)         W 42-14         76,036         —         15         23         35 147 1         32-21-0 257 3         67 404         19         38 78 1         28-13-0 124 1         62 02         ESPN           Sept. 4, 2999         #—Colorado State (N)         W 42-14         76,036         —         15         23         35 147 1         32-21-0 257 3         67 404         19         38 79 1         28-13-0 102 1         66 202         ESPN															
Sept. 2, 1995         at Wisconsin (N)         W 43-7         79.015         14         21         21         43.29         1         25-18-0         278         3         68.507         18         411.22         1         26-14-2         175.0         67.297         ABC           Aug. 31, 1996         WASHINGTON STATE         W 37-19         15,481         5         23         46.192         1         40-22-1         278         3         86.70         9         21         5         1         31-11         163         1         54         168         ABC         17         31 122         21         25         38         1         33-13-1         163         1         48         ABC         17         31 122         21         25-18-0         25         3         64         90         21         5         31-14         21         21-20         25         3         67         40         19         38         78         1         26-14-2         16         60         20         ESPN         2         30         31         66         92         21         5         23         35         14         13         27-12         21         18         11															
Aug. 31, 1996 WASHINGTON STATE W 37-19 51,481 5 — 23 46 192 1 40-22-1 278 3 86 470 9 21 5 1 33-13-1 163 1 54 168 ABC (r)  Sept. 6, 1997 COLORADO STATE W 31-21 53,416 8 24 17 31 122 1 28-18-1 223 2 59 345 14 33 70 0 22-14-2 215 3 55 285 FSN (r)  Sept. 5, 1998 #—Colorado State (N) W 42-14 76,036 — 15 23 35 147 32-21-0 257 3 67 404 19 38 78 1 28-13-0 124 1 66 202 ESPN  Sept. 4, 1999 #—Colorado State (N) L 14-41 73,438 14 — 23 36 82 0 49-30-4 291 2 85 373 12 38 227 3 18-10-0 109 1 56 336 FSN  Sept. 2, 2000 #—Colorado State L 24-28 67,466 23 — 29 45 224 2 39-25-0 308 1 84 532 17 28 65 0 30-19-2 327 4 58 392 ESPN2  Aug. 26, 2001 FRESNO STATE (N) L 22-24 47,762 — 23 31 66 0 51-31-2 346 2 82 412 17 38 152 3 24-11-1 168 0 62 320 ESPN2  Aug. 31, 2002 #—Colorado State L 14-19 75,531 7 — 19 48 170 1 27-14-1 199 0 75 369 17 38 152 3 24-11-1 168 0 62 320 ESPN2  Aug. 30, 2003 #—Colorado State (N) W 42-35 76,219 — 23 17 43 102 2 34-21-0 402 4 77 504 24 39 246 2 40-18-1 339 3 79 585 ESPN  Sept. 4, 2004 COLORADO STATE (N) W 27-24 54,954 — 20 45 255 2 25-13-1 117 0 70 372 2 3 28 44 1 42-29-1 403 2 70 447 FSN  Sept. 2, 2006 MONTANA STATE W 31-28 54,972 — 19 29 113 3 32-22-1 283 0 62 396 21 34 95 1 43-28-4 291 3 77 386 TBS  Sept. 1, 2007 #—Colorado State (N) W 31-28 68,133 — 12 32 106 1 22-8-0 110 0 54 216 16 35 50 0 35-24-0 281 170 288 none  Sept. 1, 2007 #—Colorado State (N) W 31-28 68,133 — 18 28 129 1 32-18-1 212 60 330 25 56 157 1 27-20-1 229 3 8 3386 FSN  Sept. 4, 2010 #—Colorado State (N) W 31-28 54,972 — 19 36 153 3 29-20-1 214 1 65 367 18 26 77 0 38-27-2 187 1 64 258 FSN  Sept. 1, 2017 #—Colorado State (N) W 31-28 56,079 — 17 29 58 0 41-22-0 187 2 70 245 19 44 125 0 21-14-0 173 2 65 298 FSN  Sept. 1, 2010 #—Colorado State (N) W 31-28 56,079 — 17 29 58 0 41-22-0 187 2 70 245 19 44 125 0 21-14-0 173 2 65 298 FSN  Sept. 1, 2011 #—Colorado State (N) W 42-7 59,601 — 24 37 109 0 46-33-0 400 3 371 14 34 100 0 38-19-2 202 3 72 302 CBS-SN  Sept. 1, 2012 #—Colorado State (N) W 44-7 69,650 — 24 37 109 0 46-33-0 400 3 371 1 4 34 100 0					-										
Sept. 5, 1998         #—Colorado State (N)         W 42-14         76,036         — 15         23         35 147 1         32-21-0         257 3         67 404         19         38 78 1         28-13-0         124 1         66 202         ESPN           Sept. 4, 1999         #—Colorado State (N)         L 14-41         73,438         14         — 23         36 82 0         49-30-4         291 2         85 373         12         38 227 3         18-10-0         109 1         56 336         FSN           Sept. 2, 2000         #—Colorado State         L 24-28         67,466         23         — 29         45 224 2         39-25-0         308 1         84 532         17         28 65 0         30-19-2         327 4         58 392         ESPN2           Aug. 31, 2002         #—Colorado State         L 14-19         75,531         7         — 19         48 170 1         27-14-1         199 0         75 369         17         38 152 3         24-11-1         168 0         62 320         ESPN2           Aug. 30, 2003         #—Colorado State (N)         W 42-35         76,219         — 23         17         43 102 2         34-21-0         402 4         77.504         24         39 246 2         40-18-1         39 39         79 585						23									
Sept. 4, 1999 #—Colorado State (N)         L 14-41         73,438         14         23         36 82 0         49-30-4         291 2         85 373         12         38 227 3         18-10-0         109 1         56 336         FSN           Sept. 2, 2000 #—Colorado State         L 24-28         67,466         23         — 29         45 224 2         39-25-0         308 1         84 532         17         28 65 0         30-19-2         327 4         58 392         ESPN2           Aug. 26, 2001 FRESNO STATE (N)         L 22-24         47,762         — 23         31 66 0         51-31-2         346 2         82 412         17         35 89 2         36-21-0         198 1         71 287 ESPN2           Aug. 31, 2002 #—Colorado State         L 14-19         75,551         7         19 48 170 1         27-14-1         199 0         75 369         17         38 152 3         24-11-1         180 6         62 320 ESPN2           Aug. 30, 2003 #—Colorado State (N)         W 42-35         76,219         — 23         17         43 102 2         34-21-0         402 4         77 504         24         39 246 2         40-18-1         339 3         79 585 ESPN           Sept. 4, 2004 COLORADO STATE (N)         W 27-24         54,954         —         20					8 24					14	33 70 0				
Sept. 2, 2000 #—Colorado State         L 24-28         67,466         23         — 29         45 224 2         39-25-0         308 1         84 532         17         28 65 0         30-19-2         327 4         58 392         ESPN2           Aug. 26, 2001 FRESMO STATE (N)         L 22-24         47,762 — — 23         31 66 0         51-31-2         346 2         82 412         17         35 89 2         36-21-0         198 1         71 287         ESPN2           Aug. 31, 2002 #—Colorado State (N)         #—Colorado State (N)         W 42-35         76,219         — 23         17         43 102 2         34-21-0         402 4         77 504         24         39 246 2         40-18-1         333         79 585         ESPN2           Sept. 4, 2004 COLORADO STATE (N)         W 42-35 76,219         — 20         45 255 2         25-13-1         117 0         70 372         23         28 44 1         42-29-1         403 2         70 447 FSN           Sept. 3, 2005 COLORADO STATE (N)         W 31-28 54,972         — 19         29 113 3         33-22-1         283 0         62 396         21         34 95 1         43-28-4         291 3         77 386 TBS           Sept. 1, 2007 #—Colorado State (N)         W 31-28 68,133         — 19         29 113 3         33-218-1	Sept. 5, 1998	#Colorado State (N)	W 42-14	76,036	<del>-</del> 15	23	35 147 1	32-21-0 257 3	67 404	19	38 78 1	28-13-0 12-	1 66	202	ESPN
Aug. 26, 2001 FRESNO STATE (N) L 22-24 47.762 — 23 31 66 0 51-31-2 346 2 82 412 17 35 89 2 36-21-0 198 1 71 287 ESPN2 Aug. 31, 2002 #—Colorado State L 14-19 75.531 7 — 19 48 170 1 27-14-1 199 0 75 369 17 38 152 3 24-11-1 168 0 62 320 ESPN2 Aug. 30, 2003 #—Colorado State (N) W 42-35 76.219 — 23 17 43 102 2 34-21-0 402 4 77 504 24 39 246 2 40-18-1 339 3 79 585 ESPN Sept. 4, 2004 COLORADO STATE (N) W 27-24 54,954 — 20 45 255 2 25-13-1 117 0 70 372 23 28 44 1 42-29-1 403 2 70 447 FSN Sept. 3, 2005 COLORADO STATE (N) W 31-28 54,972 — 19 29 113 3 33-22-1 283 0 62 396 21 34 95 1 43-28-4 291 3 77 386 TBS Sept. 2, 2006 MONTANA STATE L 10-19 45.513 — 12 32 106 1 22-8-0 110 0 54 216 16 35 50 0 35-24-0 238 1 70 288 none Sept. 1, 2007 #—Colorado State (OT) W 31-28 68,133 — 18 28 129 1 32-18-1 201 2 60 330 25 56 157 1 27-20-1 229 3 83 386 FSN Sept. 4, 2010 #—Colorado State (N) W 38-17 69,619 — 19 36 153 3 29-20-1 214 1 65 367 18 26 71 0 38-27-2 187 1 64 258 FSN Sept. 4, 2010 #—Colorado State W 24-3 60,989 — 18 35 115 1 25-17-1 192 2 60 307 14 25 49 0 32-24-3 196 0 58 245 The Mtn Sept. 3, 2011 at Hawai' L 17-34 35,645 — 15 28 17 0 30-16-1 223 2 58 240 19 32 165 3 32-20-0 178 1 65 343 ESPN2 Sept. 1, 2012 #—Colorado State W 41-27 59,601 — 24 37 109 0 46-33-0 400 3 83 509 16 28 94 2 39-22-0 201 0 67 295 CBS-SN Sept. 3, 2015 #—Colorado State (N) L 17-31 63,363 — 22 34 134 0 39-24-0 241 2 73 375 27 45 266 3 23-13-0 134 1 68 400 FS-1 Sept. 3, 2015 #—Colorado State (N) L 17-31 63,363 — 22 34 134 0 39-24-0 241 2 73 375 27 45 266 3 23-13-0 134 1 68 400 FS-1 Sept. 3, 2016 #—Colorado State (N) L 17-31 63,363 — 22 35 52 ESPN Sept. 3, 2016 #—Colorado State (N) W 44-7 69,850 — 28 56 260 4 33-23-1 518 1 89 578 12 35 160 0 29-12-2 63 1 64 225 ESPN Sept. 1, 2017 #—Colorado State (N) W 45-13 70,158 — 28 56 260 4 33-23-1 318 1 89 578 12 35 160 0 29-12-2 63 1 64 225 ESPN Sept. 1, 2017 #—Colorado State (N) W 45-13 70,158 — 23 40 258 2 25-22-1 338 4 65 596 20 39 103 0 37-19-1 181 1 76 284 CBS-SN	Sept. 4, 1999	#—Colorado State (N)	L 14-41	73,438	14 —	23	36 82 0	49-30-4 291 2	85 373	12	38 227 3	18-10-0 109	1 56	336	FSN
Aug. 31, 2002         #—Colorado State         L 14-19         75,531         7         19         48 170 1         27-14-1         199 0         75 369         17         38 152 3         24-11-1         168 0         62 320         ESPN2           Aug. 30, 2003         #—Colorado State (N)         W 42-35         76,219         — 23         17         43 102 2         34-21-0         402 4         77 504         24         39 246 2         40-18-1         339 3         79 585         ESPN           Sept. 4, 2004         COLORADO STATE (N)         W 27-24         54,954         — 20         45 255 2         25-13-1         117 0         70 372         23         28 44 1         42-29-1         403 2         70 447         FSN           Sept. 3, 2005         COLORADO STATE (N)         W 31-28         54,972         — 19         32 106 1         22-80 110 0         54 216 16         35 50 0         35-24-0         238 1         70 288 none           Sept. 1, 2006         MONTANA STATE         L 10-19 45,513         — 12         32 106 1         22-80 110 0         54 216 16         35 50 0         35-24-0         238 1         70 288 none           Sept. 1, 2007         #—Colorado State (N)         W 31-28 68,133         — 19         36 153 3	Sept. 2, 2000	#—Colorado State	L 24-28	67,466	23 —	29	45 224 2	39-25-0 308 1	84 532	17	28 65 0	30-19-2 32	4 58	392	ESPN2
Aug. 30, 2003 #—Colorado State (N) W 42-35 76,219 — 23 17 43 102 2 34-21-0 402 4 77 504 24 39 246 2 40-18-1 339 3 79 585 ESPN  Sept. 4, 2004 COLORADO STATE (N) W 27-24 54,954 — 20 45 255 2 25-13-1 117 0 70 372 23 28 44 1 42-29-1 403 2 70 447 FSN  Sept. 3, 2005 COLORADO STATE W 31-28 54,972 — 19 29 113 3 33-22-1 283 0 62 396 21 34 95 1 43-28-4 291 3 77 386 TBS  Sept. 2, 2006 MONTANA STATE L 10-19 45,513 — 12 32 106 1 22-8-0 110 0 54 216 16 35 50 0 35-24-0 238 1 70 288 none  Sept. 1, 2007 #—Colorado State (OT) W 31-28 68,133 — 18 28 129 1 32-18-1 201 2 60 330 25 56 157 1 27-20-1 229 3 83 386 FSN  Aug. 31, 2008 #—Colorado State (N) W 38-17 69,619 — 19 36 153 3 29-20-1 214 1 65 367 18 26 71 0 38-27-2 187 1 64 258 FSN  Sept. 6, 2009 COLORADO STATE (N) L 17-23 53,168 — 13 21 29 1 40-24-1 222 1 61 251 14 45 168 1 17-10-2 208 1 62 376 FSN  Sept. 3, 2011 at Hawai'i L 17-34 35,645 — 15 28 17 0 30-16-1 223 2 58 240 19 32 165 3 33-20-0 178 1 65 343 ESPN2  Sept. 1, 2012 #—Colorado State W 41-27 59,601 — 24 37 109 0 46-33-0 400 3 83 509 16 28 94 2 39-22-0 201 0 67 295 CBS-SN  Aug. 29, 2014 #—Colorado State W 41-27 59,601 — 24 37 109 0 46-33-0 400 3 83 509 16 28 94 2 39-22-0 201 0 67 295 CBS-SN  Aug. 29, 2014 #—Colorado State (N) L 17-31 63,363 — 22 34 134 0 39-24-0 241 2 73 375 27 45 266 3 23-13-0 134 1 68 400 FS-1  Sept. 1, 2013 #—Colorado State (N) L 17-31 63,363 — 22 34 134 0 39-24-0 241 2 73 375 27 45 266 3 23-13-0 134 1 68 400 FS-1  Sept. 3, 2015 at Hawai'i (N) L 20-28 19,511 — 23 53 215 2 40-23-1 156 0 93 371 14 34 100 0 38-13-0 134 1 68 400 FS-1  Sept. 1, 2017 #—Colorado State (N) W 45-13 70,158 — 28 56 660 4 33-23-0 318 1 89 578 12 35 162 0 29-12-2 20 3 7 2 300 0 80 397 PAC12  Aug. 31, 2018 #—Colorado State (N) W 45-13 70,158 — 23 40 258 2 25-22-1 338 4 65 596 20 39 103 0 37-19-1 181 1 76 284 CBS-SN	Aug. 26, 2001	FRESNO STATE (N)	L 22-24	47,762		23	31 66 0	51-31-2 346 2	82 412	17	35 89 2	36-21-0 198	1 71	287	ESPN2
Sept. 4, 2004         COLORADO STATE (N)         W 27-24         54,954         —         20         45 255 2         25-13-1         117 0         70 372         23         28 44 1         42-29-1         403 2         70 447         FSN           Sept. 3, 2005         COLORADO STATE         W 31-28         54,972         —         19         29 113 3         33-22-1         283 0         62 396         21         34 95 1         43-28-4         291 3         77 386         TBS           Sept. 2, 2006         MONTANA STATE         L 10-19         45,513         —         12         32 106 1         22-8-0         110 0         54 216         16         35 50 0         35-24-0         238 1         70 288         none           Sept. 1, 2007         #—Colorado State (OT)         W 31-28         68,133         —         18         28 129 1         32-18-1         201 2         60 330         25         56 157 1         27-20-1         229 3         33 386         FSN           Aug. 31, 2008         #—Colorado State (N)         W 38-17 69,619         —         13         21 29 1         40-24-1         222 1         61 251         14         45 168 1         17-10-2         208 1         62 376         FSN	Aug. 31, 2002	#—Colorado State	L 14-19	75,531	7 —	19	48 170 1	27-14-1 199 0	75 369	17	38 152 3	24-11-1 16	0 62	320	ESPN2
Sept. 3, 2005         COLORADO STATE         W 31-28         54,972         —         19         29 113 3         33-22-1         283 0         62 396         21         34 95 1         43-28-4         291 3         77 386         TBS           Sept. 2, 2006         MONTANA STATE         L 10-19         45,513         —         12         32 106 1         22-8-0         110 0         54 216         16         35 50 0         35-24-0         238 1         70 288 none           Sept. 1, 2007         #—Colorado State (N)         W 31-28         68,133         —         18         28 129 1         32-18-1         201 2         60 330         25         56 157 1         27-20-1         229 3         33 386         FSN           Aug. 31, 2008         #—Colorado State (N)         W 38-17         69,619         —         19         36 153 3         29-20-1         214 1         65 367         18         26 71 0         38-27-2         187 1         64 258         FSN           Sept. 6, 2009         COLORADO STATE (N)         L 17-23         53,168         —         13         21 29 1         40-24-1         222 1         61 251         14         45 168 1         17-10-2         208 1         62 376         FSN	Aug. 30, 2003	#Colorado State (N)	W 42-35	76,219	<b>—</b> 23	17	43 102 2	34-21-0 402 4	77 504	24	39 246 2	40-18-1 339	3 79	585	ESPN
Sept. 2, 2006         MONTANA STATE         L 10-19         45.513         —         12         32 106 1         22- 8-0         110 0         54 216         16         35 50 0         35-24-0         238 1         70 288 none           Sept. 1, 2007         #—Colorado State (N)         W 31-28         68,133         —         18         28 129 1         32-18-1         201 2         60 330         25         56 157 1         27-20-1         229 3         83 386         FSN           Aug. 31, 2008         #—Colorado State (N)         W 38-17         69,619         —         19         36 153 3         29-20-1         214 1         65 367         18         26 71 0         38-27-2         187 1         64 258         FSN           Sept. 6, 2009         COLORADO STATE (N)         L 17-23         53,168         —         13         21 29 1         40-24-1         222 1         61 251         14         45 168 1         17-10-2         208 1         62 376         FSN           Sept. 4, 2010         #—Colorado State         W 24-3         60,989         —         18         35 15 1         25-17-1         192 2         60 307         14         25 49 0         33-24-3         196 0         58 245         The Mtn	Sept. 4, 2004	COLORADO STATE (N)	W 27-24	54,954		20	45 255 2	25-13-1 117 0	70 372	23	28 44 1	42-29-1 40	2 70	447	FSN
Sept. 1, 2007 #—Colorado State (OT)         W 31-28 68,133         —         18         28 129 1         32-18-1         201 2         60 330         25         56 157 1         27-20-1         229 3         83 386         FSN           Aug. 31, 2008 #—Colorado State (N)         W 38-17 69,619         —         19         36 153 3         29-20-1         21 4 1         65 367         18         26 71 0         38-27-2         187 1         64 258         FSN           Sept. 6, 2009 COLORADO STATE (N)         L 17-23         53,168         —         13         21 29 1         40-24-1         222 1         61 251         14         45 168 1         17-10-2         208 1         62 376         FSN           Sept. 4, 2010 #—Colorado State         W 24-3         60,989         —         18         35 115 1         25-17-1         192 2         60 307         14         25 49 0         33-24-3         196 0         58 245         The Mtn           Sept. 3, 2011 at Hawai'i         L 17-34         35,645         —         15         28 17 0         30-16-1         223 2         58 240         19         32 165 3         33-20-0         178 1         65 343         ESPN2           Sept. 1, 2013 #—Colorado State         L 17-22         58,607	Sept. 3, 2005	COLORADO STATE	W 31-28	54,972		19	29 113 3	33-22-1 283 0	62 396	21	34 95 1	43-28-4 29	3 77	386	TBS
Aug. 31, 2008         #—Colorado State (N)         W 38-17         69,619         —         19         36 153 3         29-20-1         214 1         65 367         18         26 71 0         38-27-2         187 1         64 258         FSN           Sept. 6, 2009         COLORADO STATE (N)         L 17-23         53,168         —         13         21 29 1         40-24-1         222 1         61 251         14         45 168 1         17-10-2         208 1         62 376         FSN           Sept. 4, 2010         #—Colorado State         W 24-3         60,989         —         18         35 115 1         25-17-1         192 2         60 307         14         25 49 0         33-24-3         196 0         58 245         The Mtn           Sept. 1, 2012         #—Colorado State         L 17-23         35,645         —         15         28 17 0         30-16-1         223 2         58 240         19         32 165 3         33-20-0         178 1         65 343         ESPN2           Sept. 1, 2013         #—Colorado State         L 17-22         58,607         —         17         29 58 0         41-22-0         187 2         70 245         19         44 125 0         21-14-0         173 2         65 298         FX	Sept. 2, 2006	MONTANA STATE	L 10-19	45,513		12	32 106 1	22- 8-0 110 0	54 216	16	35 50 0	35-24-0 23	1 70	288	none
Sept. 6, 2009         COLORADO STATE (N)         L 17-23         53,168         —         13         21         29         1         40-24-1         222         1         61 251         14         45 168 1         17-10-2         208 1         62 376         FSN           Sept. 4, 2010         #—Colorado State         W 24-3         60,989         —         18         35 115 1         25-17-1         192 2         60 307         14         25 49 0         33-24-3         196 0         58 245         The Mtn           Sept. 3, 2011         at Hawai'i         L 17-34         35,645         —         15         28 17 0         30-16-1         223 2         58 240         19         32 165 3         33-20-0         178 1         65 343         ESPN2           Sept. 1, 2012         #—Colorado State         L 17-22         58,607         —         17         29 58 0         41-22-0         187 2         70 245         19         44 125 0         21-14-0         173 2         65 298         FX           Sept. 1, 2013         #—Colorado State (N)         L 17-31         63,363         —         22         34 134 0         39-24-0         241 2         73 375         27         45 266 3         23-31-3         134 1	Sept. 1, 2007	#-Colorado State (OT)	W 31-28	68,133		18	28 129 1	32-18-1 201 2	60 330	25	56 157 1	27-20-1 229	3 83	386	FSN
Sept. 4, 2010 #—Colorado State         W 24-3 60,989 — 18         18         35 115 1         25-17-1 192 2         60 307         14         25 49 0         33-24-3 196 0         58 245 The Mtn           Sept. 3, 2011 at Hawai'i         L 17-34 35,645 — 15         15         28 17 0         30-16-1 223 2         58 240 19         32 165 3         33-20-0 178 1         65 343 ESPN2           Sept. 1, 2012 #—Colorado State         L 17-22 58,607 — 17         17         29 58 0         41-22-0 187 2         70 245 19         44 125 0         21-14-0 173 2         65 298 FX           Sept. 1, 2013 #—Colorado State         W 41-27 59,601 — 24         37 109 0         46-33-0 400 3         83 509 16         28 94 2         39-22-0 201 0         67 295 CBS-SN           Aug. 29, 2014 #—Colorado State (N)         L 17-31 63,363 — 22         22 34 134 0         39-24-0 241 2         73 375 2         27 45 266 3         23-13-0 134 1         68 400 FS-1           Sept. 3, 2015 at Hawai'i (N)         L 20-28 19,511 — 23         23 515 2         40-23-1 156 0         93 371 14         34 100 0         38-19-2 202 3         72 302 CBS-SN           Sept. 2, 2016 #—Colorado State (N)         W 44-7 69,850 — 28         56 260 4         33-23-0 118 1         89 578 12         35 162 0         29-12-2 63 1         64 225 ESPN           Sept. 1, 2017 #—Colorado	Aug. 31, 2008	#—Colorado State (N)	W 38-17	69,619		19	36 153 3	29-20-1 214 1	65 367	18	26 71 0	38-27-2 18	1 64	258	FSN
Sept. 3, 2011         at Hawai'i         L 17-34         35,645         —         15         28 17 0         30-16-1         223 2         58 240         19         32 165 3         33-20-0         178 1         65 343         ESPN2           Sept. 1, 2012         #—Colorado State         L 17-22         58,607         —         17         29 58 0         41-22-0         187 2         70 245         19         44 125 0         21-14-0         173 2         65 298         FX           Sept. 1, 2013         #—Colorado State         W 41-27         59,601         —         24         37 109 0         46-33-0         400 3         83 509         16         28 94 2         39-22-0         201 0         67 295         CBS-SN           Aug. 29, 2014         #—Colorado State (N)         L 17-31         63,363         —         22         34 134 0         39-24-0         241 2         73 375         27         45 266 3         23-13-0         134 1         68 400         FS-1           Sept. 3, 2015         at Hawai'i (N)         L 20-28         19,511         —         23         53 215 2         40-23-1         156 0         93 371         14         34 100 0         38-19-2         202 2         72 302 CBS-SN	Sept 6, 2009	COLORADO STATE (N)	L 17-23	53,168		13	21 29 1	40-24-1 222 1	61 251	14	45 168 1	17-10-2 208	1 62	376	FSN
Sept. 1, 2012         #—Colorado State         L 17-22         58,607         —         17         29 58 0         41-22-0 187 2         70 245         19         44 125 0         21-14-0 173 2         65 298         FX           Sept. 1, 2013         #—Colorado State         W 41-27         59,601         —         24         37 109 0         46-33-0 400 3         83 509         16         28 94 2         39-22-0 201 0         67 295         CBS-SN           Aug. 29, 2014         #—Colorado State (N)         L 17-31         63,363         —         22         34 134 0         39-24-0 241 2         73 375         27         45 266 3         23-13-0 134 1         68 400         FS-1           Sept. 3, 2015         at Hawai'i (N)         L 20-28         19,511         —         23         53 215 2         40-23-1 156 0         93 371         14         34 100 0         38-19-2 202 3         72 302         CBS-SN           Sept. 2, 2016         #—Colorado State (N)         W 44-7         69,850         —         28         56 260 4         33-23-0 318 1         89 578         12         35 162 0         29-12-2 63 1         64 225         ESPN           Sept. 1, 2017         #—Colorado State (N)         W 17- 3         73,932         —         19	Sept. 4, 2010	#—Colorado State	W 24- 3	60,989		18	35 115 1	25-17-1 192 2	60 307	14	25 49 0	33-24-3 19	0 58	245	The Mtn
Sept. 1, 2013 #—Colorado State         W 41-27         59,601         — 24         37 109 0         46-33-0 400 3         83 509         16         28 94 2         39-22-0 201 0         67 295         CBS-SN           Aug. 29, 2014 #—Colorado State (N)         L 17-31         63,363         — 22         34 134 0         39-24-0 241 2         73 375         27         45 266 3         23-13-0 134 1         68 400         FS-1           Sept. 3, 2015 at Hawai'i (N)         L 20-28         19,511         — 23         53 215 2         40-23-1 156 0         93 371         14         34 100 0         38-19-2 202 3         72 302         CBS-SN           Sept. 2, 2016 #—Colorado State (N)         W 44-7         69,850         — 28         56 260 4         33-23-0 318 1         89 578         12         35 162 0         29-12-2 63 1         64 225         ESPN           Sept. 1, 2017 #—Colorado State (N)         W 17- 3         73,932         — 19         38 143 1         29-21-2 202 1         67 345         23         33 88 0         47-24-2 309 0         80 397         PAC12           Aug. 31, 2018 #—Colorado State (N)         W 45-13         70,158         — 23         40 258 2         25-22-1         338 4         65 596         20         39 103 0         37-19-1         181 1	Sept. 3, 2011	at Hawai'i	L 17-34	35,645		15	28 17 0	30-16-1 223 2	58 240	19	32 165 3	33-20-0 178	1 65	343	ESPN2
Aug. 29, 2014       #—Colorado State (N)       L 17-31       63,363       —       22       34 134 0       39-24-0       241 2       73 375       27       45 266 3       23-13-0       134 1       68 400       FS-1         Sept. 3, 2015       at Hawai'i (N)       L 20-28       19,511       —       23       53 215 2       40-23-1       156 0       93 371       14       34 100 0       38-19-2       202 3       72 302       CBS-SN         Sept. 2, 2016       #—Colorado State (N)       W 44-7       69,850       —       28       56 260 4       33-23-0       318 1       89 578       12       35 162 0       29-12-2       63 1       64 225       ESPN         Sept. 1, 2017       #—Colorado State (N)       W 17-3       73,932       —       19       38 143 1       29-21-2       202 1       67 345       23       33 88 0       47-24-2       309 0       80 397       PAC12         Aug. 31, 2018       #—Colorado State (N)       W 45-13       70,158       —       23       40 258 2       25-22-1       338 4       65 596       20       39 103 0       37-19-1       181 1       76 284       CBS-SN	Sept. 1, 2012	#-Colorado State	L 17-22	58,607		17	29 58 0	41-22-0 187 2	70 245	19	44 125 0	21-14-0 17	2 65	298	FX
Sept. 3, 2015         at Hawai'i (N)         L 20-28         19,511         —         23         53 215         2         40-23-1         156         0         93 371         14         34 100         0         38-19-2         202         3         72 302         CBS-SN           Sept. 2, 2016         #—Colorado State (N)         W 44-7         69,850         —         28         56 260         4         33-23-0         318         1         89 578         12         35 162         0         29-12-2         63 1         64 225         ESPN           Sept. 1, 2017         #—Colorado State (N)         W 17-3         73,932         —         19         38 143 1         29-21-2         202 1         67 345         23         33 88 0         47-24-2         309 0         80 397         PAC12           Aug. 31, 2018         #—Colorado State (N)         W 45-13         70,158         —         23         40 258 2         25-22-1         338 4         65 596         20         39 103 0         37-19-1         181 1         76 284         CBS-SN	Sept. 1, 2013	#Colorado State	W 41-27	59,601		24	37 109 0	46-33-0 400 3	83 509	16	28 94 2	39-22-0 20	0 67	295	CBS-SN
Sept. 2, 2016 #—Colorado State (N)         W 44- 7         69,850 — —         28         56 260 4         33-23-0         318 1         89 578         12         35 162 0         29-12-2         63 1         64 225         ESPN           Sept. 1, 2017 #—Colorado State (N)         W 17- 3         73,932 — —         19         38 143 1         29-21-2         202 1         67 345         23         33 88 0         47-24-2         309 0         80 397         PAC12           Aug. 31, 2018 #—Colorado State (N)         W 45-13         70,158 — —         23         40 258 2         25-22-1         338 4         65 596         20         39 103 0         37-19-1         181 1         76 284         CBS-SN	Aug. 29, 2014	#-Colorado State (N)	L 17-31	63,363		22	34 134 0	39-24-0 241 2	73 375	27	45 266 3	23-13-0 13-	1 68	400	FS-1
Sept.     1, 2017     #—Colorado State (N)     W 17-3     73,932     —     19     38 143 1     29-21-2     202 1     67 345     23     33 88 0     47-24-2     309 0     80 397     PAC12       Aug.     31, 2018     #—Colorado State (N)     W 45-13     70,158     —     23     40 258 2     25-22-1     338 4     65 596     20     39 103 0     37-19-1     181 1     76 284     CBS-SN	Sept. 3, 2015	at Hawai'i (N)	L 20-28	19,511		23	53 215 2	40-23-1 156 0	93 371	14	34 100 0	38-19-2 202	3 72	302	CBS-SN
Aug. 31, 2018 #—Colorado State (N) W 45-13 70,158 — — 23 40 258 2 25-22-1 338 4 65 596 20 39 103 0 37-19-1 181 1 76 284 CBS-SN	Sept. 2, 2016	#-Colorado State (N)	W 44- 7	69,850		28	56 260 4	33-23-0 318 1	89 578	12	35 162 0	29-12-2 6	1 64	225	ESPN
	Sept. 1, 2017	#—Colorado State (N)	W 17- 3	73,932		19	38 143 1	29-21-2 202 1	67 345	23	33 88 0	47-24-2 309	0 80	397	PAC12
Aug 30 2019 #—Colorado State (N) W 52-31 66 997 — — 23 40 243 4 20-13-0 232 2 60 475 27 31 131 1 47-31-2 374 3 78 505 FSPN	Aug. 31, 2018	#-Colorado State (N)	W 45-13	70,158		23	40 258 2	25-22-1 338 4	65 596	20	39 103 0	37-19-1 18 <sup>-</sup>	1 76	284	CBS-SN
10g. 00, 200 " 00.01.00 00.00 1.00 10 00,001 E0 10 E0 10 E0	Aug. 30, 2019	#-Colorado State (N)	W 52-31	66,997		23	40 243 4	20-13-0 232 2	60 475	27	31 131 1	47-31-2 37	3 78	505	ESPN
Nov. 7, 2020 UCLA (N) W 48-42 554 — 26 59 264 5 33-22-0 261 1 92 535 23 25 175 2 40-20-1 303 4 65 478 ESPN2	Nov. 7, 2020	UCLA (N)	W 48-42	554		26	59 264 5	33-22-0 261 1	92 535	23	25 175 2	40-20-1 30	4 65	478	ESPN2

#### **OPENERS AN INDICATOR?**

As stated previously, Colorado is 82-44-5 in season openers; but have they been foretelling of the season ahead? Take a look:

- → The 82 seasons CU has won its opener, the Buffs went on to post winning records 62 times (75.3%), with 19 losing seasons and one even;
- The 44 seasons CU has lost its opener, the Buffs are six under .500: posting winning records 19 times and a losing mark 24 times (with one even);
- The 5 seasons CU tied in its opener, the Buffs had four winning records (including the 1990 national championship year), and one losing record.

The general belief is that if you win your opener, you go on to have a winning season 70 percent of the time; thus, CU exceeds that expectation in all three situations.





#### **STREAKING INSIDE-THE-20 (RED ZONE)**

In the last **15** season openers, the Buffaloes are **49-of-53** in the red zone (92.5%; 34 TDs, 15 FGs), which included **36-of-38** against Colorado State. This has followed a five-year stretch between 2001 and 2005 where Colorado was just 11-of-18 (9 TDs, 2 FG). The Buffs are **14-of-14** in their last three opening games inside-the-20 (7-of-7 against UCLA in '20; 4-of-4 in '19 and 3-of-3 in '18 against CSU). The Buffs were 0-1 in 2017, 8-of-8 in 2016, 2-2 in 2014, 3-of-3 in 2013, 3-of-4 in 2012), 2-of-2 at Hawai'i 2011, and versus CSU: 3-of-3 in 2010, 2-of-2 in 2009, 4-of-4 in 2007 and 2008).

#### **MEMORABLE CU SEASON OPENERS**

Quite often, the first career start, or coming out party, is intertwined with making a season opener a memorable one. Perhaps the biggest example of this in CU history came in 1989, when sophomore **Darian Hagan** made his debut as CU's starting quarterback; he may or may not have won the job, but with senior **Sal Aunese** stricken with stomach cancer the previous March, Hagan was handed the keys to the CU offense. On the second play of the game, Hagan raced 75 yards on the option to the Texas 2, starting the Buffaloes on their way to a 27-6 win, the first triumph en route to an 11-0 record in the regular season. Hagan rushed for 116 yards and a touchdown, and passed for 95 yards and another score. Other memorable CU openers and/or game one performances include:

1913	Colorado 7, Wyoming	CU's first season opener outside the state, occurring in Laramie. The CU yearbook account stated that the "final tally probably would have been greater had not the Varsity been frequently penalized for off-side play."
1921	Colorado 10, Denver 7	Art Quinlan's 35-yard field goal gave CU an early 3-0 lead, though Denver, then known as the Ministers, rallied to take a 7-3 halftime lead. With less than seven minutes remaining, Quinlan and Walter Franklin teamed on a 40-yard TD pass.
1937	Colorado 14, Missouri 6	Erv Cheney scores both CU touchdowns, Byron White boots a still-CU record 83 yard punt, and for the first time in school history, there is a charge for parking on the Boulder campus (15 cents a game).
1953	Colorado 21, Washington 20	The Buffs, a two-touchdown underdog, win in Seattle as Homer Jenkins, in his first collegiate game, did it all in CU's single-wing offense to often fill in for an injured Carroll Hardy. Jenkins threw two TD passes to Gary Knafelc, while Emerson Wilson added 87 yards on the ground and a score.
1963	USC 14, Colorado 0	In Eddie Crowder's first game as head coach, CU opens for the only time in its history against the No. 1 team in the nation. The Buffs hold their own, limiting the Trojans to 230 yards on 75 plays (but have just 83 yards of its own).
1965	Colorado 0, Wisconsin 0	The Buffs and Badgers battle to a 0-0 tie in Madison, the third-to-last scoreless tie in Division I-A history as the two combine in "hot and sticky" conditions for just 496 yards of total offense.
1971	Colorado 31, LSU 21	Charlie Davis rushes for 174 yards and two TDs in win at No. 9 LSU, the catapult to a 10-2 season and No. 3 rank.
1977	Colorado 27, Stanford 21	Former longtime (1989-2012) CU linebacker coach Brian Cabral goes nuts as he racks up 25 tackles in CU's win.
1979	Oregon 33, Colorado 19	The Buffs fall in the much ballyhooed first game for new head coach Chuck Fairbanks; it's also the first game televised by a fledgling sports network named ESPN that went on the air one day earlier.
1981	Colorado 45, Texas Tech 27	Walter Stanley hauled down five catches for a CU record 222 (it still stands today), as CU's first game after a 1-10 season in 1980 exorcises some demons. Randy Essington throws for 345 yards in the win.
1989	Colorado 27, Texas 6	In addition to Hagan's effort (see above) the CU defense stifled Texas in limiting the Longhorns to 268 yards.
1990	Colorado 31, Tennessee 31	Mike Pritchard subs for Eric Bieniemy at tailback and rushes for a CU season opener record of 217 yards as the Buffs open what would be their national championship season with a tie against Tennessee in Anaheim in the inaugural Disneyland Pigskin Classic.
1992	Colorado 37, Colorado St. 17	Kordell Stewart takes over from Darian Hagan and passes for 409 and 4 TDs in the win over the Rams.
1995	Colorado 43, Wisconsin 7	The NFL plucked off 10 CU '94 starters in the April draft, but new coach Rick Neuheisel readied the Buffs in fine fashion as CU drilled Wisconsin in Madison. Koy Detmer threw for 267 yards and three TDs as CU built a 26-7 halftime lead.
1998	Colorado 42, Colorado St. 14	Mike Moschetti throws for 257 yards and 3 TDs in the his first CU game and the first contest between the two in-state rivals in Denver at the old Mile High Stadium.
2003	Colorado 42, Colorado St. 35	Joel Klatt comes in unsung and exits as the national player-of-the-week as he threw for 402 yards and 4 TDs in a 42-35 thriller over the Rams. CSU pulls even late, but Bobby Purify's 9-yard TD run wins it with :40 left.
2004	Colorado 27, Colorado St. 24	CU led the entire way, but CSU had a chance to steal it at the end; the Rams had a first-and-goal at the CU 1 with just under a minute left, but the Buffalo defense rose to the occasion and stuffed two plays, the last as time ran out, to seal the win. The Rams had fought back from 17-0 and 27-17 deficits.
2005	Colorado 31, Colorado St. 28	Mason Crosby drilled a 47-yard field goal with four seconds left to rally CU to the win. The Buffs trailed 21-10 early in the fourth quarter, having tied the game at 21 on a 48-yard Crosby kick with 2:32 left. CU turned an interception into the go-ahead touchdown, a 23-yard run by Hugh Charles, with 1:30 remaining, but CSU rallied with an 80-yard TD TD drive to tie the game with 36 ticks to go on the clock. Stephone Robinson returned the kickoff to the 40 and three plays later, the Buffs were in position for Crosby's winning kick, as the teams scored 20 points in just 152 seconds.
2007	Colorado 31, Colorado St. 28 (overtime)	It had to happen eventually, as the CU-CSU series had been oh so close but lacked an overtime affair. No longer, Kevin Eberhart's 22-yard field goal tied the game at 28 with 0:13 left and then made a 35-yard boot in the first OT to lead CU to the win. Cody Hawkins debuted at quarterback and completed 18-of-31 passes for 201 yards and two scores, with another frosh redshirt, Scotty McKnight catching eight of those for 106 yards and a TD. CU rallied from 11 down late in the third quarter and likely sealed the Rams' fate after Terrence Wheatley's end zone interception in OT.
2013	Colorado 41, Colorado State 27	Paul Richardson caught 10 passes for 208 yards and two touchdowns and Connor Wood completed 33-of-46 passes for 400 yards to enable Mike MacIntyre to win in his first game as CU's head coach, just the second to do since 1932.
2020	Colorado 48, UCLA 42	Delayed until Nov. 7 due to the COVID-19 pandemic, CU zooms to a 35-7 second quarter lead and then holds off a UCLA rally. Jarek Broussard rushed for 187 yards and three touchdowns in his CU debut, as he had missed two full seasons after ACL knee surgeries.

#### **SCORING FIRST IN A SEASON? CU IS 27-2 SINCE 1967**

Colorado has won **29** of its last **31** season openers when scoring first, which included a 20-game winning streak from 1967 through 2005; the Buffs had that run snapped in 2006 by Montana State (losing 19-10 at home), with the only other loss in 2014 when Colorado State rallied from being down 17-7 to score the game's final 24 points to take a 31-17 verdict in Denver. Otherwise, you have go back to 1966 to find the last time the Buffs scored first and lost an opener (CU scored its only points of the game on a field goal in a 24-3 loss to Miami, Fla.). The other 23 openers in this span? CU is **4-18-1** when the opponent scored first, with the wins coming in 1969 (a 35-14 win over Tulsa after falling behind 7-0), in 1995 (a 48-13 win over NE Louisiana after trailing 3-0), in 2003 (the 42-35 conquest of CSU after the Rams jumped ahead 7-0) and in 2005 (a 31-28 win over CSU after the Rams got the jump up late in the first quarter by 7-0). CU has currently won its last five season openers.





#### **FIRST PLAY OF THE YEAR**

Here's a look at what has transpired on the first play of the season for Colorado, dating back to 1950 when play-by-plays are available:

Year	Opponent	Play	Personnel	Gain	Year	Opponent	Play	Personnel	Gain
1950	at Iowa State	Rush	Merwin Hodel	1	1986	Colorado State	Rush	Mike Marquez	3
1951	Colorado State	Rush	Merwin Hodel	8	1987	Oregon	Pass	Mark Hatcher to Drew Ferrando	15
1952	San Jose State	Rush	Zack Jordan	11	1988	Fresno State	Rush	Sal Aunese	8
1953	at Washington	Rush	Carroll Hardy	12	1989	Texas	Rush	Eric Bieniemy	3
1954	Drake	Rush	Frank Bernardi	10	1990	*Tennessee	Rush	Mike Pritchard	2
1955	Arizona	Rush	John Bayuk	0	1991	Wyoming	Rush	Kent Kahl	2
1956	Oregon	Rush	Bud Morley	-1	1992	Colorado State	Pass	Kordell Stewart to Erik Mitchell	31
1957	at Washington	Pass	Bob Stransky	inc	1993	Texas	Rush	Lamont Warren	8
1958	Kansas State	Rush	Howard Cook	-2	1994	NE Louisiana	Rush	Rashaan Salaam	1
1959	Washington	Pass	Gale Weidner	inc	1995	at Wisconsin	Pass	Koy Detmer to Matt Lepsis	4
1960	at Baylor	Rush	Jerry Steffen	2	1996	Washington State	Rush	Herchell Troutman	-2
1961	Oklahoma State	Rush	Ed Coleman	3	1997	Colorado State	Pass	John Hessler to Phil Savoy	9
1962	at Utah	Rush	Leon Mavity	2	1998	#Colorado State	Rush	Mike Moschetti	14
1963	Southern Cal	Rush	Bill Symons	2	1999	#Colorado State	Rush	Dwayne Cherrrington	1
1964	at Southern Cal	Rush	George Reese	0	2000	#Colorado State	Rush	Cortlen Johnson	12
1965	at Wisconsin	Rush	Bernie McCall	3	2001	Fresno State	Rush	Chris Brown	1
1966	Miami, Fla.	Rush	Dan Kelly	3	2002	#Colorado State	Rush	Chris Brown	3
1967	Baylor	Rush	William Harris	7	2003	#Colorado State	Rush	Bobby Purify	2
1968	Oregon	Rush	Bobby Anderson	1	2004	Colorado State	Rush	Bobby Purify	-1
1969	Tulsa	Pass	Bobby Anderson	inc	2005	Colorado State	Rush	Joel Klatt	-2
1970	at Indiana	Pass	Jim Bratten to Willie Nichols	11	2006	Montana State	Pass	James Cox to Patrick Williams	42
1971	at LSU	Rush	Ken Johnson	9	2007	Colorado State	Rush	Patrick Williams	24
1972	California	Rush	Charlie Davis	0	2008	Colorado State	Rush	Demetrius Sumler	0
1973	at LSU	Rush	Charlie Davis	0	2009	Colorado State	Rush	Darrell Scott	1
1974	at LSU	Rush	Billy Waddy	2	2010	Colorado State	Pass	Tyler Hansen to Toney Clemons	8
1975	California	Rush	Terry Kunz	4	2011	at Hawai'i	Rush	Tyler Hansen (bad center snap)	-1
1976	at Texas Tech	Rush	Jim Kelleher	3	2012	Colorado State	Rush	Tony Jones	2
1977	Stanford	Rush	James Mayberry	1	2013	Colorado State	Rush	Christian Powell	4
1978	Oregon	Rush	Mike Koslowski	14	2014	Colorado State	Rush	Christian Powell	2
1979	Oregon	Rush	Willie Beebe	2	2015	at Hawai'i	Rush	Christian Powell	2
1980	at UCLA	Rush	Willie Beebe	1	2016	Colorado State	Rush	Phillip Lindsay	10
1981	Texas Tech	Rush	Willie Beebe	4	2017	Colorado State	Pass	Steven Montez to Bryce Bobo	4
1982	California	Pass	Randy Essington	inc	2018	Colorado State	Pass	Steven Montez to Laviska Shenault	8
1983	at Michigan State	Pass	Steve Vogel to Loy Alexander	9	2019	Colorado State	Rush	Alex Fontenot	3
1984	Michigan State	Pass	Steve Vogel to Loy Alexander	21	2020	UCLA	Pass	Sam Noyer to Dimitri Stanley	0
1985	Colorado State	Rush	Anthony Weatherspoon	3					

Since 1950, CU has averaged 5.2 yards on the first play from scrimmage. Of the 71 plays for 369 yards, CU has passed just 16 times (completing 12). CU has not scored on the first play from scrimmage in this time frame, and has just one turnover (lost fumble) on the first play of the year (in 1990; \*—at Anaheim; #—in Denver). **NOTES:** CU did score the first time it touched the ball in the 1975 season opener. The late Mike McCoy returned a California punt 61 yards for a touchdown two minutes into the game. *The last time Colorado scored on its first offensive play of any game* was at Arizona on Nov. 8, 2014: Shay Fields scored a touchdown on a 75-yard pass from Sefo Liufau just 11 seconds into the game in Tucson.

#### **QUARTERBACK DEBUTS**

A list of all quarterback starting debuts can be found in CU's media guide on page 173; whoever starts the 2021 opener will be the 52nd player since 1959 to start a game at the position for the Buffs, the 20th in a season opener (26-24-1 record overall, 10-9 in the opener). And whomever it is, it will be a freshman, either a "super freshman" if it's Brendon Lewis, or a true freshman (Drew Carter, Jordan Woolverton). The last freshman to start a season opener at quarterback was Cody Hawkins in 2007 (he was a redshirt frosh); no true freshman has ever started a season opener for Colorado, and of the previous 51 players, only 12 were freshmen (six true, six redshirts). Those previous performances (\*—season opener):

							100	41001	1100	oiu
<u>Year</u>	Quarterback	Class	First Game	Result	Rushing	Passing	W	L	T	Pct.
1980	Randy Essington	Fr.	at Missouri	L 7-45	4-(-19), 0 td	22-11-1, 58, 0 td	3	14	1	.194
1981	Steve Vogel	FrRS	at Iowa State	L 10-17	2- (-3), 0 td	16-12-0, 89, 0 td	4	17	0	.190
1986	Marc Walters	Fr.	at Kansas State	W 49- 3	18- 88, 2 td	4- 4-0, 111, 1 td	1	0	0	1.000
1992	Koy Detmer	Fr.	OKLAHOMA	T 24-24	9-(-22), 0 td	50-33-5, 418, 2 td	14	3	1	.806
1999	Zac Colvin	FrRS	at Iowa State	W 16-12	6- (-1), 0 td	23-14-1, 116, 1 td	1	2	0	.333
2000	Craig Ochs	Fr.	at Texas A&M	W 26-19	6- 6, 1 td	25-15-0, 239, 1 td	10	6	0	.625
2007	Cody Hawkins	FrRS	*Colorado State (Denver)	W 31-28 (OT)	2- 3, 0 td	31-18-1, 201, 2 td	11	17	0	.393
2008	Tyler Hansen	Fr.	at Missouri	L 0-58	16- 30, 0 td	16-12-0, 72, 0 td	6	15	0	.286
2011	Nick Hirschman	FrRS	at Arizona State	L 14-48	0- 0, 0 td	7- 4-0, 52, 0 td	0	3	0	.000
2013	Sefo Liufau	Fr.	CHARLESTON SOUTHERN	W 43-10	3- (-8), 0 td	20-14-0, 198, 1 td	16	24	0	.400
2015	Cade Apsay	FrRS	at Washington State	L 3-27	9- 8, 0 td	40-26-2, 238, 0 td	0	2	0	.000
2016	Steven Montez	FrRS	at Oregon	W 41-38	21-135, 1 td	32-23-2, 333, 3 td	17	22	0	.436

Three players in their debuts have rallied the Buffs to victory in the fourth quarter after trailing (see below):

#### 4TH QUARTER COMEBACKS IN FIRST CAREER START AT QUARTERBACK

Date	Quarterback	Opponent	Trailed in 4th	Final
Oct. 6, 1990	Charles Johnson	at Missouri	27-31 (2:32)	W 33-31
Sept. 1, 2007	Cody Hawkins	*Colorado State (OT; Denver)	25-28 (2:08)	W27-24
Sept. 24, 2016	Steven Montez	at Oregon	33-38 (11:41)	W41-38
(Time listed is t	ime on clock when	starting winning or tving pos	ssession: *-seaso	n opener.)

#### **QUARTERBACK DEBUT BESTS**

Most Attempts—50, Koy Detmer vs. Oklahoma in Boulder, Oct. 17, 1992 (T, 24-24).

Most Completions—33, Koy Detmer vs. Oklahoma in Boulder, Oct. 17, 1992 (T, 24-24).

Most Yards—418. Koy Detmer vs. Oklahoma in Boulder, Oct. 17, 1992 (T, 24-24).

Most Touchdowns—5, John Hessler vs. Oklahoma at Norman, Sept. 30, 1995 (W, 38-17).

Best Rating (Min. 20 att.)—205.1, John Hessler vs. Oklahoma at Norman, Sept. 30, 1995.



**LONGEST RUNS** 

Missouri

OKLAHOMA ST.



# FIRST SCORE OF THE YEAR

Here's a list of Colorado's first score of the year, dating back to **1929** when play-by-plays or newspaper accounts were available, with select previous years taken from newspaper stories (the time is amount remaining in the quarter specified):

			CU's First Score	-	Time	•
1890			*George Darley 65 fumble return	Sr.		N/A
1913	Wyoming		Philip McCary 4 run	Jr.		4th
1915	WYOMING		W.H. "Ham" Cooper run	Sr.	N/A	1st
1921	DENVER		Art Quinlan 35 FG	So.		N/A
1925			? Connors 1 run	N/A		1st
1926	CHADRON STATE			Jr.		2nd
1927	WESTERN STATE		Bill Smith 12 run	So.	N/A	
1929	REGIS		Bill Smith 8 run		11:00	1st
1930	Missouri		Warren McKelvey 51 pass from Pete Middlemist	Sr./Jr.	N/A	
1931	COLORADO MINE			So.		1st
1932	Colorado Mines	1		Fr.	N/A	1st
1933	CHADRON STATE	. 1		Sr.		2nd
1934	Northern Colorad		Jim Counter 29 run	Sr.		3rd
1935	Missouri		Kenneth Anderson 11 run	Sr.	N/A	
1936			Gib Quinton 27 lateral from Floyd Trachsel	Sr./So.		2nd
1937	MISSOURI		Erv Cheney 1 run	Sr.	N/A	1st
1938	Missouri		Art Unger 42 pass from Rex Tomlinson	Sr./Sr.		2nd
1939	UTAH STATE		Oscar Jacobson 7 pass from Ray Jenkins	Jr./So.		4th
1940	Texas		Leo Stasica 54 run	Sr.	N/A	1st
1941	TEXAS		Dick Woodward 33 pass from Paul McClung	So./Sr.		2nd
1942	COLORADO MINE			So.	N/A	1st
1943	FT. WARREN	1		Sr.	N/A	1st
1944		i		Jr./Sr.	N/A	1st
1945			Bob West 71 run	Sr.	0:06	3rd
	IOWA STATE		Maurice Reilly 1 run	Jr.		1st
1947	Iowa State		Ed Pudlik 45 pass from Dick Schrepferman	So./Sr.		2nd
1948	NEW MEXICO	i		So.		2nd
1949		i		Jr.	N/A	
1950			Merwin Hodel 3 run	Jr.	7:30	
	COLORADO STAT		Woody Shelton 2 run	Jr.		
1952				Sr.		1st
1953	Washington	1		Sr./Soph.	1:56	1st
1954	DRAKE		Frank Bernardi 35 run	Sr.	5:52	1st
1955		i		Sr.	5:29	1st
	KANSAS STATE		Gene Worden 5 run	Jr.		
1957	Washington		Leroy Clark 11 run	Jr.	2:04	1st
1958	KANSAS STATE		Homer Cook 10 run		11:38	1st
1959	WASHINGTON		Gale Weidner 94 interception return	Soph.	3:27	
1960	KANSAS STATE		Gale Weidner 1 run	Jr.	9:14	
	OKLAHOMA ST.		Jerry Hillebrand 40 pass from Gale Weidner		11:30	
1962			Bill Harris 97 kickoff return	Jr.		1st
1963	Oregon State		Bill Harris 7 pass from Frank Cesarek	Sr./Jr.	4:51	4th
1964	OREGON STATE		Robert Lee 5 run	Jr.		3rd
			Frank Rogers 31 FG	Sr.	9:09	1st
		1		Soph.		
	MIAMI, FLA.				5:54	
1967	BAYLOR OREGON		Bobby Anderson 7 run Bobby Anderson 3 run	Soph.	10:09	1st
1969	TULSA	1	Ron Rieger 1 run	Jr.		1st
1970	Indiana	1	Mary Whitaker 9 pass from Jim Bratten	Sr./Sr.	1:29	1st
1971	Louisiana State		Willie Nichols 7 pass from Ken Johnson	Jr./Soph.	0:03	<u>1st</u>

Voor	Opponent	Camo	CU's First Score	Class	Time (	O+~\
1972	CALIFORNIA	1	Charlie Davis 1 run		10:49	1st
	Louisiana State	1	Larry Ferguson 37 run		0:13	3rd
	Louisiana State		Terry Kunz 3 run		14:19	4th
	CALIFORNIA	1			13:41	1st
	Texas Tech		Jim Kelleher 1 run		6:52	
1977	STANFORD	1		Soph./Jr.		1st
	OREGON	1	Pete Cyphers 1 run	Jr.		1st
	OREGON	1	Tom Field 30 FG	Fr.		1st
1980	at UCLA	1	Lyndell Hawkins 22 lateral from Charles Davis	Sr./Sr.	5:31	3rd
1981	TEXAS TECH	1	Walter Stanley 87 pass from Randy Essington	Soph./Soph.		1st
1982	CALIFORNIA	1	Tom Field 30 FG	Jr.	0:00	
1983	Michigan State	_ 1	Loy Alexander 16 pass from Steve Vogel	Soph./Jr.	1:16	1st
1984	MICHIGAN STAT		Ed Reinhardt 3 pass from Steve Vogel	Soph./Sr.		4th
1985	COLORADO STA		,	Sr.	7:51	1st
	COLORADO STA			Jr.		
	OREGON	1	Michael Simmons 34 run	FrRS		1st
	FRESNO STATE	1		Soph./Jr.		1st
1989	TEXAS	1	Eric Bieniemy 1 run		13:45	1st
	Tennessee	1		Sr4		
1991	WYOMING	1	Darian Hagan 3 run	Sr4		1st
	COLORADO STA				9:53	1st
1993	TEXAS		Charles E. Johnson 35 pass from Kordell Stewa		4:22	1st
1994	NE LOUISIANA	1		Jr.	3:45	1st
1995	Wisconsin		Neil Voskeritchian 27 FG	Sr5		1st
1996			Jason Lesley 31 FG	Sr5		1st
1997	COLORADO STA		Herchell Troutman 1 run	Sr.	9:52	1st
1998	Colorado State	1	Jeremy Aldrich 34 FG	Jr.		1st
1999	Colorado State	1		Soph./Sr.	8:49	4th
2000	Colorado State	1	Marcus Houston 5 run	Fr.	9:41	2nd
2001	FRESNO STATE	1_	Roman Hollowell 77 punt return	Sr-5.		2nd
	Colorado State	1	Jeremy Bloom 75 punt return		14:42	4th
2003	Colorado State	1	Bobby Purify 6 run		13:53	
2004	Colorado State	1			10:26	1st
2005	Colorado State	1	Mason Crosby 32 FG	Jr.	12:22	2nd
2006	MONTANA STAT	E 1	Mason Crosby 24 FG		10:39	1st
2007	Colorado State	1	Scotty McKnight 24 pass from Cody Hawkins F			1st
2008	Colorado State	1	Scotty McKnight 35 pass from Cody Hawkins	Soph./Soph.	14:15	2nd
2009	COLORADO STA		Aric Goodman 54 FG	Jr.	2:50	
	Colorado State	1	Travon Patterson 18 pass from Tyler Hansen	Sr5/Jr.	6:03	1st
2011	Hawai'i	1_	Paul Richardson 15 pass from Tyler Hansen	Soph./Sr.		
2012	Colorado State	1		FrRS/Jr.	12:22	2nd
2013	Colorado State	1	Paul Richardson 82 pass from Connor Wood	Jr./Jr.	12:41	1st
2014	Colorado State	1	Nelson Spruce 54 pass from Sefo Liufau	Jr./Soph.	10:31	1st
2015	Hawai'i	1	Michael Adkins 5 run	Jr.	9:21	2nd
2016	Colorado State	1	Alex Kelley (C) recovered a fumble in the end zo	ne Sr5	10:31	1st
2017	Colorado State	1	Phillip Lindsay 45 run	Sr5	7:11	1st
2018	Colorado State	1	Steven Montez 38 run	Jr.	13:36	1st
2019	Colorado State	1	Jalen Harris 1 pass from Steven Montez	Gr./Sr5	9:30	1st
2020	UCLA	1	Jarek Broussard 6 run	Soph.	10:00	1st

1940	Texas	1	Leo Stasica <b>54</b> run	N/A	1st
2017	Colorado State	1	Phillip Lindsay 45 run	7:11	1st
1931	COLORADO MINES	2	George Grosvenor 42 run	N/A	1st
2018	Colorado State	1	Steven Montez 38 run	13:36	1st
1973	Louisiana State	1	Larry Ferguson 37 run	0:13	3rd
1954	DRAKE	1	Frank Bernardi <b>35</b> run	5:52	1st
1987	OREGON	1	Michael Simmons 34 run	2:42	1st
1934	Northern Colorado	3	Jim Counter 29 run	N/A	3rd
LONG	GEST PASSES				
1981	TEXAS TECH	1	Walter Stanley 87 pass from Randy Essington	9:28	1st
2013	Colorado State	1	Paul Richardson 82 pass from Connor Wood	12:41	1st
2014	Colorado State	1	Nelson Spruce <b>54</b> pass from Sefo Liufau	10:31	1st
1930	Missouri	1	Warren McKelvey 51 pass from Pete Middlemist	N/A	1st
1992	COLORADO STATE	1	Michael Westbrook 48 pass from Kordell Stewart	9:53	1st
1947	Iowa State	1	Ed Pudlik 45 pass from Dick Schrepferman	N/A	2nd
1999	Colorado State	1	Roman Hollowell 43 pass from Mike Moschetti	8:49	4th

1 Art Unger 42 pass from Rex Tomlinson

1 Jerry Hillebrand 40 pass from Gale Weidner

~~~~	~~~~~~~~~~	~ ~	~~~~~~~~~~~~~~~~~~~~~~~~~~~~~~~~~~~~~~~	~~~~	~~~~	~~
LON	GEST FIELD GO	ΑL	S			
2009	COLORADO STATE	1	Aric Goodman 54 FG		2:50	2nd
1921	DENVER	1	Art Quinlan 35 FG		N/A	N/A
1998	Colorado State	1	Jeremy Aldrich 34 FG		8:17	1st
2005	Colorado State	1	Mason Crosby 32 FG		12:22	2nd
1985	COLORADO STATE	1	Larry Eckel 32 FG		7:51	1st
1965	FRESNO STATE	2	Frank Rogers 31 FG		9:09	1st
1996	Washington State	1	Jason Lesley 31 FG		6:20	1st
1979	OREGON	1	Tom Field 30 FG		5:49	1st
1982	CALIFORNIA	1	Tom Field <b>30</b> FG		0:00	2nd
LON	<b>GEST RETURNS</b>					
1962	Utah	1	Bill Harris 97 kickoff return		5:55	1st
1959	WASHINGTON	1	Gale Weidner 94 interception return		3:27	2nd
2001	FRESNO STATE	1	Roman Hollowell 77 punt return		6:03	2nd
2002	Colorado State	1	Jeremy Bloom <b>75</b> punt return		14:42	4th
1890	COLORADO MINES	4	George Darley 65 fumble return		N/A	N/A
1975	CALIFORNIA	1	Mike McCoy 61 punt return		13:41	1st
NON	-TRADITIONAL					
1936	COLORADO MINES	2	Gib Quinton 27 lateral from Floyd Trachsel	Sr./So.	N/A	2nd
1980	at UCLA	1	Lyndell Hawkins 22 lateral from Charles Davis		5:31	3rd
2016	Colorado State	1	Alex Kellev (C) recovered a fumble in the end zone		10:31	1st

**NOTES:** Eleven players have recorded CU's "first score of the year" on two occasions, but no one has done it three times (three quarterbacks have thrown two TD passes on the first score of the year). The only known time in school history that the Buffaloes have scored on the first a player touched the ball came in 1975, when **Mike McCoy** returned a punt 61 yards for a touchdown against California in Boulder (sans the kickoff). In 2016, **C Alex Kelley** became the first offensive lineman to score CU's first points of the year (fumble recovery). \*—first points scored in school history (touchdowns were worth 4 points in 1890).

N/A 2nd

11:30





#### TALE OF THE TAPE / COLORADO & NORTHERN COLORADO

Here's a comparative look between **Colorado** and **Northern Colorado** in both general areas as well as several statistical categories in 2020 (national rankings where applicable in parenthesis; these include bowl stats). UNC opted not to compete in the spring and thus has not played since 2019, thus the numbers below are from the 2019 season:

	(F)	)	(Leis)		P		
Category	Colorado	N. Co	lorado	Category	Colorado	N. Co.	lorado
2020 Overall Record	. 4-1		0-0	Third Down Conversion Offense	2.7 (48)	34.6	(93)
Last 50 Games	. 25-25		16-34	Third Down Conversion Defense	1.8 (13)	41.6	(80)
Streak	. Lost 2		Lost 3	Fourth Down Conversion Offense	2.9 (104)	34.8	(108)
vs. AP Ranked Teams (at time of game)	. 0-0		N/A	Fourth Down Conversion Defense	0.0 (3)	64.3	(113)
Alumni On NFL Rosters (2020)	. 18		2	Three & Outs on Defense	25 ()	N/A	()
First Downs 20	.0 (84)	19.2	(N/A)	Tackles For Loss	8.2 (7)	3.7	(119)
Rushing Offense	.3 (23)	106.7	(109)	Tackles For Loss Allowed	6.33 (68)	6.58	(73)
Average Per Rush4.0	52 <i>(47)</i>	3.08	(N/A)	Quarterback Sacks By	2.5 (45)	1.25	(107)
Passing Offense 201	.5 (87)	248.0	(38)	Quarterback Sacks Allowed	.17 (10)	2.33	(70)
Completion Percentage 55	.1 (109)	60.8	(35)	Net Punting	37.3 (89)	34.2	(79)
Average Per Attempt 6.1	79 (86)	7.02	(N/A)	Punt Returns	4.4 (11)	6.9	(83)
Passing Efficiency 115	.4 (106)	126.1	(74)	Punt Return Yardage Defense	8.6 (84)	9.6	(73)
Total Offense413	.8 (48)	354.7	(85)	Kickoff Returns	9.6 (74)	18.5	(90)
Average Per Play5.4	<i>47 (80)</i>	5.05	(N/A)	Kickoff Return Yardage Defense 2	2.8 (89)	22.8	(102)
Scoring Offense 28	.5 (63)	20.1	(101)		5.67 (51)	6.1	(60)
First Downs Allowed 21	.3 (63)	25.6	(N/A)	Penalty Yards Per Game	6.3 (77)	52.8	(57)
Rushing Defense181	.2 (84)	248.3	(119)	Turnovers Gained	8 (98)	20	(47)
Average Per Rush 5.4	14 (114)	5.82	(N/A)	Turnovers Lost	11 (43)	23	(97)
Passing Defense 239	.2 (71)	259.3	(105)	Turnover Margin(	0.50 (97)	-0.25	(76)
Completion Percentage 55	.6 (18)	62.5	(N/A)	Interceptions	4 (94)	12	(35)
Average Per Attempt 6.0	64 (21)	8.17	(N/A)	Red Zone Scoring Percentage (Offense)	1.3 (14)	76.5	(82)
Pass Efficiency Defense 126	.0 (33)	151.6	(111)	Red Zone Scoring Percentage (Defense) 8	30.0 (42)	81.0	(60)
Total Defense 420	.3 (76)	507.6	(122)	Time of Possession 3	:34 (31)	29:36	(71)
Average Per Play6.0	06 (85)	6.82	(N/A)	Strength of Record (ESPN Power Index)	59		N/A
Scoring Defense	.7 (77)	37.8	(117)	Schedule Strength (USA Today/Sagarin)	45		N/A

# SERIES HISTORY-CU vs. NORTHERN COLORADO

Colorado leads the all-time series by a **10-2** count (6-1 in Boulder, 4-1 in Greeley), as all games were played last century between 1900 and 1934; thus, it has been 83 years since these two Rocky Mountain Front Range schools, located roughly 50 miles apart, have played. One time members of the same conference (Rocky Mountain Athletic), they split apart after in 1938 when the Buffaloes and six other members of the league formed a new conference (Mountain States, also called the Skyline or Big Seven).

**FUN FACT:** The last time the two played before the 2017 game, Friday, Oct. 12, 1934, Colorado was a month shy of adopting the nickname "**Buffaloes**" and Northern Colorado was known as Colorado Teachers College (but did go by the nickname "Bears"). It was also the first night game that CU played within the state's borders.

#### **SERIES SCORES**

Oct.	8, 1900	Colorado	41- 0		Nov.	20, 1926	Colorado	12- 3	(B)	Nov.	8, 1930	Colorado	27- 7	
Sept.	29, 1917	Colorado	54- 0		Oct.	15, 1927	Colorado	43- 0	(B)	Nov.	18, 1933	Colorado	24- 0	(B)
Nov.	16, 1918	N. Colorado	9- 0	(B)	Oct.	13, 1928	Colorado	21- 6		Oct.	12, 1934	N. Colorado	13- 7	
Oct.	21, 1923	Colorado	60- 0	(B)	Oct.	12, 1929	Colorado	19- 0	(B)	Sept.	16, 2017	Colorado	41-21	(B)

#### McCAFFREY TO MAKE DEBUT AGAINST BUFFS, FORMER COACH

**Ed McCaffrey** was hired on December 12, 2019 as Northern Colorado's head coach -- but after the pandemic hit, many Big Sky Conference schools had the option of competing in a shortened season in the spring or sitting out the year altogether; UNC chose the latter. Thus McCaffrey will make his collegiate coaching debut against the Buffaloes this Friday night, Sept. 3. On the opposite sideline will be **Karl Dorrell**, who as an assistant with the Denver Broncos was McCaffrey's position coach for three seasons (2000-02).

▶ He played in 33 games with Dorrell while with the Broncos, catching 176 passes for 2,314 yards and 12 touchdowns; the numbers would be considerably higher, but as many will recall, in the 2001 opener against his former team (Monday night, Sept. 10 versus the N.Y. Giants), he suffered a fractured leg and was lost for the remainder of the season (the terrorist attacks on the east coast occurred the next morning).

#### **NON-CONFERENCE SUCCESS**

Since the start of the 2013 season, Colorado is **19-3** in non-conference regular season games (19-5 including bowls). CU won its only non-league game last year (20-10 over San Diego State, a game that replaced a contest against USC three days after the Trojans cancelled due to COVID). Most of the games have been against Colorado State (6-1), and then FCS opponents (6-0) and then other Group of 5 schools (5-1); CU was 2-0 against Nebraska and 0-1 versus Michigan (the bowl losses came to former Big 12 rivals Oklahoma State and Texas, in the 2016 and 2020 Alamo bowls, respectively).

- This is one of 117 FBS vs. FCS games in 2021 (nine Pac-12 schools play one with eight against Big Sky teams; Stanford, UCLA, USC play all FBS opponents).
- → Colorado is **7-2** all-time against FCS opponents (first game in 2006), winning six straight; it includes a 2-2 mark against Big Sky members (does not include UNC and MSU games when both were conference members in the 1920s and/or 1930s.





#### **COLORADO 41, NORTHERN COLORADO 21**

#### **SEPTEMBER 16, 2017**

#### OLSOM FIELD. BOULDER

BOULDER — It took Colorado longer than many expected to administer the knockout punch, but the Buffaloes survived a Northern Colorado rally, then pulled away in the second half to collect a 41-21 win at Folsom Field.

It was the first meeting between the two programs since 1934.

Buffs quarterback Steven Montez established career highs in attempts (41), completions (29), yardage (357) and touchdowns (four) while running back Phillip Lindsay ran for 151 yards and a score for his eighth career 100-yard game. The victory gave CU its first 3-0 start since 2008 and just the second since 1999.

The victory also extended CU's win streak at Folsom Field to eight, the longest since a 10-game home win streak from 1993-95.

After not giving up a touchdown in their first two games, the Buffs saw that streak come to an end in a hurry. The Bears forced a CU punt on the Buffs' first possession, then turned around and marched 70 yards in six plays for a touchdown, getting a 33-yard scoring pass from Jacob Knipp to Alex Wesley to take a 7-0 lead.

But Colorado then put 28 unanswered points on the board and looked ready to blow the game wide open.

The Buffs went 75 yards in six plays to tie the score, getting a 4-yard scoring toss from Montez to Devin Ross. The Buffs caught a break on UNC's next possession, recovering a bad snap to Knipp at the UNC 5-yard line and Colorado needed just one Phillip Lindsay run to take a 14-7 lead.

CU then added two more scores in the second quarter. Montez ended an 80-yard scoring drive with a 28-yard touchdown pass to Shay Fields, then finished a 73-yard march with a 29-yard touchdown pass to Bryce Bobo.

But almost before the announced Folsom Field crowd of 44,318 could settle in for the rout, the Bears had other ideas. UNC answered CU's fourth touchdown with a 90-yard scoring drive, finishing with a 48-yard pass from Knipp to Wesley to cut Colorado's lead to 28-14 at the half.

The Bears then took the second half opening kickoff and marched 75 yards to paydirt, with Knipp throwing 27 yards to to tight end Michael McCauley for the score. At that point, Colorado's one-time 21-point lead had been cut to seven, 28-21.

The Buffs, though, finally pulled momentum back to their sideline, but not before losing a fumble deep in UNC territory. On their next possession, however, they drove for a 33-yard field goal from James Stefanou to bump their margin back to double digits, 31-21.

Montez and Co. then added an insurance touchdown in the fourth quarter, driving 85 yards in 10 plays for a touchdown. Montez completed the drive with a 14-yard scoring toss to Jay MacIntyre, his fourth touchdown pass of the day. MacIntyre became the fourth CU receiver in the game to catch a touchdown pass, joining Fields, Ross and Bobo. All four starting receivers also had at least four catches, with Ross totaling eight for 143 yards and Fields eight for 69.

The Buffs completed the scoring with a late fourth quarter field goal.

Overall, CU finished with 569 yards offense — 357 in the air and 212 on the ground — and the Buffs had scoring drives that covered 75, 80, 73 and 85 yards.

Defensively, ILB Drew Lewis had nine tackles and cornerback Isaiah Oliver had an interception for the second game in a row. The Buffs also stiffened defensively after UNC's initial score in the second half, and did not allow the Bears past midfield for the rest of the game.

#### 

SCORING	Score	Time	Qtr
Northern Colorado —Wesley 33 pass from Knipp (Root kick)	0- 7	11:08	10
COLORADO — Ross 4 pass from Montez (Stefanou kick)	7- 7	9:19	10
COLORADO — Lindsay 5 run (Stefanou kick)	14- 7	8:01	10
COLORADO — Fields 28 pass from Montez (Stefanou kick)	21- 7	8:21	20
COLORADO — Bobo 29 pass from Montez (Stefanou kick)	28- 7	4:23	20
Northern Colorado — Wesley 52 pass from Knipp (Root kick)	28-14	1:23	20
Northern Colorado — McCauley 27 pass from Knipp (Root kick)	28-21	12:28	30
COLORADO — Stefanou 33 FG	31-21	4:30	30
COLORADO — MacIntyre 14 pass from Montez (Stefanou kick)	38-21	8:35	40
COLORADO — Stefanou 34 FG	41-21	2:15	40

**Attendance:** 44,318 **Time**: 3:22

Weather (54°): overcast skies, 82% humidity, 7 mph winds from the east

TEAM STATISTICS	COLORADO	UNC
First Downs	. 30	18
Third Down Efficiency (Fourth)	. 7-14 (0-0)	1-14 (0-0)
Rushes—Net Yards	. 39-212	31-71
Passing Yards	. 357	202
Passes (Att-Comp-Int)	. 41-29-1	37-20-1
Total Offense		273
Return Yards	. 40	44
Punts: No-Average	. 4-38.5	10-34.2
Fumbles: No-Lost	. 3-2	2-1
Penalties/Yards		7/60
Quarterback Sacks—Yards	. 1-6	1-8
Time of Possession	. 31:26	28:34
Drives/Average Field Position	. 14/C34	15/NC26
Red Zone: Scores-Attempts (Points)		0-0 (0)

#### INDIVIDUAL STATISTICS

Rushing—Colorado: Lindsay 26-151, Montez 10-68, Adkins 1-minus 1, Team 2-minus 6. UNC: Riek 17-59, Knipp 6-14, Davis 4-10, Deggs 1-9, Lindsay 1-5, Stephens 1-0, Team 1-minus 26. Passing—Colorado: Montez 41-29-1, 357, 4 td. UNC: Knipp 34-19-1, 202, 3 td; Regan 3-1-0, 0, 0 td.

Receiving—Colorado: Ross 8-143, Fields 8-69, Bobo 6-77, MacIntyre 4-53, Shenault 1-9, Evans 1-6, Lindsay 1-0. UNC: Deggs 6-45, Wesley 5-102, Stephens 2-20, McCauley 1-27, Verna 3-14, Sol 1-0, Onic 1-minus 2, Riek 1-minus 4.

Punting—Colorado: Kinney 4-38.5 (45 long, 1 ln20). UNC: Glau 10-34.2 (42 long, 2 ln20).

Punt Returns—Colorado: Blackmon 1-40, Team 1-0. UNC: Onic 1-0. Kickoff Returns—Colorado: none. UNC: Deggs 1-10.

Tackle Leaders—Colorado: Lewis 4,6—10; Gamboa 2,5—7; Jackson 5,0—5; Worthington 5,0—5; Fisher 3,2—5; Edwards 1,4—5; Oliver 4,0—4; Tuiloma 3,0—3; Hasselbach 1,2—3; Frazier 2,0—2; Laguda 2,0—2. UNC: Glau 9,1—10; Walker 8,1—9; Boyd 7,2—9; Stelzner 7,2—9; Kane 7,0—7; Swopes 6,0—6; Cameron 3,3—6; Nelson 4,0—4.

Quarterback Sacks—Colorado: McCartney 1-6. UNC: Morris 1-8.

Interceptions—Colorado: Oliver 1-0. UNC: Kane 1-44. Passes Broken Up—Colorado: Coleman 2, Fisher, Udoffia, Worthington. UNC: Walker 2, Kane, Nelson.

#### **GAME NOTES**

Colorado opened 3-0 for the 41st time in its 128-year history, but for the first time since 2008 and just the second time since opening 5-0 in 1998 (3-0 also in 2004) ... CU leads the series with UNC by a 10-2 count; this was just the fifth time in 12 games both teams scored, and the first that both did in double figures; the 62 points combined were the most ... The game time of 3:22 despite halftime being reduced to 15 minutes ... CU lost the coin toss after winning 10 in a row, but has still won 15 of the last 17 dating back to last year's opener ... Colorado gained at least 100 yards in each quarter for the first time this season and for the first time since last year's Washington State game (CU did it three times in 2016) ... The Buffaloes went 123:52 before allowing their first touchdown this season ... This marked the 41st time in school history the Buffaloes had a 100-yard rusher and 100-yard receiver in the same game (31-10 in such contests): TB Phillip Lindsay (26-151 rushing) and WR Devin Ross (8-143; receiving); and the duo was seven yards receiving short of becoming the first 150/150 in CU annals (previous closest was nine rushing yards on two occasions) ... CU's receivers nicknamed themselves the "Blackout Boyz," mainly led by the four starters: seniors Bryce Bobo, Shay Fields and Devin Ross and junior Jay MacIntyre. Those four combined for 26 catches for 342 yards (13.2 per), with four touchdowns and all 16 first downs earned in the passing game ... Though just with six career starts (and a 5-1 record), QB Steven Montez has already tied a significant CU record has he now has career 400-yard total offense games.





# THIS FALL'S TEXAS A&M GAME HEADED TO DENVER

Empower Field at Mile High to Host September 11 Game

This September's football game between the University of Colorado and Texas A&M University will be played at Empower Field at Mile High, CU athletic director **Rick George** announced on Jan. 25. The game, set for Sept. 11, is one of top non-conference games on the college schedule for the 2021 season.

Texas A&M finished 9-1 in the abbreviated 2020 season, along with a No. 4 final ranking in both major polls (Associated Press and *USA Today*/Coaches). Colorado was 4-2 and entered the rankings briefly after opening 4-0; CU coach Karl Dorrell was the Pac-12 Conference coach of the year by both the AP and league coaches and was the FWAA's First-Year Coach of the Year as well.

"We are very appreciative of Rick George and the staff at CU for the opportunity to once again host college football at Empower Field at Mile High," said **Jon Applegate**, Director of Events & Booking for Empower Field. "Our stadium has become a top destination for sporting events, and we look forward to hosting two premier college football programs in our building in September."

Colorado leads the series with the Aggies by a 6-3 count, with all but one of the games coming when both were members of the Big 12 Conference. The Buffaloes won the last meeting in 2009, rallying from 11 down to win 35-34 with two minutes remaining in the game. A&M will become the fourth former conference member CU will play since leaving the league in 2011, as CU has played Nebraska twice and Oklahoma State and Texas once.

The teams were supposed to play in College Station last year (on Sept. 19), but it was canceled due to the COVID-19 pandemic. When the schools signed the contract back in 2015, a provision was in place for the return game to played in Boulder or Denver.

"We were disappointed that we couldn't play in College Station this year, but we worked closely with Ross Bjork (A&M athletic director) and officials at Empower Field at Mile High to bring the game to Denver," George said.

The A&M game will not be part of CU's annual season ticket package, but season ticket holders will have the first opportunity to purchase tickets later this spring before sales will be open to the general public. Season ticket renewals for the 2021 season will go out in March. Anyone desiring more information on CU season tickets are invited to call 303/492-8282.

The Buffaloes have a long history of playing games in Denver, nonconference as well as league contests, dating back to when Stanford visited in 1904 with the game played at the long-since demolished Broadway Park



(6th Avenue & Broadway), the first of 19 times CU would square off at field adjacent to Cherry Creek. When CU was a member of the Rocky Mountain Athletic Conference, it played rival Colorado Mines 14 times in Denver, many on Thanksgiving Day. The last of those games was in 1922, and it would be 66 years before the Buffs played a neutral site game there again, the first of 19 against Colorado State.

Colorado is **54-35-3** overall in games played in Denver, **26-11-1** against teams from other cities or states and 28-24-2 versus schools or teams based in the city. The bulk of the games have come against the University of Denver (17-12-2), Colorado State (13-6), the Denver Athletic Club (3-12) and Colorado Mines (9-4-1).

NOTES: The kickoff time was for 1:30 p.m. with FOX set to televise the game nationally ... Joe Davis and Brock Huard will be behind the mikes calling the game on the 20th anniversary of the Sept. 11 terrorist attacks on the East Coast ... The Buffs will still have their usual six home games at Folsom Field in 2021, beginning with the opener against Northern Colorado on Friday night, Sept. 3 ... The Buffs then host the University of Minnesota on Saturday, Sept. 18. The Pac-12 released the schedule of conference games on March 2, as CU will host South Division rivals Arizona and Southern California, with North Division members Oregon State and Washington also set to visit Boulder ... Texas A& M has its season opener at home on Sept. 4 against Kent State ... The A&M game will fall on the 20th anniversary of the 9/11 terrorist attacks on the east coast ... CU leads the series 4-1 in Boulder while the teams split four games at College Station ... Texas A&M left the Big 12 for the Southeastern Conference, joining in 2012, or one year after CU departed for the Pac-12.

<b>NEUTRAL SITE GAMES IN DENVER (</b>	26-11-1)
---------------------------------------	----------

ILO IIIAE OII	L GAMES IN DEN	*Ln (20 11 1 <i>)</i>			
Date	Opponent	Result	Date	Opponent	Result
Nov. 25, 1904	Stanford	L 0-33	Sept. 5, 1998	Colorado State	W 42-14
Oct. 28, 1905	Kansas	W 15- 0	Sept. 4, 1999	Colorado State	L 14-41
Nov. 30, 1905	Haskell	W 39- 0	Sept. 2, 2000	Colorado State	L 24-28
Nov. 29, 1906	Colorado Mines	T 0-0	Sept. 1, 2001	Colorado State	W 41-14
Nov. 28, 1907	Colorado Mines	L 4-5	Aug. 31, 2002	Colorado State	L 14-19
Nov. 26, 1908	Colorado Mines	W 15- 0	Aug. 30, 2003	Colorado State	W 42-35
Nov. 25, 1909	Colorado Mines	W 16- 0	Sept. 9, 2006	Colorado State	L 10-14
Nov. 24, 1910	Colorado Mines	W 19- 0	Sept. 2, 2007	Colorado State (OT)	W 31-28
Nov. 30, 1911	Colorado Mines	W 11- 0	Aug. 31, 2008	Colorado State	W 38-17
Nov. 9, 1912	Utah	W 3- 0	Sept. 2, 2010	Colorado State	W 24- 3
Nov. 28, 1912	Oklahoma	W 14-12	Sept. 17, 2011	Colorado State	W 28-14
Nov. 15, 1913	Colorado Mines	W 20- 0	Sept. 1, 2012	Colorado State	L 17-22
Nov. 14, 1914	Colorado Mines	L 2-6	Sept. 1, 2013	Colorado State	W 41-27
Nov. 6, 1915	Colorado Mines	L 6-13	Aug. 29, 2014	Colorado State	L 17-31
Nov. 18, 1916	Colorado Mines	L 10-27	Sept. 19, 2015	Colorado State (OT)	W 27-24
Oct. 20, 1917	Colorado Mines	W 12- 0	Sept. 2, 2016	Colorado State	W 44- 7
Nov. 13, 1920	Colorado Mines	W 7- 0	Sept. 1, 2017	Colorado State	W 17- 3
Nov. 24, 1921	Colorado Mines	W 10- 7	Aug. 31, 2018	Colorado State	W 42-14
Nov. 23, 1922	Colorado Mines	W 16- 0	Aug. 30, 2019	Colorado State	W 52-31





#### PRESEASON ALL-AMERICAN

ILB NATE LANDMAN (second-team: Phil Steele's College Football; Pick Six Previews; third-team: Athlon, Krause College Football Preview)

OLB CARSON WELLS (second-team: College Football America)

#### PRESEASON ALL-PAC-12 CONFERENCE

CB MEKHI BLACKMON (first-team: Pro Football Focus; second-team: Pac-12 Media)

TB JAREK BROUSSARD (first-team: Athlon, Lindy's College Football, Pac-12 Media, Phil Steele's College Football, Krause College Football Preview)

OT FRANK FILLIP (fourth-team: Athlon)

ILB NATE LANDMAN (first-team: Athlon, Lindy's College Football, Pac-12 Media, Phil Steele's College Football, Krause College Football Preview)

DE TERRANCE LANG (second-team: Pac-12 Media, Phil Steele's College Football, Krause College Football Preview; third-team: Athlon, Lindy's College Football)

S ISAIAH LEWIS (first-team: Pro Football Focus; third-team: Lindy's College Football, Krause College Football Preview; fourth-team: Athlon; honorable mention: Pac-12 Media)

C COLBY PURSELL (fourth-team: Athlon)

**OG CASEY RODDICK** (third-team: Krause College Football Preview)

TE BRADY RUSSELL (fourth-team: Athlon)

WR LA'VONTAE SHENAULT (fourth-team: Phil Steele's College Football)

WR DIMITRI STANLEY (second-team: Athlon at PR; third-team: Lindy's College Football at AP; fourth-team: Athlon; Phil Steele's College Football at PR; honorable mention: Pac-12 Media)

OLB CARSON WELLS (second-team: Athlon, Lindy's College Football; Phil Steele's College Football; honorable mention: Pac-12 Media)

#### **BUFFALOES ON NATIONAL AWARD LISTS**

(Watch Lists/Official Nominations)

Chuck Bednarik Award (top defensive player): ILB Nate Landman (one of 90 players on official watch list)

College Football Performance Award (national performer of the year): TB Jarek Broussard (one of 42 players on official watch list)

Dick Butkus Award (top linebacker): ILB Nate Landman (one of 51 players on official watch list)

Earl Campbell Tyler Rose Award (outstanding offensive player with ties to state of Texas): TB Jarek Broussard & Alex Fontenot (two of 53 on official watch list)

Lott IMPACT Trophy (for Integrity, Maturity, Performance, Academics, Community and Tenacity): ILB Nate Landman (one of 42 on official watch list)

Mayo Clinic Comeback Player of the Year: TB Alex Fontenot (CU's official nomination)

Bronko Nagurski Trophy (top defensive player): ILB Nate Landman (one of 90 players on official watch list)

Rimington Award (nation's top center): C Colby Pursell (CU's official nomination)

Senior Bowl (all-star game): CB Mekhi Blackmon, ILB Nate Landman, TE Brady Russell, OLB Carson Wells (on official watch list)

Doak Walker Award (nation's top running back): TB Jarek Broussard & TB Alex Fontenot (two of 83 players on official watch list)

Danny Wuerffel Award (community service): ILB Nate Landman (one of 93 on official watch list)

#### **NATIONAL TOP 100 PLAYER RATINGS**

**Defensive Ends:** Terrance Lang (No. 47, *Phil Steele's College Football*)

Inside Linebackers: Nate Landman (No. 8, Phil Steele's College Football; No. 9, Lindy's College Football)

Offensive Guards: Casey Roddick (No. 49, *Phil Steele's College Football*)
Offensive Tackles: Frank Fillip (No. 51, *Phil Steele's College Football*)
Outside Linebackers: Carson Wells (No. 63, *Phil Steele's College Football*)
Punt Returners: Dimitri Stanley (No. 23, *Phil Steele's College Football*)

Running Backs: Jarek Broussard (No. 7, Lindy's College Football; No. 8, Phil Steele's College Football)

Strong Safeties: Isaiah Lewis (No. 32, Phil Steele's College Football)

#### **NATIONAL UNIT RATINGS**

Linebackers: No. 7 (Phil Steele's College Football)

Running Backs: No. 20 (Phil Steele's College Football)

Offensive Line: No. 44 (Phil Steele's College Football)

PRESEASON TEAM KANK	INGS							
Publication	National P-12 South		Publication	National P-12 South		Publication	National P-12 Sout	
CollegeFootballPoll.com	No. 23	5th	Athlon Sports	No. 62	5th	Last Word		5th
McIllece Sports	No. 38	5th	ESPN Power Index	*No. 62	5th	Pac-12 Summer Media Poll		5th
Lindy's Pac-12 Football	No. 43	4th	TeamRankings.com	No. 64	5th	Pick Six Previews		5th
collegefootballnews.com	No. 46	5th	CFP Model by Dunham	No. 65	5th	Sporting News	•••••	5th
The Kickoff	No. 48	5th	CFB Professor		t-4th	Associated Press	NR	
Versus Sports Simulator	No. 50	5th	Pro Football Focus		4th	USA Today/Coaches Poll	NR	
Krause Preseason Magazine	No. 53	5th	The Athletic		5th	FWAA-NFF Preseason Top 16	NR	
CBSSports.com	No. 54	5th	Autumn 11	•••••	5th	*—power ranking.		
Phil Steele's College Football	*No. 58	5th	DRatings.com		5th			

# **PAC-12 SNAPSHOT SAMPLE: THE LAST 50**

Here's a look at the overall records of the Pac-12 schools dating back their last 50 games (back into the 2016 season until present):

	W	L	Pct.		W	L	Pct.		W	L	Pct.
Washington	35	15	.700	Utah	32	18	.640	California	24	26	.480
Southern California	34	16	.680	Stanford	31	19	.620	UCLA	18	32	.360
Oregon	33	17	.660	Colorado	25	25	.500	Arizona	17	33	.340
Washington State	31	19	.620	Arizona State	25	25	.500	Oregon State	12	38	.240





# **GAME-BY-GAME STARTERS (2020)**

Here are CU's starters for the 2020 season (**bold** indicates first career start):

OFFENSE	WR	WR	WR	LT	LC	3	C	RG	RT	TE	QB	TB
UCLA	Arias	Bell	Stanle	ey She	rman Kı	utsch	Pursell	Roddick	Fillip	Russell	Noyer	Broussard
Stanford	Arias	Bell	Stanle	ey She	rman C.	. Lytle	Kutsch	Roddick	Fillip	Russell	Noyer	Mangham
San Diego State	Shenault	Nixon	Stanle	ey She	rman C.	. Lytle	Kutsch	Roddick	Fillip	Schmanski	Noyer	Broussard
Arizona	Shenault	Nixon	Stanle	ey She	rman C.	. Lytle	Jynes	Roddick	Fillip	Schmanski	Noyer	Broussard
Utah	Shenault	Nixon	Stanle	ey She	rman Ro	oddick	Pursell	Ray	Fillip	Schmanski	Noyer	Broussard
Texas (Alamo Bowl)	Rice	Nixon	Stanle	ey She	rman Kı	utsch	Pursell	Roddick	Fillip	Lynch	Noyer	Broussard
DEFENSE	0LB	DE	NT	DE/DT	ILB	ILB	OL	.В	LCB	FS	SS	RCB
UCLA	Wells	Lang	Sami	Johnson	Landman	Jones	Th	omas	Gonzalez	Rakestraw	M. Perry	Blackmon
Stanford	Wells	Lang	Sami	Johnson	Landman	Jones	Th	omas	Gonzalez	Rakestraw	I. Lewis	Blackmon
San Diego State	Wells	Lang	Jordan	Johnson	Landman	Jones	Th	omas	Gonzalez	Rakestraw	I. Lewis	Blackmon
Arizona	Wells	Rodman	Jordan	Johnson	Landman	Van Di	iest I. I	_ewis ( <b>N</b> )	Gonzalez	Rakestraw	M. Perry	Blackmon
Utah	Wells	Lang	Jordan	Johnson	Landman	Jones	M	ontaomerv	Gonzalez	Rakestraw	I. Lewis	Blackmon
Otan	vvelis	Lany	Juluan	001113011	Lanaman	001100		J.11g011101 <b>J</b>	GOTIZATOZ	Hanconav	I. LCWIS	Diackinon

CONSECUTIVE STARTS—Sherman 27, Rakestraw 15, Wells 15. CAREER STARTS—Sherman 30, Landman 29, M. Johnson 26.

PLAYER PARTICIPATION (dressed/played): UCLA 79/58; Stanford 71/57; San Diego State 77/53; Arizona 69/57; Utah 78/60; Texas 72/53.

# **COLORADO CAPTAINS / GAME-BY-GAME**

The coaches select captains for each game, and at the end of the season, will name the captains for the year. Game-by-game captains:

Opponent	Captains			
UCLA	DL Mustafa Johnson	ILB Nate Landman	TE Brady Russell	OT Will Sherman
Stanford	WR Jaylon Jackson	DL Mustafa Johnson	OL Kary Kutsch	OLB Carson Wells
San Diego State	DE Terrance Lang	QB Sam Noyer	ILB Jonathan V an Diest	
Arizona	DL Justin Jackson	ILB Nate Landman	S Chris Miller	OG Casey Roddick
Utah	WR Jaylon Jackson	DE Terrance Lang	WR K.D. Nixon	OLB Carson Wells
Texas (Alamo Bowl)	WR Jaylon Jackson	DE Terrance Lang	WR K.D. Nixon	OLB Carson Wells

# **COLORADO PLAYERS OF THE GAME & SCOUT TEAM POW'S**

Here are the coaches' selections for Colorado's player of the game and scout team players of the week:

Opponent	Offensive	Defensive	Special Teams	Offensive Scouts	Defensive Scout(s)	Special Team Scout(s)
UCLA	TB Jarek Broussard OG Kary Kutsch OT Frank Phillip C Colby Pursell OG Casey Roddick OT Will Sherman	DE Mustafa Johnson ILB Nate Landman OLB Carson Wells	FS Derrion Rakestraw	OL John Deitchman WR La'Vontae Shenault	OLB Jason Harris	S Ryan Travis
Stanford	OT Frank Fillip QB Sam Noyer WR Dimitri Stanley	ILB Nate Landman DE Terrance Lang OLB Carson Wells	ILB Mister Williams	WR Jake Groth TB Jayle Stacks	DB Kyle Scofield DL Jayden Simon	WR Alex Smith
San Diego State	TB Jarek Broussard WR La'Vontae Shenault	CB Mekhi Blackmon CB Christian Gonzalez ILB Nate Landman	P Josh Watts	TB Jayle Stacks	DL Jayden Simon	WR Alex Smith
Arizona	TB Jarek Broussard	S Isaiah Lewis OLB Carson Wells	TE Alec Pell ILB Quinn Perry	TE Louis Passarello	OLB Luke Horne	DB Trey Ortega
Utah	none	none	none	none	none	none

# 2020 PAC-12 & COLORADO/NFF POW NOMINATIONS

Here is the list of CU's weekly nominations for the Pac-12 players of the week along with those for the NFF/Colorado Chapter (\*—denotes winner):

	Pac-12 Player of the We	ek Nominations				C	olorado Chaptei	r/NFF
Opponent	Offensive	Offensive Line	Defensive	Defensive Line	Special Teams	Freshman	Player of the	Week
UCLA	*TB Jarek Broussard	OT Will Sherman	S Isaiah Lewis	DL Mustafa Johnson	none	none	suspended for	2020
Stanford	*QB Sam Noyer	OT Frank Fillip	*ILB Nate Landman	DE Terrance Lang	ILB Mister Williams	WR Brenden Rice	e	
San Diego State	TB Jarek Broussard	none	*ILB Nate Landman	none	none	WR La'Vontae Sl	henault	
Arizona	*TB Jarek Broussard	OT Will Sherman	ILB Nate Landman	DL Mustafa Johnson	none	TB Ashaad Clayt	on	
Utah	none	OG Casey Roddick	OLB Carson Wells	DL Mustafa Johnson	WR Brenden Rice	WR Brenden Ric	e	

# **RETURNING PRODUCTION FOR 2021**

**Overall** 

Offense (Rank)

School

ESPN Stats created the following chart for returning production from the 2020 season. CU comes in 12th in the country overall when combining offense and defense:

Scl	1001	Overall	Offense (Rank)	Defense (Rank)	ı .	11. Arizona State	84%	86% (15)	82% (21)
1.	Louisiana	96%	93% (6)	98% (1)		12. COLORADO	83%	86% (16)	81% (27)
2.	UCLA	91%	95% (3)	88% ( 8)		13. Georgia Tech	83%	84% (21)	82% (23)
3.	Miami, Fla.	91%	95% ( 1)	86% (12)		14. Wisconsin	83%	84% (24)	82% (22)
4.	Iowa State	88%	94% (5)	81% (25)		15. Washington	82%	91% (7)	73% (61)
5.	Washington State	87%	88% (9)	86% (13)		16. Troy	82%	70% (68)	94% (2)
6.	Liberty	87%	95% (2)	79% (33)		17. Central Michigan	81%	84% (23)	79% (35)
7.	Oregon State	87%	94% ( 4)	79% (34)		18. Wake Forest	81%	88% ( 8)	74% (54)
8.	Utah	86%	81% (34)	91% (5)		19. West Virginia	81%	82% (32)	81% (29)
9.	Oregon	86%	87% (11)	84% (19)	:	20. California	81%	75% (52)	87% (11)
10.	Maryland	85%	86% (14)	85% (17)					

Defense (Rank)





#### FIFTY-YEARS AGO: 1971 FLASHBACK SERIES GAME 1 (Colorado 31, LSU 21)

Colorado was coming off a bit of a disappointing season; the Buffs had finished 8-3 in 1969, capped by manhandling Alabama in the Liberty Bowl and the outlook was for a similar season as the calendar welcomed the 1970s. And when CU opened with a road win at Indiana and then a 41-13 pulverizing of No. 4 Penn State at home, ending the Nittany Lions' 34-game unbeaten streak, CU climbed to No. 8 in the nation. But the Buffs lost three of the next four to drop out of the rankings and went on to finish fourth in the Big Eight and played a rather uninspired game against Tulane in the Liberty Bowl to finish 6-5.

Thus, CU was unranked heading into the '71 season, with a roster full of talented sophomores who had yet to see any collegiate action as freshmen were ineligible at the time (they became so the following year). LSU opened the season ranked No. 9, and was the defending SEC champion, coming off a 9-3 record (and a 29-7 mark dating back to the end of the '67 season). A Buffalo team with so many sophomores filling key roles came in as 14-point underdogs.

While it was "just" 75 degrees at kickoff, 90 percent humidity and a sellout crowd of 70,099 packed into Tiger Stadium awaited Eddie Crowder's young Thundering Herd (it was the largest regular season attendance at the time to witness a Colorado game, second only to 72,552 that saw CU beat Clemson in the '57 Orange Bowl). Crowder raised eyebrows stating ahead of the game that he had a "gut feeling" his Buffaloes would win the game, something few agreed with. What lied ahead was a sound thrashing in which CU led for over 37 minutes and what one Tiger beat writer would scribble, "The Buffaloes were appropriately attired in black jerseys for the final rites in Tiger Stadium."

On the last play from scrimmage in the first quarter, CU struck first when sophomore quarterback Ken Johnson found Willie Nichols for a 7-yard touchdown, with J.B. Dean's PAT kick giving the Buffs a 7-0 lead. LSU tied the game at 7-7 just a few minutes later, u sing a 39-yaed kickoff return and a 15-yard late hit penalty to begin its game-tying drive at the CU 25. It remained tight at halftime, the Buffs owning a 10-7 advantage after Dean booted a 35-yard field goal with 4:35 left before intermission.

As it would happen several times during his career, a kick return score by Cliff Branch would open up the game for CU. This time, after CU turned the ball over on its first possession of the second half, Carl Taibi's sack of LSU quarterback Bert Jones forced the Tigers into a three-and-out and a punting situation. Branch both dazzled and silenced the sellout crowd with an electrifying 75-yard punt return for a TD and a 17-7 lead. And when sophomore Charlie Davis scored later in the quarter on a 3-yard run, LSU was facing an insurmountable 24-7 deficit. LSU clipped the lead back down to 10, and then John Stavely intercepted Jones on LSU's next drive, setting up a Davis 47-yard ramble to put the game out of reach. The Tigers added a cosmetic touchdown late on an interception return to account for the final score.

Davis made quite the splash in his first collegiate game, rushing 20 times for 174 yards and the two touchdowns, with John Tarver gaining 92 on 18 carries (prompting a postgame comment by LSU coach Charlie McClendon: "Colorado's running backs were some of the best we've ever seen. Have you ever seen such big backs with great speed?").

The CU defense forced six turnovers (four interceptions) and held the Tigers to just 227 net yards; John "Bad Dude" Stearns had seven tackles and returned two interceptions 88 yards. It was LSU's worst loss since a 31-7 drubbing to Alabama in 1965. The Buffs would go from unranked to No. 12 in the polls with the win and returned home to play Wyoming in Folsom Field's first game with an AstroTurf field. LSU went on to finish with a 9-3 record, Sun Bowl champions and a No. 10 final ranking.

Note: CU was fully integrated by that time; LSU's first African-American players took the field in 1972 but were on the team as freshmen in '71. Unlike problems CU's blacks endured at the Liberty Bowl in Memphis in 1969, there were no reports of any racial incidents or intimidation that occurred from Alabama fans (and the team, when it sent out 35-40 players to greet CU's captains, one of whom was black).

# IT TOOK A LOT OF TIME

CU did not commit a turnover in a season opener for the 10th time in its history; the Buffs have never opened a season with two turnover-free games. The first one in 2020 took place 7:15 into the game (Stanford picked off a Sam Noyer pass), with the 67:15 into the season the ninth-longest on the clock before CU's first of a season. It took a deflected pass and then an interception by UMass early in the third quarter for CU to have its first in 2014, marking the longest CU had ever played into a season before committing its first (92 minutes, 28 seconds); the 10 season opener turnover-free seasons and when the first occurred:

Season	Game / Opponent	Qtr	Time Left	Type	Total	Season	Game / Opponent	Qtr	Time Left	Type	
2014	2 / at Massachusetts	3	12:32	INT	92:28	1988	2 / at Iowa	2	10:14	FUM	79:46
2000	2 / at Southern Cal	3	13:21	FUM	91:39	1956	2 / KANSAS STATE	2	12:30	FUM	77:30
2019	2 / NEBRASKA	2	5:47	INT	84:13	1954	2 / COLORADO STATE	1	0:45	INT	74:45
2013	2 / CENTRAL ARKANSAS	2	7:31	FUM	82:29	2020	2 / at Stanford	1	7:45	INT	67:15
1998	2 / FRESNO STATE	2	9:48	FUM	80:12	1972	2 / CINCINNATI	1	8:00	FUM	67:00

# **SEASON OPENER REVIEW**

Statistically speaking, Colorado had one of its best season-opening games in school history in 2018 against Colorado State. CU's 596 yards of total offense in the contest were the most in a season opener since 1994, when that Buff team (which went 11-1 and finished the year ranked No. 3 in the coaches poll) put up 649 yards of offense in a 48-13 win over Northeast Louisiana. That 1994 season-opening total is the highest yardage gained for any game to begin a season in Buffalo history, but the 596 yards vs. CSU comes in at No. 2. It was also just the ninth time since 1946 that Colorado has gained more than 500 yards of offense in the season opener. What was equally impressive was the Buff defense allowing just 284 yards of total offense a week after the Rams put 657 in the books against Hawai'i. CU outgained CSU by 312 yards on the night, the third largest advantage over an opponent in a season-opener in program history. Here are the largest margins of victory in a CU season opener in history (not including contests against local high schools at the turn of last century):

LAR	GEST MARGINS OF V	ICTORY IN S	SEASON O	PENER							
Year	Opponent	Score	Margin	Year	Opponent	Score	Margin	Year	Opponent	Score	Margin
1954	DRAKE	61- 0	61	1923	BRIGHAM YOUNG	41- 0	41	1995	at Wisconsin	43- 7	36
1942	COLORADO MINES	54- 0	54	1943	FT. WARREN	38- 0	38	1994	NORTHEAST LOUISIANA	48-13	35
1988	FRESNO STATE	45- 3	42	2016	Colorado State (Denver)	44- 7	37	2018	Colorado State (Denver)	45-13	32





#### **GONZALEZ JOINED PRESTIGIOUS LIST**

**CB Christian Gonzalez** became the 19th known Buffalo as a true freshman on defense to crack the 300-play mark in snaps played from scrimmage — the third to do so on this team, as he was in for 305 snaps in starting all five games. In 2013, **Addison Gillam** set the bar for true frosh when he played in 838 snaps from scrimmage, and he topped **CB Greg Henderson** who had set the mark two years earlier with 823. Twelve of the 20 players on the list have done this over the last decade but the list goes back to 1987, when the stat was first tracked. A look at the most snaps played by true defensive freshmen since 1987 (regular season only; minimum 300):

Addison Gillam, ILB (2013)	838	K.J. Trujillo, CB (2019)	438	Alfred Williams, OLB (1987)	320
Greg Henderson, CB (2011)	823	Terrel Smith, S (2010)	414	Ty Gregorak, ILB (1997)	316
Chidobe Awuzie, CB/N (2013)	643	Jashon Sykes, ILB (1998)	392	Na'im Rodman (2019)	314
Kenneth Crawley, CB (2012)	642	Deon Figures, CB (1988)	358	Yuri Wright, CB (2012)	310
Jordan Dizon, ILB (2004)	597	Josh Tupou, DT (2012)	343	Christian Gonzalez, CB (2020)	305
Marques Mosley, FS (2012)	524	Kanavis McGhee, OLB (1987)	323		
Israel Antwine, DE (2018)	457	Tedric Thompson, SS (2013)	323		

Gonzalez already made some previous history this season when he started the opener, just the 14th true freshman dating back to 1973 to start in CU's first game of the season. His five starts tie for the ninth-most among those 14 players, but had CU played a full schedule, would have likely wound up near the top.

#### THIRD DOWN DOMINANCE

The Buffaloes have done a 180 when it comes to third down defense in 2020. Last year, opponents converted at a **47.4** percent clip, which was 125th in the NCAA (or fifth-worst), which included a gaudy 41-of-65 on 3rd-&-4 or less (63.1 percent). This year, including the bowl, the enemy was just 27-of-85 overall (**31.8** percent, 13th-best nationally), and just 7-of-24 in tries of one-to-four yards. The Buffs recorded 12 quarterback sacks on third downs as well, whereas the opponent had just two on CU signal callers. **OLB Carson Wells** had  $4\frac{1}{2}$  of those third down sacks and **ILB Nate Landman** three.

#### **REVERSALS**

Pass Efficiency Defense Improvement. In the regular season, the Buffaloes ranked sixth in the nation in pass efficiency defense with a **104.96** rating; including the bowl, the final number increased to **126.00** (33rd in the land), but it was still a dramatic improvement over the 2019 final rating of **154.68**, which was 121st nationally. In 2016 when CU won the Pac-12 South, the team was fifth in the NCAA with a 104.25, but saw three seniors graduate into the NFL (CB Chidobe Awuzie, SS Tedric Thompson and CB Ahkello Witherspoon). CU dipped to 54th in the nation in 2017 (**125.70** rating) and then to 64th in 2018 (**130.06**), before free-falling in '19.

#### **CARRYING THE ROCK**

Colorado averaged **44.8** rushing attempts per game in 2020 – when not including quarterback sacks which the NCAA has long counted as rushing attempts – that ranked sixth in the nation for 2020. A look at the top dozen teams in the country in carrying the rock:

School	G	Attempts	Average	Sacks	True Avg.	School	G	Attempts	Average	Sacks	True Avg.
Army	12	716	59.7	9	58.9	UCLA	7	319	45.6	12	43.9
Air Force	6	312	52.0	2	51.7	Oklahoma State	11	508	46.2	26	43.8
Kent State	4	200	50.0	4	49.0	Appalachian State	12	545	45.4	21	43.7
Georgia Southern	13	638	49.1	16	47.8	Wyoming	6	275	45.8	16	43.5
Navy	10	483	48.3	23	46.0	Buffalo	7	300	42.9	1	42.7
Colorado	6	276	46.0	7	44.8	San Diego State	8	357	44.6	17	42.5
Mississippi	10	462	46.2	19	44.3	Ohio State	8	345	43.1	21	40.5

#### **DID YOU SAY UTES?**

Stealing from *My Cousin Vinney* and the last Fred Gwynne's classic line, as of press time, Bowling Green conducted a survey on who is carrying the most freshmen on their rosters. They did the survey based on high schoolers that graduated either in the class of 2020 or the class of 2021 (so, not counting anyone from 2019 that did not lose a year of eligibility by playing four games or less).

School	Class of '20	Class of '21	Total
Navy	45	64	99
Northern Illinois	33	44	77
Bowling Green	44	27	71
Oregon	27	35	62
Colorado	14	45	59

**MUSIC IN HIS BLOOD:** Assistant head coach **Darrin Chiaverini** has music in his blood, though not to the extent of his father, **Eddie "Day" Chiaverini**, who played the rhythm guitar for The Lively Ones, a rock and roll band in the early 1960s. One of their songs, *Surf Rider*, made the soundtrack of the 1994 blockbuster movie, *Pulp Fiction*, playing over the opening and closing credits. You can hear it here: https://www.youtube.com/watch?v=CXfQYRjjxvc.

**STILL TOP 10:** Colorado remains tied for 10th in the NCAA for the most conference championships won with 26. Through 2020, Oklahoma leads with 50, followed by Nebraska (46), Michigan (42), Ohio State (39), Southern California (37), Tulsa (35), Alabama (32), Texas (30), Fresno State (28) and then Colorado, Clemson and Utah (26).



**RALPHIE UPDATE** Program manager **Taylor Stratton** has had a buffalo in training this summer in the hopes that she will CU's latest buffalo, **Ralphie VI**. If all continues to go well, an announcement at any time will be forthcoming for her debut sometime during the 2021 season. With the pandemic forcing the Pac-12 to declare no mascots or cheerleaders on the field, 2020 was the first season since Ralphie I debuted in 1967 that CU did not take the field behind a buffalo. Ralphie V retired after 12 seasons in 2019.





Yards

103 1

100 1

100 1

10

18

23

8/31/18

9/02/00

9/20/69

#### **BROUSSARD: BACKGROUND TO BRUISING & RECORD SETTING DEBUT**

Background: Sophomore TB Jarek Broussard was a member of CU's 2018 recruiting class: he initially tore the ACL in his left knee in high school, but by the time he arrived on campus, he was still in the in the rehab progression; he thus redshirted that fall (2018). Then in 2019, near the end of CU's August camp, he again tore the ACL in the same knee and subsequently had a second surgery (on Sept. 6) and again missed the full season. He began a second rehabilitation immediately, and would spend the remainder of the fall, all of winter, and then the entire lockdown due to the COVID-19 pandemic in Boulder working with CU's sports medicine staff with his rehab. "He has done an incredible job with his rehab and is truly a lesson in delayed gratification," said Andrew Hamstra, Colorado's head football trainer. He finished as the third-leading rusher in 2020, averaging 149.2 yards per game and was a co-recipient of the Mayo Clinic Comeback Player of the Year Award.

When he was finally cleared to participate, he started showing flashes in CU's 2020 fall camp and emerged as the starter at tailback for the season opener. He came out raring to go in Colorado's 48-42 opening win over UCLA. on its roster. Of the seven occasions where a player rushed for at least 100 yards in his first game in a CU uniform, he recorded the most yards (note: freshmen were ineligible from 1953-1971; #—in Denver):

Player, Class	Opponent	Date	Att.	Yards	TD		Player, Class	Opponent
Jarek Broussard, Soph.	UCLA	11/07/20	31	187	3		Travon McMillian, Gr.	#Colorado State
Charlie Davis, Soph.	at Louisiana State	9/11/71	20	174	2		Marcus Houston, Fr.	#Colorado State
Michael Simmons, FrRS	OREGON	9/12/87	18	142	1		Ron Rieger, Soph.	TULSA
John Bayuk, Soph.	DRAKE	9/18/54	16	124	2	- 1		

As far as the first start at the tailback position, Broussard's effort ranked as the third-most yards gained (all other players in the top 10 appeared in games at previous positions (Pritchard started his only game at tailback in his career in the '90 season opener versus Tennessee (subbing for Eric Bieniemy; he and Flannigan appeared at halfback on several occasions before CU moved to the I-Bone in 1989 and went with one featured back instead of two halfbacks); Anderson was a quarterback for two-plus seasons who was moved to tailback the third game of the '69 season). The top efforts in a first start at tailback in CU history (a—first game in a CU uniform):

Player, Class	Opponent	Date	Att.	Yards	TD	1	Player, Class	Opponent	Date	Att.	Yards	TD
Mike Pritchard, Sr.	Tennessee (at Anaheim)	8/26/90	20	217	2		Rashaan Salaam, Jr.	NEBRASKA	10/30/93	25	165	2
Billy Waddy, Fr.	at Wisconsin	9/22/73	24	202	2		Bobby Anderson, Sr.	INDIANA	10/04/69	29	161	3
*Jarek Broussard, Soph.	UCLA	11/07/20	31	187	3		Tony Reed, Sr.	MISSOURI	10/18/75	22	153	3
J.J. Flannigan, Sr.	KANSAS	10/21/89	10	178	3		Marcus Houston. Fr.	at Southern California	9/09/00	25	150	04

- → Broussard earned the Pac-12 Conference's Offensive Player-of-the-Week honor for his efforts, just the second Buffalo running back to do so since CU joined the Pac-12 in 2011; **Phillip Lindsay** won in 2017 for the Arizona State game. Rodney Stewart won it twice in the Big 12 Conference (2009 vs. Kansas, 2010 vs. Kansas State), otherwise you have to go back to 2002 when Chris Brown earned it twice (against UCLA and Kansas).
- ▶ Not only did Broussard set the record for the most rushing yards gained (187) in the first game in a CU uniform, he also set the record for yards from scrimmage (208) and all-purpose yards (221).

# **BROUSSARD PART 2: JOINS MORE ELITE COMPANY**

Broussard had a second 100-yard game at Stanford (27-121), and in the process became the seventh Buffalo (on eight occasions) to rush for 100 or more yards in the first two games of a season, and the first to do so in 15 years, or when **TB Hugh Charles** did it against Colorado State and New Mexico State to open the 2005 season. He joined **TB Charlie Davis** (1971) and **TB Marcus Houston** (2000) as the only three to do it in their first two career games,

- ▶ With **124** yards against San Diego State, he joined Davis as the only ones to rush for 100 or more in the first three games of a CU career.
- ▶ Then, with **301** yards at Arizona, he has now rushed for more yards in the first four games of a season than any player in Colorado history, and is the first to hit the century mark or more for the first four games of a CU career. He also became just the fourth player in Division I-A/FBS since 1996 to gain 100 or more yards in the first four games of his career (*chart below*).

<b>MOST RUSHING YARD</b>	S / FIRST	FIVE CU (	AMES	IN ANY	SEASO	N									
Player, Class	Seaso	n Att.	Yard	s A	vg. TD	100-y	d Gm	Player, Class	Seaso	n Att.	. Yard	s A	Avg. T	D 100-y	d Gm
Rashaan Salaam, Jr.	1994	135	89	3 6	.61 12	2	4	Kayo Lam, Sr.	1935	74	67	0 9	9.05	6	3
Jarek Broussard, Soph.	2020	129	81	36.	.30 3	3	4	FIRST FIVE GAMES PLAY	ED IN A S	SEASON (	he did r	ot play	y in the	opener)	:
Chris Brown, Jr.	2002	116	67	8 5.	.84 8	3	3	Eric Bieniemy, Sr.	1990	139	73	5 5	5.29	7	4
<b>MOST 100-YARD GAM</b>	ES TO BEG	GIN DIVIS	ION I CA	AREER	(since	1996):									
Player, Class	CI.	Season	No.	Att.	Yards	Avg.	TD	Player, Class	CI.	Season	No.	Att.	Yards	Avg.	TD
Adrian Peterson, Oklahor	na Fr.	2004	9	239	1,373	5.74	9	Anthony Davis, Wisconsin	Fr.	2001	4	98	614	6.27	1
Rudi Johnson, Auburn	Jr.	2000	5	134	716	5.34	7	Jarek Broussard, Colorado	Soph.	2020	4	115	733	6.37	3
<b>300-YARD RUSHING G</b>	GAMES / (	CU HISTO	RY												
Yards (Att-TD/Avg.)	Player		Opponen	t			Date	Yards (Att-TD/Avg.) Pi	ayer		Opponen	t			Date
342 (34-1/10.1)	Charlie Da		Oklahor			ov. 13,		(===:=:)	hris Brow		at Kans			Oct. 12,	
317 (35-1/ 9.1)	Rashaan	Salaam	at Texa	S		Oct. 1,	1994	301 (25-0/12/0) J	arek Bro	ussard	at Arizo	ona		Dec. 5,	2020

- ▶ Against Arizona, his **155** yards in the second quarter (on eight carries) set a CU record for **rushing yards** in a quarter and was also a school record for **all-purpose** yards in a quarter. His **184** rushing yards in the first half is the second-most for a half, behind 206 by Davis against Oklahoma State in Boulder on Nov. 13, 1971.
- ► And in the win over the Wildcats, he set the school record for most 50+ yard rushes in a game with three (75, 72, 59); several had two.
- ▶ Broussard accounted for **38.6** percent of CU's total offense in 2020 (813 of 2,105 yards); in 1994, CU's Heisman Trophy winner, Rashaan Salaam, ran for 2,055 yards, which was **37.7** percent of CU's 5,448 yards on offense.
- ▶ Broussard leads the Pac-12 in rushing (162.6 yards per game); he can become the first Buff to lead a conference since 2002 (TB Chris Brown, 153.4, Big 12).

Broussard earned **first-team All-Pac-12** honors (AP, Coaches), the first CU running back make first-team all-conference since **Chris Brown** in 2002. Also named the league's **Offensive Player of the Year** (Coaches, co-honors from the AP), he's the first since Brown to earn a similar honor (2002, Big 12 for Brown), and the sixth on offense in CU history, joining **QB Darian Hagan** (his position coach, 1989 Big 8), **TB Eric Bieniemy** (1990, Big 8), **WR Charles E. Johnson** (1993, Big 8), **TB Rashaan Salaam** (1994, Big 8, his Heisman Trophy Year) and Brown.





# BROUSSARD EARNS MAYO CLINOC COMEBACK PLAYER OF THE YEAR HONORS

Sophomore tailback Jarek Broussard was named one of three annual recipients of the Mayo Clinic Comeback Player of the Year Award, the tri-coordinators of the award announced on January 2.

A member of CU's 2018 recruiting class, Broussard initially tore the anterior cruciate ligament (ACL) in his left knee in high school, but by the time he arrived on campus, he was still in the in the rehab progression; he thus redshirted that fall. Then in 2019, near the end of CU's August camp, he again tore the ACL in the same knee and subsequently had a second surgery and again missed the full season. He began a second rehabilitation immediately, and would spend the remainder of the fall, all of winter, and then the entire lockdown due to the COVID-19 pandemic in Boulder working with CU's sports medicine staff with his rehab.

After an injury sidelined Alex Fontenot, the returning starting tailback, Broussard moved from third on the depth chart into the top spot by the time CU opened its 2020 season against UCLA on Nov. 7. He would have a record-setting performance against the Bruins in CU's 48-42 win, rushing for the most yards (187) in the first game in a CU uniform, as well as for those for yards from scrimmage (208) and all-purpose yards (221). He was named the Pac-12 Offensive Player of the Week for his performance, an honor he would earn four weeks later when he rambled for 301 yards in a 24-13 Buff win at Arizona, just the third 300-yard single game rushing performance in school history.

Also named the Pac-12 Conference's Offensive Player of the Year (by both the AP and the league coaches), he finished the regular season as the NCAA's second-leading rusher, averaging 162.6 yards per game; threefourths of the way through the bowls, he's still third, with a 149.2 per game norm (895 yards in six games) after gaining 82 yards in the Alamo Bowl against Texas. He became just the fourth player in the NCAA since 1996 to open a career with four consecutive 100-yard rushing games, with Oklahoma's **Adrian Peterson** the last to do so in 2004.

"Winning the Comeback Player of the Year Award is a great honor, Broussard said. "I'd like to thank the Mayo Clinic, CoSIDA, the AP and Fiesta Bowl for making this award possible and honoring me with it.

"First and foremost, this is a team award," he continued. "I really need to recognize and thank the support I received from my coaches and teammates, especially my offensive line, and all the people in sports medicine who were with me throughout. They all believed in me. Even making a finalist for this prestigious award showed that all the hard work coming back from two knee surgeries was worth it, and winning it is truly special."

Broussard is CU's first major national postseason award winner since 2002, when Mark Mariscal won the Ray Guy Award as the nation's top punter.

"I remember back in March, we weren't sure if he'd be ready by the fall; he wasn't ready to participate in spring practices had we been able to have them," Colorado head coach Karl Dorrell said. "So he was one of those guys that was just on the peripheral of our thoughts, and it was, 'We'll see if he's ready for camp, where he would be in our depth chart, things like that.'

"So for that scenario to happen back in March and how we ended camp, he was our best player in that position," Dorrell added. "He's come a long way, from where we weren't sure if he was going to be healthy enough to play to becoming the conference's player of the year, a first-team All-Pac-12 performer and now one of the three comeback players of the year. A truly great story of perseverance."



Broussard's position coach, **Darian Hagan**, echoed Dorrell's sentiments, and along the way gave the CU sophomore some very sound advice.

"I am so proud of Jarek, how far he's come after what he's been through," Hagan said. "It takes a lot out of you not only physically but mentally to comeback after one knee surgery, much less two. But he was all-in to do everything he needed to do in his rehabilitation and more, it proves good things can happen when perseverance prevails."

Hagan should know; he suffered a torn ACL in the '91 Orange Bowl but worked hard to return for his senior season that fall, not only in his third year as CU's starting quarterback, but also as the team's punt return to help his professional prospects.

He knew how much potential Broussard had when he recruited him out of Dallas' Bishop Lynch High School. That carried over to CU's preseason camp.

"Just watching him with the ball in his hands, we had nobody on our defense who could tackle him," Hagan said. "I knew that he had that special trait that you want as a running back. Then, unfortunately, he gets hurt again. I sat down with him and told him he needed to be all-in with his rehabilitation, and that he needed to make his injured leg bigger and stronger than his healthy one. He took it to heart and everyone can see the results."

"He has done an incredible job with his rehab and is truly a lesson in delayed gratification," said Andrew Hamstra, Colorado's head football trainer.

This is the third year of the award, created in 2018 by the College Sports Information Directors of America (CoSIDA) in association with the Associated Press and the Fiesta Bowl Organization; student-athletes are nominated by their respective schools. The other two recipients for the 2020 honor were Kenneth Horsey, a sophomore offensive lineman for the University of Kentucky, and Silas Kelly, a senior linebacker at Coastal Carolina University. The three football student-athletes overcame injury and illness to excel on the field this season. They were selected by a vote of Associated Press college football writers and were officially recognized during the PlayStation® Fiesta Bowl.





#### LANDMAN BACK; BUTKUS SEMIFINALIST, NATIONAL PLAYER OF THE WEEK RETURNS FOR SUPER SENIOR YEAR

Prior to suffering a torn Achilles tendon last Dec. 12 against Utah (he has since returned to 100 percent), senior **ILB Nate Landman** had a "landmark" two weeks, beginning with a monster effort in CU's 20-10 win over San Diego State. Against the Aztecs, he recorded 11 tackles (10 solo), which included six stops at or behind the line of scrimmage: three quarterback sacks, a tackle for loss, and two tackles for zero gains. He had four third down stops, as all three of his sacks were on third downs, and added a pass broken up (also on third down) and a touchdown save. He was in for all 59 snaps on defense, and on special teams duty, he added a forced fair catch on punt coverage. On Sunday (Nov. 29), Landman was selected as the **Walter Camp Football Foundation's National Defensive Player of the Week**, the first defensive Buffalo to earn the honor since **CB Terrence Wheatley** for his three interception game at Texas Tech in 2007. Otherwise, you have to go back to 1996 for the player previously honored, **FS Steve Rosga** against Oklahoma State.

On Monday (Nov. 30), the selection committee for the 36th annual Butkus Award announced 16 semifinalists, which included Landman. The Buffaloes have two previous winners, **Alfred Williams** (1990) and **Matt Russell** (1996); two runner-ups, **Ted Johnson** (1994) and **Jordon Dizon** (2007), and one other semifinalist, **Greg Bickert** (1992). Russell also finished fourth for the honor in 1995.

Landman led the team in tackles with 61, and also has team-bests of 13 third down stops (including two on fourth down), and seven tackles for zero which also gives him a team-high of 14 stops at or behind the line of scrimmage when including his eight tackles for losses. (Career numbers and ranks below)

The Butkus Award was eventually won by Notre Dame's Jeremiah Owusu-Koramoah.

And later on that same Monday, he was named the Pac-12 Conference's Defensive Player of the Week for the second time this season (also for CU's win at Stanford); the last CU defensive player to win twice in the same season was **SS Tedric Thompson** in 2016 (for the Stanford and Utah games). Other players on the defense who have been recognized twice in a season as conference players of the week include **DE Bill Brundige** (1969), **ILB Bill Roe** (1979), **DT Art Walker** (1989), **OLB Darin Schubeck** (1986) and **FS Steve Rosga** (1996); Roe is the only one to also win in back-to-back games. Landman has now earned the honor three times, joining Rosga, **ILB Greg Biekert** as three-time defensive POW selections in their careers.

But wait – there was more: on Dec. 1, the FWAA named him as the **Bronko Nagurski National Defensive Player of the Week**, the second time in his career that he has been afforded that honor (also for the 2018 Nebraska game). He's the third Buffalo to win the Nagurski honor since its inception in 2001; Wheatley won it in 2007 for the Texas Tech game. Then on Dec. 8, the Maxwell Club tabbed him as the **Chuck Bednarik National Defensive Player of the Week** for his monster game at Arizona (17 tackles, 14 solo, three for losses including a sack, four third stops and two tackles for zero). He is also one of 24 semifinalists for the **Lott Impact Award**.

# **LANDMAN'S LANDMARKS**

All-American candidate and senior **ILB Nate Landman** is off to another fine start, having earned two national and conference player of the week honors and named a Butkus Award semifinalist. A roll call of what he has accomplished in a CU uniform:

- > He has cracked the top 10 of CU's all-time tackle list, as his **338** tied for 10th in all-time in total stops, while his **233** unassisted stops rank seventh (he is also tied for 12th in tackles for loss with **34**, is third in third down stops with **46**, first in fourth down stops (**8**) and tied for 32nd in quarterback sacks (**11**, but tied for third among inside linebackers).
- > He recorded **200** career tackles in just 24 career games on defense and hit **300** in 33 career contests.
- > He had **137** tackles in 2019 (**112** solo), or **11.4** per game; he finished with the most stops since **ILB Jordon Dizon** racked up 160 in 2007 (120 solo). The **137** tied him for the 14th-most in a single season at Colorado.
- > His **112** solo tackles in 2019 ranked as the second-most in a single season, the fourth Buff to reach the century mark. Only **ILB Jordan Dizon** had more (120 in 2007); **ILB Greg Biekert** (105 in 1990) and **ILB Ray Cone** (102 in 1982).
- > He had **16** unassisted tackles at Oregon in 2019 (16TT), tied for the fifth-most solo stops in school history.
- > He has 18 career double-digit tackle games (three this season, eight in 2019); his personal best in tackles (19, 11 solo) came at Utah in 2018.
- > Landman's **137** tackles in 2019 were one more than the next two players combined (**136**; **69** by Davion Taylor and **67** by Mikial Onu); since CU started keeping tackle statistics in 1964, that's the first time that the team leader had more than the next two players combined.
- > In his first career start on defense (2018 opener against CSU) he was in on 14 tackles (four solo), tying for the most tackles in a first career start.

# LANDMAN'S TOP DOUBLE-DIGIT EFFORTS (18)

		TO TOL DOODE	L Didii Li i dikid (10)									
Π (	UT,AT)	Opponent	<u>Date</u>	П.	(UT,AT)	Opponent	Date	П	(UT,AT)	Opponent	<b>Date</b>	
19	(11,8)	UTAH	Nov. 17, 2018	14	(7,7)	at Nebraska	Sept. 8, 2018	11	(10,1)	SAN DIEGO STATE	Nov. 28, 2020	
17	(14,3)	at Stanford	Nov. 14, 2020	14	(12,2)	NEBRASKA	Sept. 7, 2019	10	(7,3)	WASHINGTON	Nov. 23, 2019	
17	(14,3)	at Arizona	Dec. 5, 2020	13	(10,3)	OREGON STATE	Oct. 27, 2018	10	(8,2)	at Utah	Nov. 30, 2019	
16	(16,0)	at Oregon	Oct. 11, 2019	12	(6,6)	at Washington	Oct. 20, 2018	10	(6,4)	at Arizona	Nov. 2, 2018	
15	(10,5)	AIR FORCE	Sept. 14, 2019	11	(5,6)	at Southern Cal	Oct. 13, 2018					
15	(11,4)	at UCLA	Nov. 2, 2019	11	(11,0)	Colorado State	Aug. 30, 2019					
14	(4 10)	Colorado State	Aug. 31, 2018	11	(10.1)	ΔΒΙΖΟΝΔ	Oct 5 2019					

MOST CAREER GAMES/DOUBLE-DIGIT TACKLES: Barry Remington 26 (1982-86); Greg Biekert 25 (1989-92); Matt Russell, 25 (1993-96); Ted Johnson, 23 (1991-94); Jordan Dizon, 20 (2004-07); Jashon Sykes, 19 (1998-2001); Chad Brown, 18 (1989-92); Nate Landman 18 (2017-20).

#### **CU INSIDE LINEBACKER: QUARTERBACK SACKS**

**Season:** Steve Doolittle **6**-36 (1979); Jashon Sykes **5**½-21 (2000); Thaddeus Washington **5**-36 (2005); ); **Nate Landman, 5-10, 2020**; Phil Irwin **4**½-28 (1969); Jordon Dizon **4**-39 (2007); **Nate Landman 4-21 (2018)**; Kory Mossoni **4**-34 (2002); Addison Gillam **4**-32 (2016), Jordon Dizon **4**-26 (2006); Marcus Burton **4**-24 (2009); Matt Russell **4**-22 (1995); Steve Doolittle **4**-21 (1978); Matt Russell **4**-19 (1993); Ted Johnson **4**-15 (1994).

Career: Jashon Sykes 12½-62 (1998-01); Jordon Dizon 12-97 (2004-07); Matt Russell 11-73 (1993-96); Steve Doolittle 11-59 (1977-80); Nate Landman 11-63 (2017-20).

Landman finished second in the nation in solo tackles at 7.8 per game (press box numbers; he averaged 9.8 solo stops from coaches video review). He joined QB Kordell Stewart as the only two players in school history to be named the national player of the week in two straight games/weeks; Stewart was honored for the Colorado State and Baylor games to open the 1992 season; Landman for the San Diego State and Arizona games this year.





#### **CAREER CHART WATCH**

Here's where several Buffaloes rank on some of CU's all-time lists through the 2020 regular season (Note: Colorado does not count bowl stats into career totals to protect past bistory, thus career numbers for players past and present will differ from NCAA):

- ⇒ WR DANIEL ARIAS is second in forced fair catches (21), is tied for third in first downfield credits (10) and is 20th in special team points (51).
- ⇒ **TB JAREK BROUSSARD** is 63rd in rushing yards (**813**).
- $\Rightarrow$  **TB ALEX FONTENOT** is 60th in rushing yards (**917**).
- ⇒ ILB NATE LANDMAN is tied for 10th in total tackles (338), is seventh in unassisted tackles (233), is tied for 12th in tackles for loss (34), is tied for 32nd in quarterback sacks (11; tied for third-most by an inside linebacker); is third in third down stops (46) and first in fourth down stops (8).
- ⇒ **PK EVAN PRICE** is 88th in scoring (**66** points) and is tied for 19th in field goals made (**14**).
- ⇒ WR DIMITRI STANLEY is 55th in receptions (51) and is 64th in receiving yards (604).

#### **AROUND THE NATION**

Colorado has traditionally stocked it rosters primarily with players from three states: Colorado, California and Texas (75.6 percent of the entire roster—active and inactive—as of August 25: 90 of 119 players, including three inactive). The roll call of state producers for the Buffaloes: Colorado 34, California 33, Texas 23, Florida 4, Arizona 3, Alabama 2, Arkansas 2, Georgia 2, Mississippi 2, Washington 2, Illinois 1, Iowa 1, Louisiana 1, Massachusetts 1, Michigan 1, Nevada 1, North Carolina 1, Oregon 1, Tennessee 1, Virginia 1, Wisconsin 1. That's 21 states total along with AUSTRALIA (1) that has produced the make-up of this year's team.

- **→ AROUND THE WORLD**: Five Buffaloes were born outside of the United States: **WR Daniel Arias** (Santa Domingo, D.R.), **OLB Joshka Gustav** (Germany), **ILB Nate Landman** (Zimbabwe) and **P Josh Watts** (Tasmania).
- **▶ BY CLASS**: 3 graduate transfers; 3 seniors (3 fifth-year), 23 juniors (3 second-time), 21 sophomores (16 second-time, 2 third-time); 69 freshmen (45 true, 14 redshirt/2nd-year; 10 third-time).

#### AND THE J'S (STILL) HAVE IT

Statistics show that more first names in the U.S. begin with the letter "J," followed by M, S, D and C. The Buffs take that to the extreme: on the 2021 Colorado roster, almost 22 percent on the team has first names that begin with J: 26 players overall who go by 25 different J names. The list:

Jack (2)	Jalen	Janaz	Jayden	Jaylon	John	Josh	Justin
Jackson	Jamar	Jared	Jayle	Jeremiah	Jonathan	Joshka	
Jake	James	Jarek	Jaylen	Joe	Jordan	Joshua	

#### **THIRD DOWN SUCCESS**



Colorado converted on third down at **41.3** percent (74-of-179) in 2019, a figure that ranked 48th nationally and was the third-best by the Buffaloes last decade. The Buffs averaged **7.0** yards to go per third down try (opponents averaged 6.1 yards to go and converted at 47.4 percent, matching the lowest average-to-go since 1984, when we started tracking this stat). Conversely, CU has averaged under 7 yards to go just twice since 2003 (6.3 in 2016 and 6.5 in 2014; the Buffs' all-time low is 5.8 to go in 1985, the first year it ran the wishbone on offense).

→ Thus far in **2020**, and granted, just a five-game sample, but the Buffs are converting at a **46.8** percent clip, averaging **6.9** yards to go on 79 tries (and one of those "misses" came on a kneel-down to end the UCLA game). The Buffs are **35-of-64** on 3rd-&-10 or less (**54.7**), as 2-of-15 on 3rd-&-11 or longer has brought the average down. Opponents are converting at a 33.8 clip (just 10-of-30 on 3rd-&-6 or less,

33.3) despite averaging 7.4 yards to go. CU has been fairly balanced, going 17-of-33 rushing and 20-of-46 passing.

**→** CU's best season of third down conversion percentage came in 1989 – 53.9 (83 of 154, including 30-of-30 on 3rd-&-1) – followed by 1990 (48.9), 1954 (46.8), 1966 (46.0), 1987 (45.2), 1957 (45.1) and 2016 (44.5).

# **IN & OUT (Not the Burgers)**



**ILB Nate Landman** and **OLB Carson Wells** formed a pretty solid combination in 2020, so much so that CU's long-time linebacker coach, **Brian Cabral**, has nicknamed the pair "The Dynamic Duo," a la Batman & Robin. Landman's accomplishments are detailed on the next two pages (and unfortunately was lost for the season after suffering a torn Achilles tendon versus Utah), but Wells has contributed nearly if not just as much. Wells finished third on the team with 34 tackles (26 solo), and was the NCAA leader in tackles for loss with 2.7 per game (13½ overall, including 4½ sacks). He also has five passes broken up, five pressures and eight third downs stops to go with an interception. Two of the third down stops were on pass breakups, thus he had 20 tackles at or behind the line of scrimmage.

▶ Both of Wells' two career interceptions have come against UCLA and its stellar quarterback, Dorian Thompson-Robinson. DTR is 1-2 against Colorado as a starter, and in both losses, he failed to complete over 50 percent of his passes.

▶ Wells had three or more tackles for loss in the last four regular season games (3, 4, 4, 3), the first Buffalo to have four in a row with that many since Alfred Williams in 1990. He then had  $2\frac{1}{2}$  in the Alamo Bowl against Texas (*the NCAA recognized him with 16 in six games; CU does not include bowl stats*).





# STATISTICALLY SPEAKING

Here's where the Buffs ranked statistically in select categories in the Pac-12 and the NCAA for the 2020 season (the NCAA includes bowl games):

TEAM																
Pac12 NCAA C	ategory		Stat		Pac12	NCAA	Category		Stat		Pac12	NCAA	Catego	ry		Stat
3rd 23rd R	USHING OFFEN	NSE	212.3		8th	84th	RUSHING DEFE	NSE	181.2		4th	11th	PUNT F	RETURNS		14.4
10th 87th P	ASSING OFFEN	ISE	201.5		8th	71st	PASSING DEFE	NSE	239.2		6th	74th	KICKOF	F RETUR	NS	19.6
5th 48th T	OTAL OFFENSE	:	413.8		7th	76th	TOTAL DEFENS	E	420.3		7th	89th	NET PU	INTING		37.3
7th 48th 3	rd DOWN EFFIC	CIENCY	42.7		1st	13th	3rd DOWN EFF	DEFENSE	31.8		9th	97th	TURN0	VER MAF	RGIN	0.50
9th 63rd S	CORING OFFEN	ISE	28.5		8th	77th	SCORING DEFE	NSE	31.7		5th	31st	TIME 0	F POSSES	SSION	31:34
INDIVIDUAL (Top	25 in conferen	ice or top	CU leader	; players n	ust meet	NCAA m	ninimum of 75%	of team's	games; *-if	had enou	ıgh atter	npts to	qualify)			
Total Offense	Pac-12	NCAA	Yds/Gm		Recepti	ions	Pac-12	NCAA	No./Gm		Kickoff	Returns	;	Pac-12	NCAA	Avg.
Sam Noyer	7th	61st	218.2		La'Vor	itae Sher	nault 13th	116th	4.2		Maurio	e Bell		5th	45th	21.6
Jarek Broussard	11th	104th	149.2		Dimitri	Stanley.	20th	167th	3.3		Quarter	back Sa	icks	Pac-12	NCAA	Avg./Gm
Rushing	Pac-12	NCAA	Yds/Gm		Receivi	ng Yards	(Avg.) Pac-12	NCAA	Yds/Gm		Carson	Wells		3rd	6th	1.08
Jarek Broussard		3rd	149.2		Dimitri	Stanley.	11th	116th	55.8						23rd	0.80
Passing Yards	Pac-12	NCAA	Yards		La'Vor	itae Sher	nault 15th		48.2		Mustat	a Johns	on	10th	89th	0.50
Sam Noyer		94th	1,101		Scoring	•	Pac-12		,		Interce			Pac-12	NCAA	Total
Passing Efficiency		NCAA	Rating				18th		5.7						102nd	0.20
Sam Noyer		94th	116.4				er 21st		5.0		Passes			Pac-12		Avg./Gm
Completion Pct.		NCAA	Pct.			oal Pct.			Pct.				on		24th	1.2
Sam Noyer		92nd	55.0				6th	50th	75.0						24th	1.2
All-Purpose Yards		NCAA	Yds/Gm		Field Go		Pac-12		FG/Gm		*Tackle			Pac-12		Avg./Gm
Jarek Broussard		9th	162.2				6th	63rd	1.00						15th	10.6
Punting		NCAA	Avg.		Punt Re		Pac-12	NCAA	Avg.		*Tackle			Pac-12		Avg./Gm
Josh Watts	3rd	61st	41.3		Dimitri	Stanley.	2nd	20th	7.7						1st	2.7
											("-001	ises coa	acnes' v	iaeo; nun	nbers ac	n't match)

#### **FUMBLE ME OR FUMBLE ME NOT**

Hanging on to the football is one thing that the Colorado Buffaloes have done most of last decade, and they took it up a notch in 2019. The Buffaloes did not fumble the ball in six games, and had just 11 fumbles, and "11" is actually a bit misleading: three were charged to the team on bad snaps and a fourth happened on a muffed try at scooping up a punt; the three that were lost were on special teams (two on kickoff returns and that muffed punt; the offense never lost a fumble. The Buffs set a record with four consecutive games without a fumble, which included a stretch of **446** touches (scrimmage plays, punts/placement kicks, returns, fair catches). For the year (**1,021** touches), that was one for every **92.8** touches. The ones most likely to fumble, the running backs, had just three in **367** (rushes, receptions, returns).

- ► Since the start of the 2013 season, Colorado has a total of **122** fumbles (losing **51**) out of **8,451** touches (or 1 in for every **69.3** touches).
- ► CU's tailbacks have just **23** over the last seven-plus seasons in **2,614** carries (or just one in every **113.7** attempts).
- ▶ 2020 Numbers: 6 fumbles (two on poor center snaps) in 458 touches (375 scrimmage plays; 4 interceptions, 79 special teams: returns, punts and placements);
- ► CU's first lost fumble of the year came **193** minutes and **31** seconds into the season (fourth game), a school record for the longest into a year before losing one;
- ► CU had no fumbles in 2020 opener against UCLA (no fumbles in **34** of its last **91** games);
- ► CU had no fumbles in six games in 2019, tying the school record set in 2014 and 2017;
- ▶ CU has lost just **18** fumbles dating back to the 2016 season (out of **76** fumbles overall in this **55**-game span).
- ► CU lost just **3** fumbles in 2019, none on offense (two on kickoff returns, one on a muffed punt return); that tied for the third fewest in the NCAA.

#### **ALMOST PERFECT IN CLOSE**

Dating back to nine games into the 2016 season, Colorado has had **77** goal-to-go situations, scoring **75** times (or 97 percent of the time); **58** of the scores have been touchdowns to go with **17** field goals. The only non-scores came on a drive ending on downs in 2018 against Oregon State (in overtime) and an interception last year at Oregon. A look at perfect (or near) seasons in this regard since 1984 when the stat was first tracked:

Season	Number	Scores	TD	(Pct.)	FG	Pct.	Season	Number	Scores	TD	(Pct.)	FG	Pct.
1996	26	26	21	(80.7)	5	100.0	1988	19	18	16	(84.2)	2	94.7
2017	18	18	17	(94.4)	1	100.0	2014	21	20	17	(81.0)	4	95.2
2002	16	16	15	(93.8)	1	100.0	1989	34	32	31	(91.2)	1	94.1
1985	13	13	13	(100.0)	0	100.0	1993	16	15	14	(87.5)	1	93.8
2020	11	11	10	(90.9)	1	100.0	2019	16	15	8	(50.0)	7	93.8
1994	31	30	29	(93.5)	1	96.7	1986	14	13	13	(92.9)	0	92.9
2018	20	19	15	(75.0)	4	95.0	2008	14	13	13	(92.9)	0	92.9

# **CHEV'S "COACHED" A HATRICK ... PLUS**

**Darrin Chiaverini** is in his fifth year as CU's receivers coach; in **55** games, he's coached five players who have passed him on CU's all-time receiving yards list. **WR Shay Fields** passed him as a junior in 2016, while seniors **WR Devin Ross** and **WR Bryce Bobo** did so in 2017. **WR Laviska Shenault** zoomed by him in the first game of 2019, and **WR K.D. Nixon** became the fifth in the fifth game of the shortened 2020 season (and **WR Tony Brown** came close):

Rk	Player (Seasons)	No.	Yards	Avg.	TD	Rk	Player (Seasons)	No.	Yards	Avg.	TD
2	Shay Fields (2014-17)	190	2,552	13.4	21	19	K.D. Nixon (2017-20)	99	1,221	12.3	7
11	Laviska Shenault (2017-19)	149	1,943	13.0	10	21	Darrin Chiaverini (1995-98)	97	1,199	12.4	6
12	Bryce Bobo (2014-17)	150	1,638	10.9	10						
13	Devin Ross (2013-17)	140	1.626	11.7	9	32	Tony Brown (2018-19)	88	1,040	11.8	6





# **COLORADO IN THE POLLS - 2021 WEEK-BY-WEEK**

A look at where Colorado has placed weekly in each of the three major polls in 2020 (the College Football Playoff committee first weekly rankings will be on Tuesday, Nov. 2; RV—denotes received votes; number is place outside top 25):

Poll	PS	9/07	9/12	9/19	9/26	10/03	10/10	10/17	10/24	10/31	11/07	11/14	11/21	11/28	12/05	Final
Associated Press																
USA Today Coaches																
CFP Committee Poll	N/A															

# IN THE POLLS / SOME HISTORY

Colorado re-entered the national polls on Dec. 6, 2020 (No. 21 AP/No. 22 USAT), after last being ranked on Oct. 13, 2018 (No. 25 in the USA Today/Coaches poll), and was last in the AP poll on Oct. 6, 2018 (No. 19; the Buffs were a season-high No. 18 the same day in the coach's ballot). The Buffs were not ranked in 2017, and had climbed to as high as No. 9 in both polls (twice) in 2016; CU had not been ranked previous to '16 since 2005. Colorado owns the ninth longest streak of all-time, as from the 1989 preseason poll through the fifth week of 1997, CU had a run of **143** consecutive weeks in the AP poll. CU has been ranked **305** times in its history, the 29th most all-time; the Buffs have finished in the top four on four occasions, tied for 22nd most (the College Football Playoff includes the top four teams; only USC, with 12, has more than CU from the Pac-12).

#### 47 WINS OVER AP RANKED TEAMS 23RD BEST SINCE '89

CU's **47** wins over *Associated Press* ranked teams dating back to the 1989 season (when the AP expanded to a top 25) are tied for the 23rd most in the nation in this time frame (32 seasons). Through the 2020 season, Alabama has the most (**100**), followed by Ohio State (**99**), LSU (**86**), Florida State (**84**), Florida (**81**), Oklahoma (**80**), Michigan (**76**), Southern Cal (**73**), Georgia (**66**), Miami, Fla. (**63**), Oregon (**63**), Auburn (**62**), Tennessee (**62**), Notre Dame (**59**), Texas (**59**), Clemson (**58**), Penn State (**56**), Washington (**55**), UCLA (**54**), Stanford (**50**), Wisconsin (**50**), Virginia Tech (**49**), **COLORADO (47**), Michigan State (**47**), Nebraska (**47**) and Texas A&M (**42**).

- All-time, Colorado's 70 wins over ranked teams are the 23rd most in history.
- CU is 4-34 against ranked teams dating back to 2009; also 1-31 on road since 2002 (win at ASU in 2019 snapped a 29-game losing streak).
- > CU's last win over a top 5 or 10 team was on Sept. 29, 2007: a 27-24 win over No. 3 Oklahoma in Boulder.
- Since 1989 (when the *Associated Press* started ranking a Top 25), **Colorado** is tied for the **12th** most ranked teams played in the nation (140, 47-91-2), trailing Alabama 166 (100-65-1), LSU (162; 86-76), Florida (158; 81-76-1), Tennessee 154 (62-89-3), Ohio State 153 (99-51-3), Michigan 152 (76-74-2), Auburn 148 (62-85-1), Georgia 147 (66-80-1), Oklahoma 145 (80-63-2), Florida State 143 (84-58-1), Washington 141 (55-85-1); USC 139 (73-65-1), Texas 136 (59-75-2), UCLA 134 (54-79-1), Notre Dame 132 (59-71-2), Michigan State 130 (47-83), Penn State 128 (56-72), Stanford 128 (50-78), Miami, Fla. 127 (63-64), Wisconsin 125 (50-74-1), Texas A&M 122 (42-80), Oregon 122 (63-59), Clemson 121 (58-63), Nebraska 111 (47-63-1), lowa 110 (37-73), Virginia Tech 109 (49-59-1).
- Pac-12 Records versus ranked teams (by wins; since start of 1989 season): USC 73-65-1; Oregon 62-59; Washington 55-85-1; UCLA 54-79-1; Stanford 50-78; Colorado 47-91-2; Arizona 37-82; Arizona State 33-78; Washington State 31-86; Cal 30-78-1; Oregon State 22-81; Utah 22-34.

# THE TRANSFER PORTAL

Since the transfer portal became the NCAA's version of free agency, Colorado has acquired eight players, five as graduate transfers and three who decided to transfer as undergraduates (\*—denotes graduate transfer; Status—clock at start of 2021 season, i.e., 2/1: two years to play one in eligibility; all but Mott are on scholarship):

<u>Year</u>	Player, Pos.	School	Class	<u>Status</u>
2020	*Matt Lynch, TE	UCLA	Gr2	1/1
2021	*Robert Barnes, ILB	Oklahoma	Gr.	2/2
2021	Noah Fenske, OL	Iowa	Fr2	4/4
2021	*Jack Lamb, ILB	Notre Dame	Gr.	2/2
2021	James Mott, QB	Chicago	Fr3	4/4
2021	*J.T. Shrout, QB	Tennessee	So.	3/3
2021	Blayne Toll, DE	Arkansas	Fr2	5/4
2021	*Max Wray, OT	Ohio State	So3	3/3

### **700 CLUB**

Colorado became the 25th school to reach the 700-win mark with a 44-28 win over California in 2017; the Buffs have an all-time record of **714-51736** (a .**578** winning percentage). In addition to being 26th on the all-time win list, CU is 36th in winning percentage (29th for schools with 1,000 or more games played in the FBS). The top 30 in all-time wins through games of August 28:

Tean	1	Years	Games	Won	Lost	Tied	Pct.	<u>Tea</u>	m	Years	Games	Won	Lost	Tied	Pct.	Tea	nm	Years	Games	Won	Lost	Tied	Pct.
1	Michigan	143	1,350	964	350	36	.727	11	Georgia	130	1,320	839	427	54	.656	21	Pittsburgh	132	1,323	738	543	42	.573
2	Ohio State	132	1,311	931	327	53	.730	12	LSU	129	1,284	817	420	47	.655	22	. Syracuse	133	1,330	725	556	49	.563
3	Alabama	130	1,303	929	331	43	.729	13	Auburn	130	1,279	782	450	47	.630	22	. Navy	143	1,359	725	577	57	.556
4	Texas	129	1,334	923	378	33	.704	14	Clemson	126	1,275	768	462	45	.620	24	Arkansas	128	1,281	720	521	40	.578
5	Notre Dame	135	1,287	917	328	42	.729	15	West Virginia	131	1,314	761	508	45	.596	25	Wisconsin	133	1,274	719	502	53	.585
5	Oklahoma	127	1,299	917	329	53	.726	16	Texas A&M	128	1,293	<b>758</b>	487	48	.605	26	Colorado	132	1,267	714	517	36	.578
7	Nebraska	132	1,346	905	401	40	.687	17	Virginia Tech	130	1,286	756	484	46	.607	27	' Michigan State	126	1,224	710	470	44	.588
8	Penn State	135	1,341	902	398	41	.688	18	Washington	133	1,251	746	455	50	.616	28	Minnesota	138	1,281	709	528	44	.571
9	USC	134	1,258	852	352	54	.699	19	Florida	116	1,207	743	424	40	.632	29	Army	132	1,286	706	529	51	.569
10	Tennessee	131	1,304	849	402	53	.671	20	Georgia Tech	130	1,302	741	518	43	.586	29	North Carolina	134	1,312	706	552	54	.559





# THAT REDSHIRT RULE

Beginning with the 2018 season, incoming freshmen can now play in up to four games but not lose a year of eligibility; this also applies to anyone else on the roster. In any year they play in four games or less, they get the year back (and the four can be at any point during the season; they do not have to be the first four games). Also if a player redshirts as a true freshman and then suffers a season-ending injury within the first four games of another season, he's now eligible for a sixth-year without having to lose two years to injuries and go through the old petition process. A perfect example would be **Derek McCartney**, who redshirted as a true freshman in 2013, and was injured in game three of his fourth-year (2016); he would have been awarded a sixth-year of eligibility under this rule change.

If this rule had been permanently in place since freshmen were allowed to play, here are some notable Buffaloes that would have earned a full season back due to either playing in four games or less at some point in their career due to injury, and others who were simply inserted at the end of games over the course of the season when the outcomes had already been decided (assuming the four-game maximum would have applied in 11-game seasons prior to 2006; \*—denotes true freshman):

WR \*Dave Logan, 1972 Debuted late in week two in a 56-14 win over Cincinnati, when he had his lone reception of the year. He was on the travel

squad, but appeared just a couple of more times.

**TB \*James Mayberry, 1975** Appeared late in several games, had 16 rushing attempts and one reception.

**DT George Smith, 1982** Injured in the fourth game of the year, he had 34 tackles, four for losses when he was lost for the year.

**WB \*Mike Pritchard, 1987** Appeared in six games and 17 rushes and threw seven passes.

**QB \*Darian Hagan, 1988** Appeared in five games (plus the Freedom Bowl), had 38 rushes and threw seven passes.

**QB \*Vance Joseph, 1990** Appeared in four games, had 13 rushes and threw seven passes (and was next in line to play in the '91 Orange Bowl).

**QB \*Kordell Stewart, 1991** Appeared in two games, had 18 rushes and threw two passes.

**QB \*Koy Detmer, 1992** Pressed into duty to rally CU over Minnesota in game three, started two others and appeared in seven overall; but he was also

injured early in the fourth game in 1995, so either would have applied.

**ILB Jashon Sykes, 2001** Injured in the fourth game of the year, he had already racked up 33 tackles and 3½ sacks

QB \*Joel Klatt, 2002 Played three snaps late against Baylor in game seven, appeared in a handful of others after, including on the punt team.

**OLB Derek McCartney, 2016** Had already utilized his redshirt year, so when lost for the season with a torn ACL in game three at Michigan, he lost that year.

And there were several players in 1984, when CU resurrected its junior varsity team for one year; several played in the three JV games and then saw some time afterward in some of the last six varsity games. These included **WR Lance Carl**, **ILB Don DeLuzio**, **TB Dion Dyson**, **TE/P Keith English**, **WR Drew Ferrando**, **QB Mark Hatcher**, **P Barry Helton**, **TB Sam Smith**, **CB David Tate** and **FB Anthony Weatherspoon**.

#### AND WHO BENEFITTED THE FIRST YEAR? SEVEN BUFFS ... THIRTEEN DO SO IN YEAR TWO

In 2018, there were seven Buffaloes who benefitted from the NCAA's new redshirt which permits players to play in up to four games and not lose a year of eligibility provided they had a redshirt year available to them (no fifth-year seniors played in four games or less who were lost for the season due to injury, as exceptions could have been made in those instances). Those players, with the games they appeared in parenthesis (\*—no longer on team): **OLB \*Jacob Callier** (4), **PK \*Tyler Francis** (2), \***P Alex Kinney** (4), **PK Evan Price** (2), **WR Dimitri Stanley** (3), **DB \*L.J. Wallace** (1) and **ILB \*Jake Yurachek** (1).

► In 2019, the rule could be applied to 12 players who meet the criteria of four games or less: CB Mehki Blackmon (4), OT Frank Fillip (2), OLB Joshka Gustav (3), ILB Marvin Ham (4), OL Austin Johnson (1), OLB Jamar Montgomery (4), DT Lloyd Murray, Jr. (2), OLB Alec Pell (4), ILB Quinn Perry (1), PK Evan Price (4), WR La'Vontae Shenault (4) and \*TE Luke Stillwell (4).

# **SEASON OPENERS: UNDERCLASSMEN STARTERS**

The depth is always fluid leading up to the first game, but with seven underclassmen (one freshman, six sophomores) atop the opening season depth chart, it would be the ninth most upperclassmen that would start an opener dating back to 1995. Nine frosh/soph started each of the last two years, but never more than three frosh. A look at the most underclassmen starters for the Buffaloes over the last 26 seasons:

Season	Fr.	So.	Total	Season	Fr.	So.	Total	
2014	3	9	12	2004	1	7	8	
2009	3	8	11	2008	1	7	8	
2018	3	6	9	2012	2	6	8	
2019	2	7	9	2020	1	6	7	
2003	1	7	8					

# **OFF-SEASON FULL-TIME STAFF CHANGES**

Wilson, Maxie Promoted On Defense, Cook On Offense; Smith, Turley New Additions

Head coach **Karl Dorrell** announced several staff changes in January and February. He promoted **Chris Wilson**, in his second stint as a member of the University of Colorado's football staff, from defensive line coach to defensive coordinator; he's continue to coach the linemen. Safeties coach **Brett Maxie** was promoted to defensive passing game coordinator and **Bryan Cook** promoted to tight ends coach. He also the hiring of **Mark Smith** as inside linebackers coach and **Shannon Turley** as CU's new strength and conditioning coach.

Wilson and Maxie certainly know football, and particularly defense. The pair have coached in 693 games combined on the college and professional levels, all on the defensive side of the ball, between 49 seasons between them. Wilson will continue to coach the defensive line.

Wilson replaces Tyson Summers, who was let go in early January while Turley replaces Drew Wilson, who did not have his contract renewed; Smith takes over the inside linebackers that Summers tutored in 2020. Cook, who replaces Taylor Embree (hired by the New York Jets in January), is beginning his third year on the Colorado staff, originally joining as the director of quality control for the defense in 2019 under then-head coach Mel Tucker. Snapshots of all:





#### THE VERTICAL GAME (EXPLOSION PLAYS)

CU, as in the case with most teams, often is most dangerous on offense when the unit can strike for the big play both via the rush and pass. Colorado had 57 "explosion" plays in 2016, or ones that gained 20 or more yards; that was the most by a CU team since 2007 (49 in 2017). Here's a look at CU's 20-plus plays in recent memory, not including bowls, going back to 1994, when CU had a high of 76 plays over 20-yards, almost equal in nature (37 rush, 39 pass):

Season	Total	Rush	Pass
994	76	37	39
995	61	11	50
1996	64	12	52
1997	46	9	37
1998	40	11	29
1999	57	12	45

#### 100/300

The Buffaloes have historically done well when holding the opponent to under 100 yards rushing and under 300 yards total offense. Dating back to the start of the 1985 season, Colorado is 105-15-1 when the opponent fails to reach 100 yards on the ground, and 106-20-1 when the enemy is held under 300 yards overall. CU is **12-1** and **17-0** in each, respectively, dating back to the start of the 2013 season (**1-0** in 2020).

#### **AHEAD IN A BIG WAY**

From 2006-15, the opponent had almost always had a distinct advantage in TSL (time spent in the lead), but CU reversed that and then some in 2016. The Buffs led for 457 minutes and 20 seconds, or 59 percent of the time; opponents for just 24 percent and the score tied the other 17 percent. CU led for more minutes in 2016 than it had in all 11 previous years after just eight games (and when it held the edge over an entire season just twice: 2005 and 2010. But alas, the opponent held a slight edge in both 2017 and 2018 (bowl games not included):

Season	CU	Tied	Opp.	Season	CU	Tied	Opp.	<u>Season</u>	CU	Tied	Opp.	Seaso	n	CU	Tied	Opp.
2005	320:31	101:55	297:34	2010	312:45	113:54	293:21	2015	192:47	158:14	428:59	2019.		250:05	119:03	350:52
2006	269:22	123:11	327:27	2011	191:12	78:44	510:04	2016	457:20	133:33	189:07	2020.		199:44	33:45	66:31
2007	280:56	130:11	308:53	2012	77:38	112:18	530:04	2017	285:30	132:17	302:13	2021.		0:00	0:00	0:00
2008	191:24	119:07	409:29	2013	197:17	108:56	413:47	2018	268:07	171:14	280:39					
2009	110:29	165:18	444:13	2014	261:22	83:52	374:46	2019	250:05	119:03	350:52					

#### **TURNOVER FREE**

In 2017, Colorado saw its record run of consecutive quarters played without turning the ball over end at Washington State with a fourth quarter; the streak ended at a school-record 16 straight quarters (253:52 in total time), and nearly went four straight games without one as there was just 3:20 remaining in the 28-0 loss to WSU when the streak came to a close. Colorado played 17 games out of 74 under Mike MacIntyre without a turnover, the highest percentage in any CU head coach's tenure over two years since World War II. Take a look (TFG—turnover free games; TG—total games):

Coach	TFG	(Record)	TG	Pct.	<u>Coach</u>	TFG	(Record)	TG	Pct.	<u>Coach</u>	TFG	(Record)	TG	Pct.
Mike MacIntyre	17	(11-6)	74	23.0	Dal Ward	5	(2-1-2)	110	4.5	Jon Embree	5	(1-4)	25	20.0
Bill McCartney	23	(18-3-2)	153	15.0	Bill Mallory	1	(1-0)	57	1.7	Karl Dorrell	1	(4-2)	6	16.7
Dan Hawkins	8	(3-5)	58	13.8	Chuck Fairbanks	0	(0-0)	33	0.0	Kurt Roper	0	(0-1)	0	0.0
Gary Barnett	11	(49-38)	87	12.6	two or fe	ewer s	easons/inte	erims-		Bud Davis	0	(0-0)	10	0.0
Sonny Grandeliu	s 3	(2-1)	31	9.7	Mike Hankwitz	1	(0-1)	1	100.0	Jim Yeager	0	(0-0)	19	0.0
Rick Neuheisel	3	(3-0)	47	6.4	Mel Tucker	4	(5-7)	12	33.3					
Eddie Crowder	6	(5-1)	118	5.1	Brian Cabral	1	(1-0)	3	33.3					

- Karl Dorrell became CU's third straight head coach to not have his team turn the ball over in his first game (vs. UCLA).
- Colorado has played 13 turnover-free games in its last 41, easily the school-best for a span of that few number of games. And in 2017, it nearly had a fifth—an interception on a Hail Mary as time ran out at Arizona State was the lone turnover of that game.
- Post-World War II (dating back to 1946), Colorado has played **89** turnover-free games, owning a record of **58-27-4** in those games (**2-1** in bowls).
- Colorado played at least three turnover-free games in each of the last five seasons (2015-19), easily the longest streak in school history; the **18** games without a turnover over those five seasons are the most in any five-year span in school history, besting 12 mistake-free games from 1987-91.
- Colorado has now had at least one turnover-free game for 11 straight seasons (2010-20, **30** total), now the longest run in school annals: the Buffs had at least one for 10 straight years (1998-2007, 19 total); CU also had a run of nine consecutive seasons (1987-95, 22 total).

# **ELEVEN HAVE DASHED 100 ... OR FURTHER**

In 2017 (Oct. 28), then-junior DB Nick Fisher joined a very exclusive club when he returned an interception 100 yards in the fourth quarter to close out CU's 44-28 win over California. It was the 11th 100-yard play in CU history, the fourth interception return of that length. However, the NCAA seals returns at a 100-yard maximum; if it allowed returns to be scored like the NFL, counting end zone yardage, Fisher would have been credited with a 109-yard return (CU's head statistician is also the Broncos'). It was the first 100-yard interception return since 1996, when FS Steve Rosga pulled it off against Oklahoma State (his would have been 105 yards). ILB Marcus Burton came close in 2005, when he picked one off at the half yard line and raced 99 yards for a score – at Oklahoma State.

#### COLORADO / 100-YARD PLAYS

#### **KICKOFF RETURNS**

Yards Player, Opponent, Site, Date (\*-opening kickoff of game)

100 Byron White vs. Denver at Denver, Nov. 26, 1936 (TD)

- 100 \*Cliff Branch vs. Kansas in Boulder, Nov. 7, 1970 (TD).
- 100 \*Billy Waddy vs. Kansas State in Boulder, Nov. 22, 1975 (TD).
- 100 Howard Ballage vs. Nebraska in Boulder, Oct. 21, 1978 (TD). 100
- Walter Stanley vs. Oklahoma in Boulder, Oct. 4, 1980 (TD).
- \*Ben Kelly vs. Missouri in Boulder, Oct. 9, 1999 (TD)
- Marques Mosley vs. Utah in Boulder, Nov. 23, 2012 (TD).

#### INTERCEPTION RETURNS

Yards Player, Opponent, Site, Date

- 100 Dick Kearns vs. Denver at Denver, Nov. 24, 1938 (TD).
- Johnny Zeigler vs. Colorado Mines in Boulder, Sept. 26, 1942 (TD).
- Steve Rosga vs. Oklahoma State in Boulder, Oct. 12, 1996 (TD).
- 100 Nick Fisher vs. California in Boulder, Oct. 28, 2017 (TD).





#### **FATHER-SON SCORING**

When **WR Dimitri Stanley** scored the first touchdown (and points) of his career with his 13-yard TD reception in the fourth quarter, he joined his father Walter ('81) as the fourth father-son duo to score points for the Buffs (the list; year is the last season on the Buffs):

Father: Larry Brunson, 1971 (3 TDs)
Son: Matt Brunson, 2001 (2 TDs)
Father: Marc Walters, 1986 (2 TDs)
Son: Ryan Walters, 2006 (1 TD)
Father: Walter Stanley, 1981 (5 TDs)
Son: Blake Anderson, 1994 (1 TD)
Father: Walter Stanley, 1981 (5 TDs)
Son: Dimitri Stanley, 2019-20 (3 TDs)

#### **FATHER-SON "100"**

**WR Dimitri Stanley** recorded his first 100-yard career receiving game when he caught six balls for 126 yards and a TD in CU's 35-32 win over Stanford. His father, Walter, caught five passes for 222 yards and two scores in the 1981 season opener against Tech. The younger Stanley thus joined his dad as the only father-son duo in school history to record 100-yard receiving games. How common is that at the *same school* around the nation? Here's a look from a survey of other schools, as apparently it is fairly uncommon (number in parenthesis is the number of 100-yard games for each):

School	Father, Seasons (#)	Son, Seasons (#)
Colorado	Walter Stanley, 1980-81 (1)	Dimitri, 2019-20 (1)
Florida	Lee McGriff, 1972-74 (5)	Travis, 1995-98 (7)
Illinois	John Wright, Sr., 1965-67 (12)	John, Jr., 1988-91 (1)
Kentucky	Dicky Lyons, Sr., 1966-68 (1)	Dicky Jr., 2004-08 (3)
Stanford	Ed McCaffrey, 1987-90 (8)	Christian, 2014-16 (2)
UCLA	George Farmer, 1967-69 (2)	Danny, 1996-99 (11)
Wisconsin	Al Toon, 1982-84 (6)	Nick, 2008-11 (4)

▶ And be on the alert for a potential "Brother-Brother 100." With freshman La"vontae Shenault in the regular rotation at receiver (he caught his first three career balls for 60 yards at Stanford), his older brother Laviska had eight 100-yard receiving games for the Buffaloes. They would be the first brother-brother combo to do it if the younger Shenault has a 100-yard game.

#### **INSIDE-THE-20**

(FACT: CU invented charting the red zone in 1981; as in the NFL, the 20 is not in the red zone in its stats)

The Buffaloes, after going through a period where they had their frustrations once penetrating the opponent 20-yard line, has been very efficient over the last six-plus seasons in the stats' original name, "Scoring Percentage Inside-the-20." Dating back to the start of the 2014 season, Colorado is **248-of-294** in the "Red Zone" (**84.3** percent, **175** touchdowns/**73** field goals). In 2020, the Buffaloes are off to a great start, scoring 17 of 18 penetrations with 14 touchdowns. Here's a look at CU's best Red Zone performances on offense in its history; numbers were researched from 1953 to the present (bowl games not included):

<b>RED ZONE OFFENSE</b> (I	minimum 30 penetrations of the 20)
----------------------------	------------------------------------

		_ (							
Season	Scores	(TD, FG)	TD Pct.	Pct.	Season	Scores	(TD, FG)	TD Pct.	Pct.
1985	29-of-32	(22, 7)	75.9	90.6	1969	29-of-34	(22, 7)	75.9	85.3
1994	48-of-53	(40, 8)	83.3	90.6	2003	32-of-38	(28, 4)	87.5	84.2
1997	35-of-39	(25,10)	71.4	89.7	2017	37-of-44	(25,12)	67.6	84.1
2016	51-of-57	(37,14)	72.5	89.5	1993	40-of-48	(28,12)	70.0	83.3
2014	40-of-45	(29,11)	72.5	88.9	1995	43-of-52	(33,10)	76.7	82.7
1988	37-of-42	(30, 7)	81.1	88.1	2020	17-of-18	(14, 3)	77.8	94.4
1989	50-of-57	(42, 8)	84.0	87.7	2020	17-01-10	(14, 3)	11.0	34.4
2019	30-of-35	(23, 7)	76.7	85.7					

#### **STREAKING**

Colorado has active multiple win streaks going against 11 Division I-A schools. The list: **5**—Colorado State; **4**—San Jose State; **3**—Minnesota, Stanford, Utah State, Wyoming; **2**—Arizona State, Iowa, Louisiana-Monroe, Massachusetts, Nebraska, Notre Dame and San Diego State. CU's longest current losing streaks are to Southern California (14), Texas (6), Missouri (5), Utah (4) and LSU, Michigan, Ohio State, Oklahoma State (3).

**STIFLE, EDITH! (I'm so 70s).** Since losing in Lincoln on Nov. 12, 1988 against Nebraska by a 7-0 score, the Buffaloes have won **75** straight games when holding the opponent to 13 points or less. CU has won **29** in a row when the enemy has scored 14 or fewer (since a 14-13 setback at Georgia in 2006); and have won **24** straight when the opponent has been held to 17 or fewer points (dating to a 17-10 loss at Iowa State in 2009, Colorado's last loss at home when allowing 13 points or less was the 1987 season opener against Oregon, when the Ducks left Boulder with a 10-7 win.

**FUN FOUR FACT**. Four schools can boast that they have won a national championship in football, have had a Heisman Trophy winner, a U.S. Supreme Court Justice and at least one man that either walked on the Moon or traveled there to and from. Those are **Colorado**, Michigan, Texas and Army-West Point. For CU, that would be **Rashaan Salaam** (Heisman), **Byron White** (Supreme Court) and Apollo command module pilots **Jack Swigert** (Apollo 13) and **Stuart Roosa** (Apollo 14). Other schools that would join the above with at least one astronaut (who was not on an Apollo mission) include California, Navy, Stanford and Wisconsin. **CARRY OUT TO FIVE**: Throw in a U.S. Open (golf) winner, and the only schools with all five are CU (**Hale Irwin, Steve Jones**) and Texas.





#### **COLORADO BY THE NUMBERS IN 2020**

- **0 0, 0 0** CU shutout the opponent in back-to-back second halves (SDSU, Arizona) for the first time 2002 (Baylor, Texas Tech).
  - 1st The first season since 1966 that CU's live buffalo mascot "Ralphie" has not led the team out on the field (five different buffalos have done it for 53 years;
  - **1:38** (a.m.) The time Colorado returned to the Champions Center on campus from its road victory at Arizona;
- **1-of-19** San Diego State's second down efficiency (thus when combined with 4-of-17 on third and 0-of-1 on fourth, all added to **5-of-37**);
  - 3:24 The average length of CU's games in 2020 (the quickest—at Arizona, 3:09; the longest—UCLA, 3:41). The average in 2019: 3:14;
  - 4th Karl Dorrell became the fourth coach since 1932 to win his debut at the reins of the CU program with the Buffs' 48-42 win over UCLA;
  - 5 The number of regular season games played in 2020, the fewest since 1918 (when CU went 2-3, also the year of the last major U.S. pandemic);
  - **5-5** Colorado's record in Pac-12 Conference openers, including this year's 34-31 win at Arizona State (**3-1** on the road);
  - 8 The number of drives the opponent has started in Colorado territory in 2020 (out of 69 possessions, only three scores (2 FG/1 TD);
  - 8th Time since league players-of-the-week started being selected (in 1963), CU had both offensive (QB Sam Noyer) and defensive (ILB Nate Landman) vs. Stanford;
  - 11 The number of regular season Pac-12 games that were cancelled due to COVID-19 issues (affecting 11 of the 12 schools—all but Oregon State);
  - 11 The Buffaloes have had at least one turnover-free game for the last 11 seasons, the longest run in school history (CU had none vs. UCLA);
  - **12.8** The percentage of plays (243 of 1,902) that CU seniors played on the offensive line in 2020 (regular season; all by senior OG/C Kary Kutsch);
    - **13** The number of true freshmen the Buffs played in 2020 (**7** offense/**5** defense/**1** specialist);
    - 14 The number of times CU ran at least one play in UCLA territory (out of 16 possessions) in the season opener;
    - 17 The number of quarters CU has scored in 2020, including the first 12 of the year;
    - 17 The number of different NFL teams that have scouted the Buffaloes on game days in 2020;
    - 17 Colorado was one 17 schools entering 2020 that didn't have a quarterback on its roster that had made a previous start;
- **18-22** San Diego State ran **18** plays in plus territory for a net **22** yards, and never penetrated CU's 20 (red zone).
  - 23 The number of fumbles by CU tailbacks (on offense) in 92 games from 2013-20 (2,613 carries; 1 this year in 174; 8 in the last 1,142);
  - 23 The number of nights the team stayed at the Millennium Harvest House in pseudo-bubble during the team's preseason camp (Oct. 9-31);
  - 27 Karl Dorrell was named the 27th head coach in Colorado history on February 23, 2020 (only Bill McCartney was named later, on June 9, 1982);
  - **28** The number of players who have made their debut in CU uniform this season;
- **28-2** CU's record in season openers since 1967 when scoring first;
- **31** The number of games decided by one score (8 points or less) that CU has been involved in over the last seven seasons (nine of the last 15 games);
- **31** The number of Colorado games played in less than three hours since 1990 (out of **372** games; last: 2:59 versus Stanford on Nov. 9, 2019);
- 35 The number of points Colorado scored in the first half in the season opener against UCLA, its most in a first half dating back to at least 1923;
- **35+** The number of points Colorado scored in its first two games, the 17th time it has done so in school history and fourth time this century (2005-13-16-20).
- **37-of-56** The number of coin tosses CU has won dating back to the '16 opener (**66.1%**; **2**-of-**6** this year; CU was 13-of-14 in '16);
  - **37.1** The third down efficiency of opponents against Colorado in the state's borders since the '09 opener (420-of-1,132).
  - **38** The average yardline CU has made its 17 punts from (about 6 yards higher than last year and 10-12 above the usual average);
  - **38.9** The opponents' combined percentage on third down inside-the-CU 20 (115-of-296) in the last 123 games (dating to 2008; 3-of-9 this year);
  - 45< The time in hours between when CU found out the USC game was canceled (7 p.m. on Thurs., Nov. 26) and kickoff with San Diego State (3:37 on Sat., Nov. 28);
  - **47-1** Colorado's all-time record when holding the opponent to under 100 yards in both rushing and passing (SDSU had 79 and 76, respectively);
  - **50.0** The average temperature at kickoff for CU's four games thus far in 2020 (compared to **63.3** for 12 games in 2019);
  - 63 The number of days the start of CU's 2020 season was delayed due to the COVID-19 pandemic (Sept. 5 to Nov. 7);
  - **65.6** Colorado's third down efficiency on 3rd-&-4 or less the last three seasons (**200-of-305**; 16-of-24 this season/64.7 on 3rd-&-1: **80-of-104**);
  - **94.4** CU's scoring percentage inside-the-20 (Red Zone), scoring **17** of **18** times (**14** touchdowns);
  - 129 The number of yards gained by opponent running backs in the first three games of 2020 (on 45 carries; Arizona's two carried 29 times for 239);
- **189:37** The time Colorado has been in the lead in 2020, or **79** percent of the time;
  - 199 The number of career points scored by PK James Stefanou, who announced his retirement from the game due to injuries on Nov. 9;
  - 240 The number of touches the Buffaloes had this season before committing its first fumble (on a center snap; included 161 scrimmage plays);
  - **320** The number of all-time wins Colorado has recorded at Folsom Field since it opened on Oct. 11, 1924 (**409** overall at all home venues);
  - **342** The number of days between CU's final game in 2019 and its first game in 2020 (Nov. 30 Nov. 7);
  - 554 The attendance at CU's opener against UCLA (limited due to COVID-19); likely the lowest figure since **Teddy Roosevelt** was president (1901-1909).
  - **714** The number of all-time wins by Colorado, as the Buffaloes became the 25th school to win 700 games.

#### **LEFTOVER COLORADO BY THE NUMBERS IN 2019**

- **0-7-2** The Buffs record in Pac-12 road "doubleheaders" (road games in back-to-back weeks: no sweeps, two splits, swept six times); Oregon-Wash. State (0-2) in 2019.
- 2-4-2 The Buffs record in Pac-12 home "doubleheaders" (two sweeps—WSU and Utah in 2016 and Stanford and Washington this year; two splits, swept four times);
  - 8 The number of fourth quarter sacks by the Buffs in 12 games (double the number of four in the quarter in all of 2018);
- 16 The number of solo (and total) tackles ILB Nate Landman had at Oregon, tied for the fifth-most unassisted in a game in CU history;
- 17-14 The first half scoring edge for CU against USC; the Trojans had outscored the Buffs 180-47 in the eight previous first halves;
- **18-6** Colorado's non-conference record dating back to the start of the 2013 season (includes Pac-12 title game and Alamo Bowl; **18-4** regular season);
- 19 The number of possessions the opponent started in CU territory (out of 144; 12 led to scores: 9 TDs/3 FG).
- **65.9** The opponents' TD percentage on drives inside-the-20 (red zone) against CU (**27** TDs/**41** trips; **8** field goals, **6** non-scores);
- **98.8%** The percentage of capacity this season in six games at Folsom Field (49,573 average for a capacity of 50,183; some passes included in attendance);

# LITTLE KNOWN RARITY

In CU history, the Buffaloes have had a 100-yard rusher and receiver in the same game on **49** occasions (**38-11** when this occurs). Since CU joined the Pac-12 in 2011, it has occurred **19** times overall (once each in 2011, 2012, 2013, 2014, 2015, 2019 and now 2020; four times in 2016, thrice in 2017 and four times in 2018). In 2001, the first time the same player had 100 yards in both in the same game at Colorado occurred when **TB Cortlen Johnson** had 172 rushing and 105 receiving at Iowa State. *The full list can be found on page 183 of the 2020 CU Media Guide*.



#### 2021 SENIORS /"SUPER" JUNIORS (12) Player Pos. Ht. Wt. CI. Exp. Hometown (High School/Previous College) Major (Minor) **Grad Status APPLETON II, Curtis** 6- 1 180 Jr.-2 2L Dec. 21 Englewood, Colo. (Cherry Creek/Washburn) Sociology Jr.-2 ARIAS, Daniel WR 6-4 205 Mill Creek, Wash. (Henry M. Jackson) Strategic Communication (Communication) May '22 3L FONTENOT, Alex TB 6- 0 205 Jr.-2 21 Richmond, Texas (George Ranch) Sociology (Atmospheric & Oceanic Studies) Dec. '21 Olive Branch, Miss. (Center Hill/Northwest Mississippi CC) JACKSON, Justin DL 6- 2 280 Jr.-2 1L Sociology Aug. '22 JORDAN, Janaz DL 6- 4 305 Jr.-2 2L Hampton, Va. (Bethel/Hinds Community College) **Ethnic Studies** Dec. '21 **Business: Management & Marketing** \*LANDMAN, Nate ILB 6-3 235 Sr.-2 41 Danville, Calif. (Monte Vista) Dec. '21 LANG, Terrance DL 6-7 285 Jr.-2 3L Pomona, Calif. (Maranatha) Sociology May '22 LYLE, Anthony S 6- 0 190 Jr.-2 1L Lafayette, Colo. (Legacy/Eastern Michigan) **Economics** May '22 LYNCH, Matt ΤE 6- 5 245 Gr.-2 1L Broomfield, Colo. (Legacy/UCLA) **Graduate Studies** Dec. '21 LYTLE, Chance 0L 6- 7 340 Jr.-2 3L San Antonio, Texas (Churchill) Music & Voice Performance Dec. '21 Miami, Fla. (Booker T. Washington/Nebraska/Coahoma CC) THOMAS, Guy 6- 4 230 0LB Jr.-2 1L Communication Dec. 21 WATTS, Josh 200 Hobart, Tasmania AUSTRALIA (Guilford Young/Deakin University) **Economics** May '22

(\*-fifth-year senior)

2021 GRADU	MΞ	(15	)					
Player	Pos.	Ht.	Wt.	CI.	Exp.	Hometown (High School/Previous College)	Degree	Graduate Major/Program
*BARNES, Robert	ILB	6- 2	230	Gr.	TR	Southlake, Texas (Carroll/Oklahoma)	Communication (Oklahoma/Dec. '20)	GC-Supply Chain Foundations
DOSS, Jeremiah	DL	6- 4	265	Sr2	2L	Jackson, Miss. (Northwest Rankin/Hinds CC)	Ethnic Studies (Aug. 21)	Additional undergraduate courses
JACKSON, Jaylon	WR	5-10	180	Jr2	3L	Cedar Hill, Texas (Cedar Hill)	Communication (May '21)	Additional undergraduate courses
KUTSCH, Kary	0L	6- 5	310	Sr2	3L	Redding, Calif. (Shasta/Butte College)	Sociology (Aug. 21)	MS-Organizational Leadership
*LAMB, Jack	ILB	6- 4	220	Gr.	TR	Temecula, Calif. (Great Oak/Notre Dame)	Business/Finance (Notre Dame/May '21)	MS-Supply Chain Management
LEWIS, Isaiah	S	6- 0	205	Jr2	3L	Granite Bay, Calif. (Granite Bay)	Communication (Dec. '20)	MS-Organizational Leadership
*LYNCH, Matt	TE	6- 5	245	Gr2	1L	Broomfield, Colo. (Legacy/UCLA)	Sociology (UCLA/May '20)	MS-Organizational Leadership
MAGRI, Nico	TE	6- 3	280	Jr2	3L	Lafayette, Colo., (Monarch)	Business/Management & Finance (May '2	?1) MS-Organizational Leadership
MILLER, Chris	S	6- 0	190	Jr2	3L	Denton, Texas (Denton)	Strategic Communication (May '21)	GC-Cybersecurity
POPLAWSKI, Jared	TE	6- 4	240	Jr2	1L	Scottsdale, Ariz. (Saguaro)	Communication (Aug. 21)	Additional undergraduate courses
PURSELL, Colby	0L	6- 4	305	Jr2	3L	Valencia, Calif. (Hart)	Ecology/Environmental Biology (Dec. '20)	MS-Organizational Leadership
RUSSELL, Brady	TE	6- 3	255	Jr2	3L	Fort Collins, Colo. (Fossil Ridge)	Strategic Communication (May '21)	MS-Organizational Leadership
VAN DIEST, Jonathan	ILB	6- 1	230	Jr2	3L	Louisville, Colo. (Cherry Creek)	Business/Management (Dec. '20)	MS-Organizational Leadership
WELLS, Carson	0LB	6- 4	250	Jr2	3L	Bushnell, Fla. (South Sumter)	Business/Accounting & Finance (May '21)	MS-Organizational Leadership
*WRAY, Max	0L	6- 7	285	So3	TR	Franklin, Tenn. (Franklin/Ohio State)	Communication (Ohio State/May '21)	MS-Organizational Leadership
*—graduate transfers	from	other n	rogran	ns: GC	Gra	eduate Certificate Program		

<sup>-</sup>graduate transfers from otner programs; GC—Graduate Certificate Program.

# **GRADUATION REVIEW**

(Through August 2021) Over the last 20 years, Colorado has had 358 of its 393 seniors graduate, translating to 91.1 percent in this time frame (including 17 of the 20 seniors in 2019); these are the 2001-2020 senior classes, including those players who received medicals. Over the last 13 years, 243 of the last 263 have graduated (92.4%), with 10 of those 20 either playing in the NFL or attempting to do so and haven't yet been able to complete their requirements. NCAA numbers will not match these (it doesn't allow a school to count transfers who graduate, but it does count against a school if it had a player transfer; it also does not count walk-ons). It is one of the reasons the numbers are skewed to be lower than they really are, especially at tougher academic schools like Colorado and its Pac-12 brethren. TEAM GRADE POINT AVERAGE: The team's 2.794 cumulative grade point average through the Spring 2021 semester is its highest on record (data collected since 1996); the team has 21 straight semesters over a 2.5. Its spring semester ('21) GPA of **2.8514** is also an all-time non-COVID best.

#### 100+ RETURN YARDS NOT THAT COMMON

Often lost in all the conversation about total offense and defense are return yards - but they often swing a game. In 2017, CU owned a 396-234 edge, and had two games with 100-plus return yards (116-9 versus Texas State and 126-5 against Cal). CU's had just **five** games since 2002 with over 100 return yards in a game (and have had two in the same season just that once since 2002; the last time with three was 2001). In 2016, CU had 175 against UCLA in its 20-10 win, and they played a huge role, accounting for one touchdown via punt return and setting up CU's lone offensive score via an interception return. It was the most return yards by the Buffs since Oct. 26, 2002, when they had 183 in a 37-13 win over Texas Tech (125 interception, 44 punt, 14 fumble). The other two games with 100-plus came in 2008 against Eastern Washington (135) and in 2013 against Central Arkansas (125).

- ► In 2018, CU had an overall edge of 372-275, which included 87-0 against CSU and 32-(-2) at Nebraska.
- ► In 2019, the opponent held the advantage by **322-106**, largely from the last seven games, with a margin of **296-55**.
- ► For the ultimate example of how rare 100 return yards can be, look no further than CU's game at UCLA in 2017. The Buffs held the edge in return yardage ... 1-0. There were no punt or fumble returns, no miscellaneous returns, and the only yard game on the lone interception and return of the game. And then against Arizona, the Wildcats had a **6-0** edge (a single punt return). Through 11 games in 2019, CU had not allowed a non-offensive score; but Utah's punt return score in the finale prevented the Buffaloes not allowing an opponent to record at least one touchdown by a return since 2006 (and it shouldn't have counted; a blatant block in the back went unnoticed).
- ► In 2020, the opponents hold a slight edge, 213-179, with the bulk of the yards coming on an 81-yard punt return (CU) and a 57-yard interception runback (SDSU).

#### 99 IS SO NICE

Colorado scored for the seventh time in its history on a 99-yard drive to close out the scoring in the 2015 Arizona State game. TB Christian Powell started it with a 42-yard burst from the CU 1, and a Sefo Liufau-to-Nelson Spruce touchdown pass covering 31 yards ended the seven play march over a gassed ASU defense. CU covered the 99 yards in the third fewest plays of the seven, and it was just the second to occur in Boulder:

99—vs. Northwestern at Evanston, Sept. 29, 1951 (6 plays)

99—vs. Miami, Fla., at Miami, Oct. 13, 1961 (21 plays)

99—vs. Iowa State in Boulder, Oct. 29, 1988 (8 plays)

99—vs. Oklahoma at Norman, Oct. 19, 1991 (8 plays)

99—vs. Oklahoma at Norman, Oct. 19, 1991 (14 plays)

99—vs. Oklahoma State at Stillwater, Oct. 27, 2001 (5 plays)

99—vs. Arizona State in Boulder, Sept. 13, 2014 (7 plays)





#### **CAREER GAMES PLAYED/STARTED CHART**

Listed below are the career games played/started for the players on the 2021 Colorado Buffaloes. The players on the opening camp roster collectively had played in **781** games, with just **247** starts. The list (*includes the 2020 Alamo Bowl*: KEY: G—games; GS—games started; CGS—consecutive games started):

Player	G	GS (	CGS	<u>Player</u>	G	GS (	:GS	<u>Player</u>	G	GSC	CGS	<u>Player</u>	G	GSC	<u>GS</u>	<u>Player</u>	G GS CGS
AMAYA	0	0	0	FILLIP	16	8	6	LYNCH	5	1	1	POPLAWSKI	10	0	0	TAYLOR	0 0 0
ANDERSON	0	0	0	FINNESETH	0	0	0	LYTLE	18	3	0	PRICE, E.	12	_	_	THOMAS	5 4 1
APPLETON	10	0	0	FONTENOT	23	11	0	MACIAS	0	0	0	PURSELL	22	20	2	TOLL	0 0 0
ARIAS	29	2	0	GONZALEZ	6	6	6	MADDOX	0	0	0	RAY	16	1	0	TURNBULL	0 0 0
BARNES	0	0	0	GRANT	2	0	0	MAEA	0	0	0	REED	0	0	0	VAN DIEST	24 7 1
BAUGH	0	0	0	GUSTAV	9	0	0	MAGALEI	0	0	0	REZNIK	0	0	0	WAGNER	0 0 0
BECKER	0	_	_	HAM	5	0	0	MAGRI	29	0	0	RICE	6	1	1	WARCHUCK	0 0 0
BEDELL	6	0	0	HARPER	0	0	0	MARTIN	0	0	0	ROBINSON, R.	17	0	0	WATTS	6 — —
BELL	21	2	0	HARRISON	0	0	0	MILLER, C.	12	4	0	ROBINSON, T.	0	0	0	WEIHER	0 0 0
BETHEL	4	0	0	HESTERA	0	0	0	MILLER, K,	0	0	0	RODDICK	18	8	1	WELLS	28 22 <b>15</b>
BLACKMON	18	11	6	HUBBARD	0	_	_	MONTGOMERY	10	1	0	RODMAN	18	3	0	WILEY	6 0 0
BROUSSARD	6	5	4	JACKSON, Ja,	23	0	0	MOORE	0	0	0	RUSSELL	26	16	0	WILLIAMS, Al.	6 0 0
CARPENTER	2	0	0	JACKSON, Ju.	1	0	0	MOTT	0	0	0	SAMI	16	13	0	WILLIAMS, M.	5 0 0
CARTER	0	0	0	JOHNSON	1	0	0	MURRAY	3	0	0	SCHMANSKI	5	3	0	WILLIAMS, R.	0 0 0
CHRISTIAN-LICHTE	EN O	0	0	JORDAN	17	6	4	NOTARAINNI	0	0	0	SEAVALL	0	0	0	WILLIS	4 — —
CLAYTON	3	0	0	JYNES	5	1	0	OFFERDAHL	0	0	0	SHENAULT	8	3	0	WOODS	0 0 0
DAHLKE	0	0	0	KUTSCH	28	16	1	OLIVER	0	0	0	SHROUT	0	0	0	WOLVERTON	0 0 0
DAVIS	17	0	0	LAMB	0	0	0	OLSEN	0	0	0	SIMON	0	0	0	WRAY	0 0 0
DEITCHMAN, J.	0	0	0	LANDMAN	40	29	0	ORTEGA	0	0	0	SMITH, A.	0	0	0	2021 TOTALS	781 247 —
DEITCHMAN, T.	0	0	0	LANG	28	16	0	PASSARELLO	0	0	0	SMITH, D.	12	0	0	2020 TOTALS	1099 369 —
DEMPSEY	0	0	0	LEE	3	0	0	PELL	9	0	0	STACKS	4	0	0		
DOSS	11	0	0	LEMONIOUS-CRAIG	3	0	0	PENRY	0	0	0	STANLEY	21	16	8		
DUBAR	0	0	0	LEWIS, B.	1	0	0	PERRY, M.	14	3	0	STEWART	0	0	0		
FAURIA	0	0	0	LEWIS, I.	27	5	5	PERRY, Q.	7	0	0	STRIKER	3	0	0		
FENSKE	0	0	0	LYLE	6	0	0	PITTMAN	5	0	0	SURPRENANT	0	0	0	:	

#### **Returning Highs & Lows:**

MOST GAMES: 1,080 (2005), 1,072 (2016), 1,053 (2006), 1,027 (2017), 924 (2001). MOST STARTS: 412 (2016), 327 (2015), 326 (2001), 314 (2014), 313 (2010). FEWEST GAMES: 674 (2012), 694 (2000), 752 (2019), 761 (2004), 761 (2020). FEWEST STARTS: 179 (2019), 182 (2004), 193 (2018), 220 (1995), 223 (2000, 2012).

LAST TRUE FRESHMEN TO START: CB Christian Gonzalez, WR Brenden Rice (2020); CB Tarik Luckett, TB Jaren Mangham, S Mark Perry, DT Na'im Rodman, CB K.J. Trujillo (2019); DE Israel Antwine, OT Frank Fillip, WR Dimitri Stanley (2018); TB Patrick Carr, CB Nick Fisher, CB Isaiah Oliver, ILB Grant Watanabe (2015); WR Shay Fields, WR Donavan Lee, DE Christian Shaver, S Evan White (2014).

LAST TRUE FRESHMEN TO START AT QUARTERBACK: Sefo Liufau (2013), Tyler Hansen (2008), Craig Ochs (2000), Koy Detmer (1992). IN A SEASON OPENER: Has not occurred. LAST TRUE FRESHMEN TO START AT RUNNING BACK: TB Patrick Carr (2015), Michael Adkins II (2013), Donta Abron, Christian Powell (2012); Darrell Scott (2008), Rodney Stewart (2008), Brian Lockridge (2007), Brian Calhoun (2002), Marcus Houston (2000). IN A SEASON OPENER: Kent Kahl (1991).

LAST REDSHIRT FRESHMEN TO START: OG Casey Roddick, DT Jalen Sami, WR Dimitri Stanley (2019), DE Terrance Lang, CB Chris Miller, OG Jake Moretti, C Colby Pursell, TE Brady Russell, OT William Sherman, OLB Carson Wells (2018); CB Trey Udoffia (2017); OT Aaron Haigler, OG Tim Lynott, QB Steven Montez (2016).

LAST PLAYERS TO START FOR THE FIRST TIME AS A SENIOR: QB Sam Noyer (2020); TE Beau Bisharat, S Lucas Cooper, OLB Nu'umotu Falo, OT Arlington Hambright, TE Jalen Harris, S Mikial Onu, OG Jack Shutack, OLB Alex Tchangam (2019); TB Kyle Evans, TB Travon McMillian, S Kyle Trego (2018); Six players in 2011.

LAST PLAYERS TO START WHILE A WALK-ON: TE Matt Lynch (2020); TE C.J. Schmanski (2020); OG Jack Shutack (2019); FS Ryan Moeller (2014); FB Jordan Murphy (2013); WR Dusty Ebner, C Keenan Stevens (2009).

#### **14 MADE FIRST CAREER STARTS IN 2020**

In the 2020 season opener against UCLA, five Buffaloes made their first career starts: WR Daniel Arias, WR Maurice Bell, TB Jarek Broussard, CB Christian Gonzalez, QB Sam Noyer and OLB Guy Thomas. Two more joined the list at Stanford: SS Isaiah Lewis and OG Chance Lytle, two more against San Diego State (WR La'Vontae Shenault, TE C.J. Schmanski), C Joshua Jynes getting the call at Arizona and OLB Jamar Montgomery and OG Kanan Ray versus Utah. In the Alamo Bowl, TE Matt Lynch and WR Brenden Rice made their first starts. Gonzalez made some history:

Historically: Only 14 true freshmen have started from scrimmage for CU in a season opener: TB Billy Waddy, 1973 (at Louisiana State); CB Victor Scott and OLB Scott Hardison, 1980 (at UCLA); HB Eric Bieniemy, 1987 (vs. Oregon); OG Clint Moore, 1991 (vs. Wyoming); ILB Jordon Dizon, 2004 (vs. Colorado State); CB Greg Henderson, 2011 (vs. Hawai'i); CB Kenneth Crawley and WR Gerald Thomas, 2012 (vs. Colorado State); ILB Addison Gillam, 2013 (vs. Colorado State); WR Shay Fields and DE Christian Shaver, 2014 (vs. Colorado State); DE Israel Antwine, 2018 (vs. Colorado State) and CB Christian Gonzalez, 2020 (vs. UCLA). Add a 15th for the first play of the game/season on special teams (kickoff coverage team): PK Kevin Eberhart (2003, kicked off vs. CSU in Denver).

**ANNUAL FIRST-TIME STARTERS:** 1984 (29), 1985 (9), 1986 (15), 1987 (14), 1988 (16), 1989 (7), 1990 (16), 1991 (23), 1992 (15), 1993 (7), 1994 (6), 1995 (11), 1996 (8), 1997 (14), 1998 (27), 1999 (14), 2000 (16), 2001 (12), 2002 (16), 2003 (20), 2004 (12), 2005 (11), 2006 (24), 2007 (18), 2008 (15), 2009 (18), 2010 (21), 2011 (21), 2012 (21), 2013 (12), 2014 (14), 2015 (23); 2016 (5); 2017 (11); 2018 (24); 2019 (20); 2020 (14), **2021 (0)**.

#### **EXPERIENCE ANALYSIS**

A look at annual fluctuations in the percentage of upperclassmen starting games over the two decades at Colorado; in 2012, the Buffaloes started its fewest seniors believed ever (17.8%) and a record number of freshmen (28.0%; 21.6% true frosh). A year-by-year glance at starts by class since 1999:

Season	G	SR	JR	S0	FR	(RS-True)	UpperCI%	Fr-Pct.	Season	G	SR	JR	S0	FR	(RS-True)	UpperCI%	Fr-Pct.
1999	12	115	42	86	21	(20-1)	59.5	8.0	2011	13	141	55	57	33	(10-23)	68.5	11.5
2000	11	55	116	38	33	(15-18)	70.7	13.6	2012	12	47	84	59	74	(17-57)	49.6	28.0
2001	13	102	95	83	7	(7-0)	68.9	2.4	2013	12	70	92	69	33	(4-29)	61.4	12.5
2002	14	155	130	14	9	(0-9)	92.5	2.9	2014	12	83	50	96	35	(18-17)	50.4	13.3
2003	12	105	49	78	32	(14-18)	58.3	12.1	2015	13	59	110	86	31	(25- 6)	59.1	11.7
2004	13	72	103	100	11	(0-11)	61.2	3.8	2016	14	141	116	27	24	(24- Ó)	83.4	7.8
2005	13	116	112	48	10	(4-6)	79.7	3.5	2017	12	127	85	44	8	(8- Ó)	80.3	3.1
2006	12	92	84	73	15	(11-4)	66.7	5.7	2018	12	91	66	57	50	(35-15)	59.5	18.9
2007	13	89	106	42	49	(29-20)	68.2	17.0	2019	12	86	77	68	33	(21-12)	61.7	12.5
2008	12	106	54	63	41	(24-17)	60.6	15.5	2020	6	37	49	36	10	(3- 7)	65.2	7.6
2009	12	57	90	89	28	(24-4)	55.7	10.6	2021	O	0	Ō	0	Ó	(O- O)	0.0	0.0
2010	12	82	111	37	34	(22-12)	73 1	12 9							, -,		





# **2021 PARTICIPATION CHART**

The participation chart for the 2021 Colorado Buffaloes; KEY: S—started; ✓—played; DNP—dressed, but did not play; INJ—injured/illness; SSP—suspended; (—)—denotes did not dress; •—saw first action as a Buffalo in 2021:

suspended, (—)—denotes did not dress, —saw instraction as a
Player UNC A&M MIN ASU USC UA CAL UO OSU Ucla UW UU AMAYA
ANDERSON
APPLETON
ARIAS
BARNES
BAUGH
BECKER
BEDELL
BETHEL
BLACKMON
BROUSSARD
CARPENTER
CARTER
CHANDLER
CHRISTIAN-LICHTENHAN
CLAYTON
DAHLKE
DAVIS
DEITCHMAN, J.
DEITCHMAN, T.
DEMPSEY
DUBAR
FAURIA
FENSKE
FILLIP
FINNESETH
FONTENOT
GONZALEZ
GRANT
GUSTAV
HAM
HARPER
HARRISON
HESTERA
HUBBARD
JACKSON, Ja.
JACKSON, Ju. JACOBSEN
JOHNSON
JORDAN
JYNES
KUTSCH
LAMB
LANDMAN
LANG
LEE
LEMONIOUS-CRAIG
LEWIS, B.
LEWIS, I.
LYLE
LYNCH
LYTLE
MACIAS
MADDOX
MAEA
MAGALEI
MAGRI
MARTIN
MILLER, C.
MILLER, K.
MONTGOMERY

MOORE MOTT MUTRAY NOTARAINNI OFFERDAHL OLIVER OLSEN OSTEGA PASSARELLO PELL PENRY PERRY, M. PERRY, M. PERRY, Q. PITITMAN POPLAWKSI PRICE PURSELL RAY REED REZNIK RICE REBINSON, T. ROBDINSON, T. ROBDINSON, T. RODDICK RODMAN RUSSELL SAMI SEAVALL SHENOUT SIMON STACKS STANLEY STEWART STRIKER SURPREWANT TAYLOR THOMAS TOLL TURNBULL VAN DIEST WAGNER WARCHUCK WHILIAMS, A. WILLIAMS, R. WILLIS WOORS WOODLYSETON WARAY DORSESED PLAYED PLAYED PLAYED PLAYED PORTS	Player	UNC A&M MIN ASU USC UA CAL UO OSU Ucla UW UU
MOTT MURRAY NOTARAINNI OFFERDAHL OLIVER OLIVER OLIVER ORTEGA PASSARELLO PELL PENRY PERRY, M. PERRY, Q. PITTMAN POPLAWKSI PRICE PURSELL RAY REED REZNIK RICE ROBINSON, R. ROBINSON, T. ROBINSON, T. ROBINSON, T. ROBINSON T. RO		ONE AGIN MIN ADO OSC OA CAL OO OSO OGA OW OO
MURRAY NOTARAINNI OLIVER OLSEN ORTEGA PASSARELLO PELL PENRY PERRY, M. PERRY, Q. PITITMAN POPLAWKSI PRICE PURSELL RAY REED REZNIK RICE ROBINSON, T. RODDICK RODMAN RUSSELL SAMI SCHMANSKI SEAVALL SAMI SHANULT SIMON SMITH, A. SMITH, D. STACKS STANLEY STEWART STRIKER SURPRENANT TAYLOR THOMAS TOLL TURNBULL VAN DIEST WAGNER WARCHUCK WATTS WEILER WILLIAMS, A. WILLIAMS, M. WILLIAMS, M. WILLIAMS, M. WIRAY DRESSED		
NOTARAINNI OFFERDAHL OLIVER OLSEN ORTEGA PASSARELLO PELL PENRY PERRY, M. PERRY, Q. PITTMAN POPPLAWKSI PRICE PURSELL RAY REED REZNIK RICE ROBINSON, R. ROBINSON, R. ROBINSON, T. RODDICK RODMAN RUSSELL SAMI SCHMANSKI SEAVALL SHENDLT SHROUT SIMON STACKS STANLEY STEWART STRIKER SURPRENANT TAYLOR THOMAS TOLL TURNBULL VAN DIEST WAGNER WARRY WEILIAMS, A. WILLIAMS, R. WINCASSED		
OFFERDAHL OLIVER OLISEN ORTEGA PASSARELLO PELL PENRY PERRY, M. PERRY, M. PERRY, Q. PITTMAN POPLAWKSI PRICE PURSELL RAY REED REZNIK RICE ROBINSON, R. ROBINSON, T. ROBINSON, T. ROBINSON, T. ROBINSON SELL SAMI SCHMANSKI SEAVALL SHENAULT SHROUT SIMON SMITH, A. SMITH, A. SMITH, D. STACKS STANLEY STEWART STRIKER SURPRENANT TAYLOR THOMAS TOLL TURNBULL VAN DIEST WAGNER WARCHUCK WATTS WEILER WILLIAMS, A. WILLIAMS, A. WILLIAMS, R. WILLIAMS, R. WILLIS WOODS WOOLVERTON WARAY DRESSED		
OLIVER OLSEN OLSEN OLSEN ORTEGA PASSARELLO PELL PENRY PERRY, M. PERRY, M. PERRY, O. PITTMAN POPLAWKSI PRICE PURSELL RAY REED REZNIK RICE ROBINSON, R. ROBINSON, T. RODDICK RODMAN RUSSELL SAMI SCHMANSKI SCHMANSKI SCHMANSKI SCHMANSKI SCHMANSKI SHENDUT SIMON SIMON SMITH, A. SMITH, D. STACKS STANLEY STEWART STRIKER SUPPRENANT TAYLOR THOMAS TOLL TURNBULL VAN DIEST WAGNER WARCHUCK WATTS WEILLS WILLIAMS, R. WIRLY VARY VARY VARY VARY VARY VARY VARY VAR		
OLSEN ORTEGA PASSARELLO PELL PENRY PERRY, M. PERRY, Q. PITTMAN POPLAWKSI PRICE PURSELL RAY REED REZNIK RICE ROBINSON, R. ROBINSON, T. RODDICK RODMAN RUSSELL SAMI SCHMANSKI SEAVALL SHENAULT SHROUT SIMON SMITH, A. SMITH, A. SMITH, D. STACKS STANLEY STEWART STRIKER SURPRENANT TAYLOR THOMAS TOLL TURNBULL VAN DIEST WAGNER WARCHUCK WATTS WILLIAMS, R. WIRLIS WOODS WOOLVERTON WARAY DRESSED		
ORTEGA PASSARELLO PELL PENRY PERRY, M. PERRY, M. PERRY, O. PITTMAN POPLAWKSI PRICE PURSELL RAY REED REZNIK RICE ROBINSON, T. ROBINSON, T. RODDICK RODMAN RUSSELL SAMI SCHMANSKI SCHMANSKI SCHANOUT SIMON SMITH, A. SMITH, D. STACKS STANLEY STEWART STRIKER SURPRENANT TAYLOR THOMAS THOMAS TOLL TURNBULL VAN DIEST WAGGER WARCHUCK WATTS WEILER WELLS WILLIAMS, A. WILLIAMS, A. WILLIAMS, R. WILLIS WOODS WOOLVERTON WRAY DRESSED		
PASSARELLO PELL PELL PENRY PERRY, M. PERRY, Q. PITTMAN POPLAWKSI PRICE PURSELL RAY REED REZNIK RICE ROBINSON, R. ROBINSON, T. RODDICK RODMAN RUSSELL SAMI SCHMANSKI SEAVALL SHENAULT SHROUT SIMON SMITH, A. SMITH, D. STACKS STANLEY STEWART STRIKER SURPRENANT TAYLOR THOMAS TOLL TURNBULL VAN DIEST WAGNER WARTHER WELLS WILLIAMS, M. WILLIAMS, M. WILLIAMS, R. WI		
PELL PENRY PERRY, M. PERRY, Q. PITTMAN POPLAWKSI PRICE PURSELL RAY REED REZNIK RICE ROBINSON, T. ROBINSON, T. RODDICK RODMAN RUSSELL SAMI SCHMANSKI SCHWANSKI SCHANSKI SHENAULT SHROUT SIMON SIMON STACKS STANLEY STEWART STRIKER SURPRENANT TAYLOR THOMAS TOLL TURNBULL VAN DIEST WAGRER WARCHUCK WATTS WEIHER WELLS WILLIAMS, M. WILLIAMS, R. WILLIS WOODS WOOLVERTON WRAY DRESSED		
PERRY PERRY, M. PERRY, M. PERRY, O. PITTMAN POPLAWKSI PRICE PUIRSELL RAY REED REZNIK RICE ROBINSON, R. ROBINSON, T. RODDICK RODMAN RUSSELL SAMI SCHMANSKI SEAVALL SHENDUT SIMON SMITH, A. SMITH, A. SMITH, D. STACKS STANLEY STEWART STRIKER SURPRENANT TAYLOR THOMAS TOLL TURNBULL VAN DIEST WAGRER WARCHUCK WATTS WEIHER WELLS WULLIAMS, M. WILLIAMS, M. WILLIAMS, R. WILLIAMS, M. WRAY DRESSED		
PERRY, M. PERRY, Q. PITTMAN POPLAWKSI PRICE PURSELL RAY REED REZNIK RICE ROBINSON, R. ROBINSON, T. RODDICK RODMAN RUSSELL SAMI SCHMANSKI SEAVALL SHENAULT SHROUT SIMON SMITH, A. SMITH, D. STACKS STANLEY STEWART STRIKER SUMPRENANT TAYLOR THOMAS TOLL TURNBULL VAN DIEST WAGRER WARCHUCK WARCHUCK WARTIS WEIHER WELLS WILLIAMS, M. WILLIAMS, M. WILLIAMS, M. WILLIAMS, M. WILLIAMS, M. WILLIAMS, M. WIRLY DRESSED		
PERRY, Q. PITTMAN POPLAWKSI PRICE PURSELL RAY REED REZNIK RICE ROBINSON, T. ROBINSON, T. RODDICK RODMAN RUSSELL SAMI SCHMANSKI SEAVALL SHENAULT SHROUT SIMON SIMON SIMON STACKS STANLEY STEWART STRIKER SURPRENANT TAYLOR THOMAS TOLL TURNBULL VAN DIEST WAGRER WARCHUCK WATTS WEIHER WELLS WILLIAMS, M. WIRAY DRESSED		
PITTMAN POPLAWKSI PRICE PURSELL RAY REED REED REZNIK RICE ROBINSON, R. ROBINSON, T. RODDICK RODMAN RUSSELL SAMI SCHMANSKI SEAVALL SHENAULT SHROUT SIMON SMITH, A. SMITH, A. SMITH, D. STACKS STANLEY STEWART STRIKER SURPRENANT TAYLOR THOMAS TOLL TURNBULL VAN DIEST WAGNER WARCHUCK WATTS WEIHER WELLS WILLIAMS, M. WILLIAMS, M. WILLIAMS, M. WILLIAMS, R. WILLIAMS, R. WILLIS WOODS WOOLVERTON WARAY DRESSED		
POPLAWKSI PRICE PURSELL RAY REED REZNIK RICE ROBINSON, R. ROBINSON, T. RODDICK RODMAN RUSSELL SAMI SCHMANSKI SEAVALL SHENAULT SHROUT SIMON SMITH, A. SMITH, D. STACKS STANLEY STEWART STRIKER SURPRENANT TAYLOR THOMAS TOLL TURNBULL VAN DIEST WAGNER WARCHUCK WATTS WEIHER WEILS WILLIAMS, A. WILLIAMS, R. WILLIAMS, R. WILLIS WOODS WOOLVERTON WRAY DRESSED		
PRICE PURSELL RAY REED REZNIK RICE ROBINSON, R. ROBINSON, T. RODDICK RODMAN RUSSELL SAMI SCHMANSKI SEAVALL SHENDUT SIMON SMITH, A. SMITH, D. STACKS STANLEY STEWART STRIKER SURPRENANT TAYLOR THOMAS TOLL TURNBULL VAN DIEST WAGNER WARCHUCK WATTS WEIHER WELLS WILLIAMS, A. WILLIAMS, M. WILLIAMS, R. WILLIS WOODS WOOLVERTON WARAY DRESSED		
PURSELL RAY REED REEDI REZNIK RICE ROBINSON, R. ROBINSON, T. RODDICK RODMAN RUSSELL SAMI SCHMANSKI SEAVALL SHENAULT SHROUT SIMON SMITH, A. SMITH, D. STACKS STANLEY STEWART STRIKER SURPRENANT TAYLOR THOMAS TOLL TURRBULL VAN DIEST WAGNER WARCHUCK WATTS WEIHER WELLS WILLEY WILLIAMS, A. WILLIAMS, R. WILLIAMS, R. WILLIS WOODS WOOLVERTON WRAY  DRESSED		
RAY REED REZNIK RICE ROBINSON, R. ROBINSON, T. RODDICK RODMAN RUSSELL SAMI SCHMANSKI SEAVALL SHENAULT SHROUT SIMON SMITH, A. SMITH, D. STACKS STANLEY STEWART STRIKER SURPRENANT TAYLOR THOMAS TOLL TURNBULL VAN DIEST WAGNER WARCHUCK WATTS WEIHER WELLS WILLEY WILLIAMS, A. WILLIAMS, R. WILLIAMS, R. WILLIAMS, R. WILLIS WOODS WOOLVERTON WARY DRESSED		
REED REZNIK RICE ROBINSON, R. ROBINSON, T. RODDICK RODMAN RUSSELL SAMI SCHMANSKI SEAVALL SHENAULT SHROUT SIMON SMITH, A. SMITH, D. STACKS STANLEY STEWART STRIKER SURPRENANT TAYLOR THOMAS TOLL TURNBULL VAN DIEST WAGNER WARCHUCK WATTS WEIHER WELLS WILLEY WILLIAMS, A. WILLIAMS, M. WILLIAMS, R. WILLIS WOODS WOOLVERTON WARY DRESSED		
REZNIK RICE ROBINSON, R. ROBINSON, T. RODDICK RODMAN RUSSELL SAMI SCHMANSKI SEAVALL SHENAULT SHROUT SIMON SIMON SMITH, A. SMITH, D. STACKS STANLEY STEWART STRIKER SURPRENANT TAYLOR THOMAS TOLL TURNBULL VAN DIEST WAGNER WARCHUCK WATTS WEIHER WELLS WILLEY WILLIAMS, A. WILLIAMS, M. WILLIAMS, R. WILLIS WOODS WOOLVERTON WARY DRESSED		
RICE ROBINSON, R. ROBINSON, T. RODDICK RODDMAN RUSSELL SAMI SCHMANSKI SEAVALL SHENAULT SHROUT SIMON SMITH, A. SMITH, D. STACKS STANLEY STEWART STRIKER SURPRENANT TAYLOR THOMAS TOLL TURNBULL VAN DIEST WAGNER WARCHUCK WATTS WEIHER WELLS WILLIAMS, A. WILLIAMS, R. WILLIS WOODS WOOLVERTON WARAY DRESSED		
ROBINSON, T. ROBINSON, T. RODDICK RODMAN RUSSELL SAMI SCHMANSKI SEAVALL SHENAULT SHENAULT SHROUT SIMON SMITH, A. SMITH, D. STACKS STANLEY STEWART STRIKER SURPRENANT TAYLOR THOMAS TOLL TURNBULL VAN DIEST WAGNER WARCHUCK WATTS WEIHER WELLS WILLY WILLIAMS, A. WILLIAMS, R. WILLIS WOODS WOOLVERTON WARY DRESSED		
ROBINSON, T. RODDICK RODMAN RUSSELL SAMI SCHMANSKI SEAVALL SHENAULT SHROUT SIMON SIMON SIMITH, A. SMITH, D. STACKS STANLEY STEWART STRIKER SURPRENANT TAYLOR THOMAS TOLL TURNBULL VAN DIEST WAGNER WARCHUCK WATTS WEIHER WELLS WILLIAMS, A. WILLIAMS, R. WILLIAMS, R. WILLIS WOODS WOODS WOODS WOODS WOODS WOODS WANTE WERSEN WARCHUCK WARY DRESSED		
RODDICK RODMAN RUSSELL SAMI SCHMANSKI SEAVALL SHENAULT SHROUT SIMON SMITH, A. SMITH, D. STACKS STANLEY STEWART STRIKER SURPRENANT TAYLOR THOMAS TOLL TURNBULL VAN DIEST WAGNER WARCHUCK WATTS WEIHER WELLS WILLIAMS, A. WILLIAMS, R. WILLIAMS, R. WILLIS WOODS WOODS WOODS WOODS WOODS WARY DRESSED		
RODMAN RUSSELL SAMI SCHMANSKI SEAVALL SHENAULT SHROUT SIMON SMITH, A. SMITH, D. STACKS STANLEY STEWART STRIKER SURPRENANT TAYLOR THOMAS TOLL TURNBULL VAN DIEST WAGNER WARCHUCK WATTS WEIHER WELLS WILLIAMS, A. WILLIAMS, R. WILLIAMS, R. WILLIAMS, R. WOODS WOODS WOODS WOOLVERTON		
RUSSELL SAMI SCHMANSKI SEAVALL SHROUT SIMON SMITH, A. SMITH, D. STACKS STANLEY STEWART STRIKER SURPRENANT TAYLOR THOMAS TOLL TURNBULL VAN DIEST WAGNER WARCHUCK WATTS WEIHER WELLS WILLIAMS, A. WILLIAMS, R. WILLIAMS, R. WILLIS WOODS WOODS WOOLVERTON	RODDICK	
SAMI SCHMANSKI SEAVALL SHENAULT SHROUT SIMON SMITH, A. SMITH, D. STACKS STANLEY STEWART STRIKER SURPRENANT TAYLOR THOMAS TOLL TURNBULL VAN DIEST WAGNER WARCHUCK WATTS WEIHER WELLS WILLY WILLIAMS, A. WILLIAMS, R. WILLIAMS, R. WILLIS WOODS WOOLVERTON WRAY DRESSED	RODMAN	
SCHMANSKI SEAVALL SHENAULT SHROUT SIMON SMITH, A. SMITH, D. STACKS STANLEY STEWART STEWART STRIKER SURPRENANT TAYLOR THOMAS TOLL TURNBULL VAN DIEST WAGNER WARCHUCK WATTS WEIHER WELLS WILLY WILLIAMS, A. WILLIAMS, R. WILLIAMS, R. WILLIS WOODS WOOLVERTON WRAY DRESSED	RUSSELL	
SEAVALL SHENAULT SHROUT SIMON SMITH, A. SMITH, D. STACKS STANLEY STEWART STRIKER SURPRENANT TAYLOR THOMAS TOLL TURNBULL VAN DIEST WAGNER WARCHUCK WATTS WEIHER WELLS WILLY WILLIAMS, A. WILLIAMS, R. WILLIAMS, R. WILLIS WOODS WOOLVERTON WRAY DRESSED	SAMI	
SHENAULT SHROUT SIMON SMITH, A. SMITH, D. STACKS STANLEY STEWART STRIKER SURPRENANT TAYLOR THOMAS TOLL TURNBULL VAN DIEST WAGNER WARCHUCK WATTS WEIHER WELLS WILLY WILLIAMS, A. WILLIAMS, R. WILLIAMS, R. WILLIS WOODS WOODS WOODLYERTON WRAY DRESSED	SCHMANSKI	
SHROUT SIMON SMITH, A. SMITH, D. STACKS STACKS STANLEY STEWART STRIKER SURPRENANT TAYLOR THOMAS TOLL TURNBULL VAN DIEST WAGNER WARCHUCK WATTS WEIHER WELLS WILLY WILLIAMS, A. WILLIAMS, M. WILLIAMS, R. WILLIS WOODS WOOLVERTON WRAY DRESSED	SEAVALL	
SIMON SMITH, A. SMITH, D. STACKS STANLEY STEWART STRIKER SURPRENANT TAYLOR THOMAS TOLL TURNBULL VAN DIEST WAGNER WARCHUCK WATTS WEIHER WELLS WILLY WILLIAMS, A. WILLIAMS, R. WILLIAMS, R. WILLIAMS, R. WILLIS WOODS WOOLVERTON WRAY DRESSED	SHENAULT	
SIMON SMITH, A. SMITH, D. STACKS STANLEY STEWART STRIKER SURPRENANT TAYLOR THOMAS TOLL TURNBULL VAN DIEST WAGNER WARCHUCK WATTS WEIHER WELLS WILLY WILLIAMS, A. WILLIAMS, R. WILLIAMS, R. WILLIAMS, R. WILLIS WOODS WOOLVERTON WRAY DRESSED	SHROUT	
SMITH, D. STACKS STANLEY STEWART STRIKER SURPRENANT TAYLOR THOMAS TOLL TURNBULL VAN DIEST WAGNER WARCHUCK WATTS WEIHER WELLS WILEY WILLIAMS, A. WILLIAMS, R. WILLIAMS, R. WILLIS WOODS WOOLVERTON WRAY DRESSED		
SMITH, D. STACKS STANLEY STEWART STRIKER SURPRENANT TAYLOR THOMAS TOLL TURNBULL VAN DIEST WAGNER WARCHUCK WATTS WEIHER WELLS WILEY WILLIAMS, A. WILLIAMS, R. WILLIAMS, R. WILLIS WOODS WOOLVERTON WRAY DRESSED	SMITH, A.	
STACKS STANLEY STEWART STRIKER SURPRENANT TAYLOR THOMAS TOLL TURNBULL VAN DIEST WAGNER WARCHUCK WATTS WEIHER WELLS WILLY WILLIAMS, A. WILLIAMS, M. WILLIAMS, R. WILLIAMS, R. WILLIS WOODS WOOLVERTON WRAY DRESSED		
STANLEY STEWART STRIKER SURPRENANT TAYLOR THOMAS TOLL TURNBULL VAN DIEST WAGNER WARCHUCK WATTS WEIHER WELLS WILLY WILLIAMS, A. WILLIAMS, M. WILLIAMS, R. WILLIAMS, R. WILLIS WOODS WOOLVERTON WRAY DRESSED		
STEWART STRIKER SURPRENANT TAYLOR THOMAS TOLL TURNBULL VAN DIEST WAGNER WARCHUCK WATTS WEIHER WELLS WILLY WILLIAMS, A. WILLIAMS, M. WILLIAMS, R. WILLIAMS, R. WILLIS WOODS WOODS WOOLVERTON WRAY DRESSED		
STRIKER SURPRENANT TAYLOR THOMAS TOLL TURNBULL VAN DIEST WAGNER WARCHUCK WATTS WEIHER WELLS WILLS WILLY WILLIAMS, A. WILLIAMS, M. WILLIAMS, R. WILLIAMS, R. WILLIS WOODS WOOLVERTON WRAY DRESSED		
SURPRENANT TAYLOR THOMAS TOLL TURNBULL VAN DIEST WAGNER WARCHUCK WATTS WEIHER WELLS WILEY WILLS WILLY WILLIAMS, A. WILLIAMS, R. WILLIAMS, R. WILLIS WOODS WOODS WOOLVERTON WRAY DRESSED		
TAYLOR THOMAS TOLL TURNBULL VAN DIEST WAGNER WARCHUCK WATTS WEIHER WELLS WILEY WILLS WILLIAMS, A. WILLIAMS, R. WILLIAMS, R. WILLIS WOODS WOOLVERTON WRAY DRESSED		
THOMAS TOLL TURNBULL VAN DIEST WAGNER WARCHUCK WATTS WEIHER WELLS WILEY WILLIAMS, A. WILLIAMS, M. WILLIAMS, R. WILLIAMS, R. WILLIS WOODS WOOLVERTON WRAY DRESSED		
TOLL TURNBULL VAN DIEST WAGNER WARCHUCK WATTS WEIHER WELLS WILLS WILLS WILLY WILLIAMS, A. WILLIAMS, M. WILLIAMS, R. WILLIAMS, R. WILLIAMS, R. WILLIS WOODS WOOLVERTON WRAY DRESSED		
TURNBULL VAN DIEST WAGNER WARCHUCK WATTS WEIHER WELLS WILLS WILLS WILLIAMS, A. WILLIAMS, M. WILLIAMS, M. WILLIAMS, R. WILLIS WOODS WOODS WOOLVERTON WRAY DRESSED		
VAN DIEST WAGNER WARCHUCK WATTS WEIHER WELLS WILEY WILLIAMS, A. WILLIAMS, M. WILLIAMS, R. WILLIAMS, R. WILLIS WOODS WOODS WOOLVERTON WRAY DRESSED		
WAGNER WARCHUCK WATTS WEIHER WELLS WILEY WILLIAMS, A. WILLIAMS, M. WILLIAMS, R. WILLIS WOODS WOODS WOOLVERTON WRAY DRESSED		
WARCHUCK WATTS WEIHER WELLS WILEY WILLIAMS, A. WILLIAMS, M. WILLIAMS, R. WILLIS WOODS WOOLVERTON WRAY DRESSED		
WATTS WEIHER WELLS WILEY WILLIAMS, A. WILLIAMS, M. WILLIAMS, R. WILLIS WOODS WOOLVERTON WRAY DRESSED		
WEIHER WELLS WILEY WILLIAMS, A. WILLIAMS, M. WILLIAMS, R. WILLIS WOODS WOOLVERTON WRAY DRESSED		
WELLS WILEY WILLIAMS, A. WILLIAMS, M. WILLIAMS, R. WILLIS WOODS WOOLVERTON WRAY DRESSED		
WILEY WILLIAMS, A. WILLIAMS, M. WILLIAMS, R. WILLIS WOODS WOOLVERTON WRAY DRESSED		
WILLIAMS, A. WILLIAMS, M. WILLIAMS, R. WILLIS WOODS WOOLVERTON WRAY DRESSED		
WILLIAMS, M. WILLIAMS, R. WILLIS WOODS WOOLVERTON WRAY DRESSED		
WILLIAMS, R. WILLIS WOODS WOOLVERTON WRAY DRESSED		
WILLIS WOODS WOOLVERTON WRAY DRESSED		
WOODS WOOLVERTON WRAY DRESSED		
WOOLVERTON WRAY DRESSED		
WRAY DRESSED		
DRESSED		
PLATEU		
	PLAYED	

# **28 PLAYERS SAW FIRST CU ACTION IN 2020**

A total of **28** players have seen their first action in a CU uniform this season (17 did so against UCLA; the record in an opener of 34 was set in 2018), and the final three did so in the bowl game. Here is the breakdown by class of those players (\*—mainly special teams duty):

Injured/Season: Bell, Doss.

TRUE FRESHMEN (13): WR Chris Carpenter, TB Ashaad Clayton, SN \*Travis Drosos, CB Christian Gonzalez, OLB \*Devin Grant, OL \*Carson Lee, WR Montana Lemonious-Craig; QB Brendon Lewis; S \*Toren Pittman, WR Brenden Rice, TB Jayle Stacks, OLB \*Alvin Williams, ILB \*Mister Williams.

REDSHIRT FROSH (5): SN \*Derek Bedell, WR \*Jake Groth, TE C.J. Schmanski, OT \*Valentin Senn, OL \*Jake Wiley.

SOPHOMORES (4): CB Nigel Bethel, WR Alex Smith, CB \*Jaylen Striker, PK \*Mac Willis.

JUNIORS (4): DL Justin Jackson; DB \*Anthony Lyle, P \*John Watts, OLB Guy Thomas. GRADUATE TRANSFERS (2): TE \*Nick Fisher, TE Matt Lynch.

Recent counts: 28 (2020), 32 (2019), 45 (2018), 25 (2017), 23 (2016), 35 (2015), 26 (2014), 18 (2013), 26 (2012), 33 (2011), 26 (2010).





#### **HEAD COACH KARL DORRELL**

**Karl Dorrell** is in his second season as the head coach at Colorado, and his seventh as a head coach on the collegiate level; he was named CU's 27th full-time coach on February 23, 2020: he is **4-2** at Colorado and owns an overall **39-29** record. A truly veteran coach with a pedigree second to none, he started as a graduate assistant at his alma mater (UCLA) in 1988 and has spent the last 33 seasons coaching football, with a little more in college (19 years) than in the National Football League (14). He joined the Buffaloes from the Miami Dolphins, where he coached the wide receivers in 2019 and had just been promoted to assistant head coach, but Dorrell was no stranger to Colorado and Boulder. **Bill McCartney** hired him ahead of the 1992 season as CU's receivers coach, his first Division I-A/FBS job; he left CU for one year at Arizona State in 1994, but when **Rick Neuheisel** was named head coach after McCartney retired, he returned for his second stint at the school, this time as offensive coordinator, receivers and quarterbacks coach for the 1995-98 seasons until he accompanied Neuheisel to the University of Washington in 1999. The lure of the state of Colorado



brought him back a third time, in this instance as the wide receivers coach for the Denver Broncos for the 2000, 2001 and 2002 seasons until his alma mater came calling and named him its head coach. He was 35-27 in five seasons at UCLA (2003-07), and would then go on to spend 12 of the next 13 years in the NFL.

	<u> 3- 1</u>	<u>0- 1</u>
15 12-10	27-19	1-4
	•	sses: <b>1,0</b> .
ga	game plus wins, 4-g	game plus wins, 4-game plus los L. Longest losing streak: 0.

# **DORRELL / COACHING EXPERIENCE**

1988	UCLA	Graduate Assistant (offense)	2000-02	Denver (NFL)	Receivers
1989	Central Florida	Receivers	2003-07	UCLA	Head Coach
1990-91	Northern Arizona	Offensive Coordinator/Receivers	2008-10	Miami (NFL)	Receivers
1992-93	Colorado	Receivers	2011	Miami (NFL)	Quarterbacks
1994	Arizona State	Passing Game Coordinator/Receivers	2012-13	Houston (NFL)	Quarterbacks
1995-97	Colorado	Offensive Coordinator/Receivers	2014	Vanderbilt	Offensive Coordinator/Quarterbacks
1998	Colorado	Offensive Coordinator/Quarterbacks/Receivers	2015-18	New York Jets (NFL)	Receivers
1999	Washington	Offensive Coordinator/Receivers	2019	Miami (NFL)	Receivers (promoted to Asst. Head Coach for 2020)

- ◆ Dorrell, 57, has coached in a total of **434** football games in his career (**68** as a collegiate head coach; **106** as a Division I assistant for **174** total in NCAA Division I/FBS; **22** as an I-AA/FCS assistant and **10** in Division II); plus **228** as an assistant in the NFL (224 regular season, four playoff).
- ♦ He has coached in eight bowl games (1993 Fiesta, 1993 Aloha, 1996 Cotton, 1999 Holiday, 2003 Silicon Valley, 2004 Las Vegas, 2005 Sun, 2006 Emerald).
- ◆ The 2020 Pac-12 Coach of the Year, he was previously the co-coach of the year in 2005 when he was in his third year at UCLA (with USC's Pete Carroll).
- In his two previous stints at Colorado, the Buffaloes were 50-19-2 (17-5-2 under Bill McCartney, 1992-93; 33-14 under Rick Neuheisel, 1995-98).
- ♦ He is the third African-American head football coach at Colorado, as **Jon Embree** headed the program in 2011-12 and Mel Tucker (2019). He is one of four in the Pac-12: **David Shaw** (10th year at Stanford), **Herm Edwards** (third season at Arizona State) and **Jimmy Lake** (first-year at Washington).
- How much did Dorrell and his family love Colorado? They had a house built here in nearby Lafayette as he decided that when his coaching days were over, they wanted to retire to the state. Thus, this is definitely his dream job and he was actually headed to town for a few days prior to planning to attend the 2020 NFL Combine when he got the call from athletic director **Rick George** about interviewing for the vacant head coaching position.
- ♦ In his first two stints at Colorado, he coached three All-Americans (Michael Westbrook in 1992, Charles Johnson in 1993, Rae Carruth in 1996), \_\_\_\_ All-Conference (Big 8 or Big 12) performers on various levels (receivers Westbrook, Johnson, Carruth, Phil Savoy all first-team, along with Darrin Chiaverini, Javon Green and James Kidd and quarterback Mike Moschetti). Johnson, Westbrook and Carruth were all first round NFL draft picks.
- ◆ Dorrell is not the first to be hired as the head coach at Colorado who previously was an assistant coach at the school; in fact, he is the fifth. He joins an impressive list of those who spent time in Boulder as an assistant before being named head coach: **Frank Potts** (assistant for the 1927-39, 1941-43 and 1946-47 seasons), **Rick Neuheisel** (1994), **Gary Barnett** (1984-91) and **Jon Embree** (1993-2002). Dorrell joined the Buffs the season after Barnett was named head coach at Northwestern, and Neuheisel actually had replaced Dorrell on the Colorado staff under **Bill McCartney**.
- ◆ Dorrell is also the third CU coach to take over the program after signing day: **Chuck Fairbanks** arrived in Boulder on April 4, 1979 after a lengthy court battle with the New England Patriots to release him from their contract, and McCartney was hired on June 9, 1982 after Fairbanks left to coach New Jersey in the fledgling United States Football League (USFL).
- ◆ Dorrell was the seventh Colorado head coach to have their debut at the reins of the program televised nationally (ESPN2), as he joined **Chuck Fairbanks** (ESPN; 1979 vs. Oregon), **Rick Neuheisel** (ABC; 1995 at Wisconsin), **Gary Barnett** (FOX; 1999, Colorado State in Denver), **Jon Embree** (ESPN2; 2011 at Hawai'i), **Mike MacIntyre** (CBS-SN; 2013, Colorado State in Denver) and **Mel Tucker** (ESPN; 2019, Colorado State in Denver).
- ♦ A 1986 graduate of UCLA, earning his bachelor's degree in Psychology, also earning a minor in Business Administration. A member of **Terry Donahue's** seventh recruiting class at UCLA, he lettered four years at wide receiver for the Bruins (and actually played a game against CU in Boulder in 1982; he caught one pass for 23 yards from **Rick Neuheisel**). He played his entire Bruin career for Donahue, who would coach UCLA for 20 seasons (1976-95).
- ♦ **CONTRACT.** Dorrell was officially named CU's 27th full-time head coach on Feb. 23, 2020, and signed a 5-year contract worth \$18 million overall (\$500,000 base; \$1.2 million radio/TV income & public appearances; \$1.2 million with promotions and fundraising income), plus various annual incentives that add to \$300,000. The radio/TV income and promotion/fundraising components will increase annually by \$100,000; thus \$3.2 million for the first year, \$3.4 for the second, etc., not including additional income from any of several incentive components. The contract runs through Dec. 31, 2024.
- **Dorrell** is not a voter for the 2020 *USA Today*/ESPN Coaches poll; coaches are selected by a random draw. CU's head coach voted every season from 1987-2009, and the Buffalo coach has had a vote now for the 29 of the last 34 seasons.





#### **HEAD COACH KARL DORRELL continued**

#### **Karl Dorrell Year-By-Year Coaching Record Overall** Conference **School** Opp Opp Finish/Conf. Season Pts Pts t-5th / Pacific 10 2003 UCLA..... .462 248 305 .500 175 200 UCLA..... 6 .500 361 309 4 4 .500 252 227 t-5th / Pacific 10 2004 6 2005 UCLA..... 10 2 .833 469 410 6 .750 271 306 3rd / Pacific 10 2006 .417 299 259 .556 198 169 4th / Pacific 10 UCLA..... 6 2007 UCLA..... 6 .417 275 273 5 .556 236 192 t-4th / Pacific 10 6 2020 Colorado ..... .667 171 190 128 125 2nd / Pac-12 South Career Totals ..... 29 .574 1823 1746 27 19 .587 1260 1219 As a GA at UCLA (Pacific 10; 1 season, 1988)..... 10- 2 1 bowl (1-0) As an assistant with Denver (NFL, 3 seasons, 2000-02)............. 28-20 (0-1)As an assistant at Central Florida (Ind.; 1 season, 1989) ..... As head coach at UCLA (Pacific 10, 5 seasons, 2003-07) ........... 35-27 4 bowl (1-3) As an assistant at Northern Arizona (Big Sky; 2 seasons, 1990-91 8-14 As an assistant at Houston (NFL, 2 seasons, 2012-13)...... 14-18 (1-1 playoffs) 2 bowl (1-1) As an assistant with Arizona State (Pacific 10; 1 season, 1994).... 3-8 As an assistant at Vanderbilt (SEC, 1 season, 2014) ...... 3-9 As an assistant with Colorado (Big 8/12; 4 seasons, 1995-98) ...... 33-14 3 bowl (3-0) As an assistant at N.Y. Jets (NFL, 4 seasons, 2015-18) ...... 24-40 As an assistant at Washington (Pacific 10; 1 season, 1999) ........ 7- 5 As an assistant at Miami (NFL, 1 season, 2019)...... 5-11 1 bowl (0-1)

# **COLORADO SUPERLATIVES UNDER KARL DORRELL**

The home (listed first	st) and road/neutr	ral bests in the Karl Dorre	ell Era at Colorado	(2020-p	resent; *—deno	tes school record	:		
MOST FIRST DOWNS		MOST TOTAL OFFENSI	E	FEV	EST FIRST DOWNS	ALLOWED	LEA	ST TOTAL OFFENSE	ALLOWED
26 UCLA 22 at Stanford	Nov. 7, 2020 Nov. 14, 2020	525 UCLA 499 at Arizona	Nov. 7, 2020 Dec. 54, 2020		O San Diego State 3 at Arizona	Nov. 28, 2020 Dec. 5, 2020		5 San Diego State 7 at Stanford	Nov. 28, 2020 Nov. 14, 2020
MOST RUSHING YARD	S	MOST POINTS		FEV	EST RUSHING YAF	RDS ALLOWED	FEV	EST POINTS ALLO	WED
264 UCLA 407 at Arizona	Nov. 7, 2020 Dec. 54, 2020	48 UCLA 35 at Stanford	Nov. 7, 2020 Nov. 14, 2020		9 San Diego State O at Stanford	Nov. 28, 2020 Nov. 14, 2020		O San Diego State 3 at Arizona	Nov. 28, 2020 Dec. 5, 2020
MOST PASSING YARDS	S	MOST TIME OF POSSE	SSION	FEV	EST PASSING YAR	DS ALLOWED	MO	ST TURNOVERS FO	RCED
267 Utah 255 at Stanford	Dec. 12, 2020 Nov. 14, 2020	39:31 UCLA 30:58 Texas (Alamo)	Nov. 7, 2020 Dec. 29, 2020		6 San Diego State 4 at Arizona	Nov. 28, 2020 Dec. 5, 2020		4 UCLA 1 on two occasions	Nov. 7, 2020
MOST OFFENSIVE PLA	YS	<b>LONGEST SCORING D</b>	RIVE (TD; Yards)	FEV	EST OFFENSIVE PI	LAYS ALLOWED			
92 UCLA 79 Texas (Alamo)	Nov. 7, 2020 Dec. 29, 2020	90 Utah 95 at Arizona	Dec. 12, 2020 Dec. 5, 2020		9 San Diego State 8 Texas (Alamo)	Nov. 28, 2020 Dec. 29, 2020			

KARL DORREL	L VE	RS	US T	HE NA	ATION						
School	W	L	Pts	Орр	School	W	L	Pts	Орр	School W L	Pts Opp
Arizona	. 4	2	153	144	Northwestern	1	0	50	38	Stanford 5 1	76 97
Arizona State	. 3	2	151	132	Notre Dame	0	2	23	40	Texas 0 1	23 55
Brigham Young	. 1	0	27	17	Oklahoma	1	1	65	83	Texas A&M 0 0	0 0
California	. 3	2	152	164	Oklahoma State	0	1	20	31	UCLA 1 0	48 42
Colorado	. 0	1	14	16	Oregon	2	2	83	87	Utah 1 2	58 92
Colorado State	. 0	0	0	0	Oregon State	3	0	116	49	Washington 4 1	67 124
Florida State	. 0	1	27	44	Rice	2	0	89	37	Washington State 1 4	08 167
Fresno State	. 0	1	9	17	San Diego State	4	0	117	51	Wyoming 0 1	21 24
Illinois	. 2	0	41	20	Southern Cal	1	4	85	175	Totals 39 29 18	23 1746

Category	W	L	Category	W	L	Category	W	L	Category	W	L
Overall	4	2	Scoring 50+ Points	0	0	CU Scoring First	2	0	August	0	C
Home	2	1	Scoring 20+ Points	4	2	CU Leading At Half	4	1	September	0	0
Road	2	0	Scoring <20 Points	0	0	CU Trailing at Half	0	1	October	0	0
Neutral	0	1	Allowing <20 Points	2	0	CU Tied At Half	0	0	November	3	0
Bowl Games	0	<u>1</u>	Shutouts	0	0	CU Leading After 3Q	4	0	December	1	2
Non-Conference	0	<u>1</u>	8-Pt Games Or Closer	2	0	CU Trailing After 3Q	0	2	<u>January</u>	0	0
Pac-12 Conf. Games	3	1	Ranked Teams (AP)	0	1	CU Tied After 3Q	0	0	Tuesday	0	1
Home	1	1	Top 5 (0-0 vs. No. 1)	0	0	Overtime	0	0	Friday	0	0
Road	2	0	Top 10	0	0	1 OT	0	0	Saturday	4	1
Day Games	2	1	Unranked Teams	4	1	_2 OT	0	0	Central Time Zone	0	1
Night Games	2	<u>1</u>	As A Ranked Team	0	<u>1</u>				Mountain Time Zone	3	1
									Pacific Time Zone	1	0

DURKE	.L /	PUI	N	IJН	H	1111	IAL,	AI (	JUL	UK	ADU																										
Margin	1	2	3	4	5	6	7	8	9	10	11	12	13	14	15	16	17	18	19	20	21	22	23	24	25	32										To	otal
Won	0	0	1	0	0	1	0	0	0	1	1	0	0	0	0	0	0	0	0	0	0	0	0	0	0	0	0	0	0	0	0	0	0	0	0	_	4

Of the 23 coaches hired to lead new programs in 2020, only one won his first four games: **Karl Dorrell**; just two others won their first three: Jim Traylor (UTSA) and Jimmy Lake (Washington); see all first-year coaches on page 41.





# **DORRELL / DID YOU KNOW**

- In his first two seasons at Colorado under **Bill McCartney** (1992-93), he coached the wide receivers; he was tasked with taking over coaching a position that was returning to the spotlight after the Buffs had been a wishbone (1985-87) and I-Bone (1988-91) team the previous seven years.
- He returned as offensive coordinator from 1995-98 under Rick Neuheisel, also coaching the receivers. Neuheisel coached the quarterbacks from '95 through '97, then added the quarterbacks to Dorrell's coaching chores in 1998. When Neuheisel was hired by Washington in January 1999, Dorrell accompanied him and became the Huskies offensive coordinator and receivers coach, where he coached future NFL receiver Dane Looker.
- In his first game ever as an offensive coordinator for Colorado on Sept. 2, 1995 at No. 21 Wisconsin, he called one of the best games by any offensive coordinator on the road against a ranked team in college football history. The Buffs rolled up 507 yards of offense (278 passing, 229 rushing) in a 43-7 win over the Badgers. It remains the most points and yards on the road against any opponent, much less a ranked foe, in the first game by an offensive coordinator in CU history.
- In his career he has coached a College Hall of Famer (Michael Westbrook); a Fred Biletnikoff Award finalist (Rae Carruth); three pairs of 1,000-yard receivers in the same season (Westbrook, Charles Johnson at CU; Rod Smith and Ed McCaffrey at the Denver Broncos; Brandon Marshall and Eric Decker at the N.Y. Jets); four Pro Bowl selections (Smith in 2000, 2001; Matt Schaub in 2012; Marshall in 2015); three first round draft picks (Westbrook, No. 4 overall; Johnson, Carruth), and five CU receivers in all being selected (Phil Savoy in '98 and Darrin Chiaverini in '99).
- In his two previous stints at Colorado, he coached **seven** receivers who are still among the top 20 in school history in receptions and yards. And of the **18** games at Colorado where two receivers gained 100 or more yards in the same game, he coached in **seven** of those contests.
- > Dorrell's UCLA teams were **24-7** at home (**77.4** winning percentage); that included a **6-3** mark against ranked teams. His 2005 team finished with a 10-3 record, as he was selected as the Pacific 10 Conference's co-coach of the year.
- In the history of college football, **655** different head coaches have led their teams to bowl games. Of those, only **32** coached their first five teams into the postseason, and Dorrell is one of those **32**, as all five of his teams at UCLA played in postseason bowls. His streak is one of only **five** who are currently active among the 130 FBS head coaches: **12** seasons—Dabo Swinney, Clemson; **9**—James Franklin, Vanderbilt/Penn State; **8**—Gus Malzahn, Arkansas State/Auburn; **6**—Blake Anderson, Arkansas State; **5**—**Karl Dorrell, UCLA (Colorado)**; next up: **4**—Kirby Smart, Georgia. Others among the 32 include Tom Osborne, Nebraska (first 25 teams coached earned bowl invitations), Bob Stoops, Oklahoma (18), Lloyd Carr, Michigan (13), Phillip Fulmer, Tennessee (13), Jim Tressel, Ohio State (10), Pete Carroll, USC (9), Mike Leach, Texas Tech/Washington State (9), David Shaw, Stanford (8), Chris Peterson, Boise State (7), Troy Calhoun, Air Force (6), Larry Coker, Miami-Fla. (6) and Jimbo Fisher, Florida State (6). (Twenty-five have coached their first six teams into the postseason; 20 their first seven.)
- > Developing Players. Throughout his career, Dorrell has been challenged to develop rookies as well as take veterans to the next level; examples:

Charles Johnson & Michael Westbrook, Colorado. Dorrell arrived at CU in an offseason where the Buffaloes were converting from an option offense for the previous seven seasons to a one-back, pro-style passing attack. But CU hadn't really recruited for that style of an offense so as a young coach, he had great challenge from the get-go. The end result? The pair combined for 133 receptions for 2,209 yards and 13 touchdowns, averaging a 16.6 yards per catch. The pair alone combined for more receiving yards than any of the previous seven CU teams had for a season.

Rae Carruth. Before his well-documented troubles after graduating from CU, Carruth was a first-team All-American receiver in 1996. He emerged from the shadows of former teammates Johnson and Westbrook to have back-to-back 1,000-yard seasons, joining Johnson as the only duo to accomplish the feat in program history at the time. Over his final two seasons, Carruth had monster numbers: 107 catches for 2,124 yards (19.9 yards per) and 17 touchdowns, with 75 of those receptions earning first downs.

Rod Smith, Denver Broncos. In his first five seasons in the NFL, he caught 257 passes for 3,811 yards and 25 touchdowns; with Dorrell as his position coach for three years (2000-02), he had 302 receptions for 3,972 yards and 24 TDs.

**Ed McCaffrey, Denver Broncos.** McCaffrey was in his 10th NFL season, his sixth with the Broncos, when he first came under the tutorship of Dorrell for the 2000 season. He would post career-high numbers that season: 101 receptions for 1,317 yards (with 9 touchdowns). In 2001, he suffered a broken leg in the season opener, but he would come back under Dorrell's supervision to start all 16 games in 2002, making 69 grabs for 903 yards and two scores.

**Ashley Lelie, Denver Broncos.** Dorrell had him for his rookie season in 2002, playing a significant role in his early development, when he emerged with the third-best numbers by the receivers on the team. Two years later, he would become a 1,000-yard receiver teaming with Smith.

**Brandon Marshall, N.Y. Jets.** Coming off a season with the Chicago Bears that saw him produce the lowest numbers of his career since he became a starter, Marshall rebounded the second time he was under Dorrell's coaching in 2015 to have his second best season in his 13-year career, catching 109 balls for 1,502 yards and a league-high 14 touchdowns. He had two 1,000-yard seasons with Dorrell earlier in the decade at Miami.

**Robby Anderson, N.Y. Jets.** Signed by the Jets as an undrafted free agent out of Temple, he started eight games as a rookie and had been a regular ever since. He caught 42 passes for 587 yards (two TDs) as a rookie in 2016, and under Dorrell's wing, caught 113 the next two seasons for 1,693 yards and 13 touchdowns, averaging a healthy 15.0 yards per catch.

**DaVante Parker, Miami Dolphins.** Parker at best was an average receiver in his first four years in the NFL. Dorrell coached him in his fifth season in the league, and finished with career highs across the board – 72 receptions for 1,202 yards and nine touchdowns – he really came on during the second half of the year when Dorrell's coaching really took hold (48 catches for 859 yards and six scores over the final nine games), averaging an "old school" 17.9 yards per catch during that span).

**Davone Bess, Miami Dolphins.** An undrafted free agent out of Hawai'i, Bess would blossom under Dorrell's coaching. He caught 54 passes as a rookie in 2008, and in four years with Dorrell as his position coach, he would catch 260 passes for 2,669 yards and 11 TDs. In 2010, he teamed with Brandon Marshall to form one of the top pass-catching duos in the league, their 165 combined receptions the most by a tandem in team history

**Brian Hartline, Miami Dolphins.** A fourth round pick out of Ohio State by the Dolphins in the 2009 draft, he was the fourth receiver on the depth chart while Dorrell was with the club. But he still got his coaching early on in his career, and when the top of the depth cleared due to attrition, he would emerge as a two-time, 1.000-yard receiver in 2012 and 2013.

**Matt Moore, Miami Dolphins.** Dorrell also parlayed his coaching influences when he has had the opportunity to coach quarterbacks. In 2011, he molded Moore, who had started 13 games in his first three years in the league, into the team's starter who completed 60.5 percent of his passes for 2,497 yards and 16 touchdowns (his 87.1 rating was the fifth-best in the AFC). Some eight years later, Moore has been one of the league top backup QB's, playing a key role at times in Kansas City's run to its first Super Bowl title in 50 years.

**Matt Schaub, Houston Texans.** In 2012, Schaub led the Texans to a 12-4 record and the AFC South Division title by passing for 4,008 yards and 22 touchdowns. His rating (90.7) was the fourth-best in the AFC and ninth-best overall in the league. It was his second best career among 16 seasons in the NFL (2004-19), and those numbers came in a year after he missed six games due to injury the year before.



Year Team



#### CU, STANFORD LEAD IN AFRICAN-AMERICAN HEAD COACHES

CU is one of two schools on the FBS/Division I-A level to have had three African-American head coaches lead their football programs. Since Wichita State hired Willie Jeffries in 1979 as the first black head coach in college football's top division, just 14 schools have had as many as two full-time African-American head coaches. The list:

School	No.	Coaches (Seasons)	School	No.	Coaches (Seasons)
Colorado	3	Jon Embree (2011-12), Mel Tucker (2019),	Louisville	2	Ron Cooper (1995-97), Charlie Strong (2010-13)
		Karl Dorrell (2020-)	Miami-Ohio	2	Mike Haywood (2009-10), Don Treadwell (2011-12)
Stanford	3	Dennis Green (1989-91), Tyrone Whittingham	Michigan State	2	Bobby Williams (1999-2002), Mel Tucker (2020-)
		(1995-2001), David Shaw (2011-present)	New Mexico State	2	Tony Samuel (1997-2004), DeWayne Walker (2009-13)
Bowling Green	2	Dino Babers (2014-15), Mike Jinks (2016-18)	Northwestern	2	Dennis Green (1981-85), Francis Peay (1986-91)
East Carolina	2	Ruffin McNeill (2010-15), Scottie Montgomery (2016-18)	South Florida	2	Willie Taggart (2013-16), Charlie Strong (2017-19)
Eastern Michigan	2	Ron Cooper (1993-94), Ron English (2009-13)	Vanderbilt	2	James Franklin (2011-13), Derek Mason (2014-present)
Kent State	2	Darrell Hazell (2011-12), Paul Haynes (2013-17)	Washington	2	Tyrone Willingham (2005-08), Jimmy Lake (2020-)

### **DORRELL'S 1,000-YARD RECEIVERS**

Over the course of his career, Karl Dorrell has had a role in coaching 11 different receivers to 18 1,000-yard seasons. The list:

Year	Team	Players, Totals (No-Yards-TD)	2001	Denver (NFL)	Rod Smith (113-1343-11)
1992	Colorado	Charles Johnson (57-1149-5)	2002	Denver (NFL)	Rod Smith (89-1027-5)
		Michael Westbrook (76-1060-8)	2003	UCLA	Craig Bragg (73-1065-5)
1993	Colorado	Charles Johnson (57-1082-9)	2010	Miami (NFL)	Brandon Marshall (86-1014-3)
1994	Northern Arizona	Rod Alexander (63-1028-6)	2011	Miami (NFL)	Brandon Marshall (81-1214-6)
1995	Colorado	Rae Carruth (53-1008-9)	2015	N.Y. Jets (NFL)	Brandon Marshall (109-1502-14)
1996	Colorado	Rae Carruth (54-1116-8)		, ,	Eric Decker (80-1027-12)
2000	Denver (NFL)	Rod Smith (100-1602-8)	2019	Miami (NFL)	DaVante Parker (72-1202-9)
	• •	Ed McCaffrey (101-1317-9)		, ,	,

#### WHAT THEY'VE SAID ABOUT KARL DORRELL

#### **BRIAN FLORES, Miami Dolphins Head Coach (2019-present)**

"The University of Colorado hit a home run hiring Karl as their head coach. I'm excited for him to have this opportunity. He is a great teacher and excellent leader. He is a coach I would want my kids to play for."

Players, Totals (No-Yards-TD)

#### BILL McCARTNEY, Colorado Head Football Coach (1982-94)

"Awesome, that's fabulous, Karl Dorrell is the real deal, He's genuine, he's authentic and extremely talented. I'm a Buff to the core, through and through, and this really excites me. This is a big, big deal and I am thrilled and overjoyed. Why? Because you have to get the right people in leadership, everything comes down to leadership. And with CU getting a man like Karl to lead the program, that's a feather in Rick George's cap. When Rick came on board for us (as recruiting coordinator in 1987), he improved our recruiting, and 30 years later, he's still getting it done."

#### **ED McCAFFREY, Denver Bronco Receiver (1995-2003)**

"Coach Dorrell is a true pro with a wealth of football coaching experience. I enjoyed my time with him as my position coach with the Broncos. His strong communication and intelligent leadership helped us achieve great success as a unit. His return to CU is a good hire for the program and will bring steady hand."

# MIKE MOSCHETTI, Colorado Quarterback (1998-99)

"Karl is a smart, hard-nosed football coach who isn't flashy. When he says something, you will trust it, you will run through a wall for him. He has incredible experience, and he knows the challenges and in is previous stops coaching at Colorado in the 1990s, he has recruited to the academic challenges that coaches face with the high standards academic-wise at the University of Colorado. I was at the game in 2006 when his UCLA team beat No. 2 ranked USC and Pete Carroll that kept them out of the BCS title game. I can't wait to see what he does with the Buffs – we have been to just one bowl game in the last 12 or so years, and he led UCLA to five straight bowl games. He knows the tradition, and I know he's grateful for the opportunity to be a head coach again."

# RICK NEUHEISEL, Colorado Head Football Coach (1995-98)

(Rick and Karl were teammates at UCLA.) "I'm very happy for Karl. Colorado definitely hit a home run. Karl's very knowledgeable, very passionate, and I know he loved his time in Boulder. His strong point is organization and leadership. He's always been an offensive guy, and by spending a lot of time in the NFL, he's learned even more. This is making me a bit nostalgic about the fun we had coaching together with the Buffs and when we played together at UCLA

- he was my go-to guy." (Neuheisel was a quarterback at UCLA, Dorrell his top receiver).

#### **ROD SMITH, Denver Bronco Receiver (1995-2007)**

"I want to say congratulations to Coach Karl Dorrell and the CU Buffaloes. I had personal experience with him, he took my game to a whole new level. I was doing really well, but when I got with him, in three years (under him) I had over 300-plus catches, pro bowls and all that stuff. He's a technician, he knows what he's doing, he's been around and he's studied with some of the best. I can tell you right now, this team, this program is about to take off. Coach Dorrell, I appreciate you and thank you for everything you've done for me and I'm looking forward to the CU Buffaloes go to a whole new level."

#### KORDELL STEWART, Colorado Quarterback (1991-94)

"Karl was and is a smart coach, understands all aspects of the game of football." When he was at Colorado when I was there, he had what I would call 'young energy,' to where I think Michael (Westbrook), CJ (Charles Johnson), Phil Savoy and the other receivers really respected him. He made them understand the game through the eyes of a quarterback, which isn't always easy to do. I'm excited about this opportunity for him. With his combination of head coaching experience at UCLA and his time as a position coach in the NFL, he brings a tremendous amount of credibility to the table. I would hope that the players on the team now and the incoming recruits will appreciate that - he's got the background that should earn him an enormous amount of respect. He understands how CU operates, understands the community, knows the lay of the land. It was important for Rick (George) to hire someone who understands the Colorado way and our tradition. Karl fits that mold of what CU is trying to do and will pick up the pieces that were broken with the last coach and put them back together. In time, he will make this thing really work."

#### MICHAEL WESTBROOK, CU All-American Receiver (1991-94)

"I'm glad to hear that someone with Karl's character will be CU's new coach. I loved Karl. He was a huge disciplinarian, but in both a good and tough way. It was definitely brought to your attention if you weren't doing what you're supposed to do. You come to realize that he'll be tough when he has to be, which is what young kids need, and in the end, that makes you a better player and a better person. He was very much like Bill McCartney in that manner, that was Karl's thing as well, they are cut from that same cloth. I know him, trust him, the program is in good hands and I'll enjoy coming back to watch the Buffaloes play under Karl."





#### **2021 COLORADO FOOTBALL STAFF**

TT 10 1	r 10 11 (regr 4 (00)
Head Coach	Karl Dorrell (UCLA '86)
Assistant to Head Coach / Operations Asst.	Emily Funke (Texas A&M '19)
Offensive Coordinator / Receivers	Darrin Chiaverini (Colorado '99)
Passing Game Coordinator / Quarterbacks	Danny Langsdorf (Linfield '95)
Offensive Line	Mitch Rodrigue (Nicholls State '88)
Running Backs	Darian Hagan (Colorado '96)
Tight Ends	Bryan Cook (Ithaca '98)
Defensive Coordinator / Defensive Line	Chris Wilson (Oklahoma '92)
<b>Defensive Passing Game Coord. / Safeties</b>	Brett Maxie (Texas Southern '85)
Cornerbacks	Demetrice Martin (Excelsior '06)
Inside Linebackers	Mark Smith (Hardin-Simmons '00)
Outside Linebackers	Brian Michalowski (Arizona State '11)
Offensive Graduate Assistant	Jason Grossman (Akron '19)
Offensive Graduate Assistant	Donovan Williams (Louisiana '16)
Defensive Graduate Assistant	Connor Boyd (Alabama '18)
Defensive Graduate Assistant	Kyre Hawkins (James Madison '17)
<b>Director of Football Operations</b>	Bryan McGinnis (San Jose State '07)
Asst. Director of Football Operations	Scott Unrein (Colorado '11)
Quality Control/Offense	Reggie Moore (UCLA '91)
Quality Control/Offense	Matt Butterfield (Colorado '10)
Quality Control/Defense	Jeff Smart (Colorado '09)
<b>Director of Quality Control/Special Teams</b>	Chris Reinert (Vanderbilt '09)
<del>-</del>	

	wently vil 1 (11.1 (14.)
Quality Control / Blitz & Front Specialist	William Vlachos (Alabama '11)
General Manager	Bob Lopez (Illinois State '77)
Director of Player Personnel	Chandler Dorrell (Vanderbilt '17)
<b>Assistant Director of Player Personnel</b>	Andy Wang (Kentucky '17)
Lead Recruiting Assistant	D.J. Bryant (James Madison '12)
Recruiting Assistant (Communications)	Emily Giusti (Obio State '20)
Recruiting Assistant (Scouting)	Harding Harper (Vanderbilt '16)
Recruiting Assistant (Scouting)	Brandon Kronethal (Penn State '20)
Recruiting Assistant (On-Campus)	Jessica Jefferson (Clemson '15)
Director of Football Video	Jamie Guy (Cincinnati '98)
Analyst Manager (Video)	Cece Yeh (California '21)
Creative Services Manager	John Snelson (Colorado '11)
Graphic Designer	TBA
Director of Strength & Conditioning	Shannon Turley (Virginia Tech '00)
Asst. Strength & Conditioning Coach	Darius Reese (San Jose State '14)
Asst. Strength & Conditioning Coach	Andy Ward (Cal State Stanislaus '09)
Asst. Strength & Conditioning Coach	Scott Sacuskie (Portland State '03)
Asst. Sports Dietitian (Football)	Colby Wolf (Rhode Island '16)
Volunteer Offensive Assistant: Deontrae Coo	per (CSU-Pueblo '15)
Volunteer Defensive Assistant: Greg Brown (	(Texas-El Paso '80)

Volunteer Offensive Assistant: Kolter Smith Volunteer Recruiting Assistant: Serena Rodriguez

#### **CU COACHES ON GAME DAY**

The location for CU coaching staff during games (all except the quality control staff are among those allowed within the NCAA maximum to wear headsets):

SIDELINE: Head coach Karl Dorrell (on headset); Danny Langsdorf (quarterbacks/passing game coordinator), Darian Hagan (running backs), Mitch Rodrigue (offensive line), Demetrice Martin (cornerbacks), Mark Smith (inside linebackers), Reggie Moore (quality control/offense), Jeff Smart (QC/defense), Chris Reinert (QC/special teams), grad assistants Jason Grossman (offense) and Kyre Hawkins (defense) and Shannon Turley (strength & conditioning).

COACHES BOOTH: Darrin Chiaverini (offensive coordinator/receivers), Bryan Cook (tight ends), Chris Wilson (defensive coordinator/defensive line), Brett Maxie (safeties), Brian Michalowski (outside linebackers), Matt Butterfield (QC/offense), William Vlachos (QC/blitz & front) and graduate assistants Donovan Williams (offense) and Connor Boyd (defense).

# **COACH "DORR-WELL"**

The 27 head coach in CU history, **Karl Dorrell** started 4-0 in his CU coaching career; only **Harry Heller** (won his first seven in 1894), **Willis Kleinholtz** (six in 1905), **T.W. Mortimer** (five in 1900) and **Rick Neuheisel** (five in 1995) won as many or more to open their CU careers (and Dorrell was OC on Neuheisel's staff). Dorrell was the sixth CU coach to open 3-0 in conference games, but the first since **Jim Yeager** in 1941.

- ▶ Named the Pac-12 Coach of the Year by both the Associated Press and the league coaches, the sixth coach to be recognized in CU's history with the honor;
- ▶ Named Football Writers Association of America's **First-Year Coach of the Year**, honoring the top coach among those in their first-year at a new school in 2020;
- ▶ Of the 23 new head coaches in 2020, he was the last of the group who was undefeated come Dec. 6 (finished with the fourth-best winning percentage).
- ► He was the third CU head coach to lead the Buffs to a bowl game in his first season, joining Neuheisel ('96 Cotton) and Gary Barnett ('99 Insight.com).
- ► He was the first CU coach in his first season to have his team go from unranked to ranked (No. 21 AP, No. 22 USAT/Coaches on Dec. 6; No. 21 CFP on Dec. 8), leading a team that many prognosticators were saying would win maybe one if any games (the over/under in Vegas was 1½ wins).

#### **DORRELL: A COLLEGE FOOTBALL FIRST?**

Ironically, with the Buffaloes drawing UCLA for their first game, **Karl Dorrell** coached against the school he served as head coach for five seasons (2003-07). He was 35-27 with the Bruins over those years. Another irony — his first game as head coach at UCLA was in Boulder against CU, a game in which the Buffs rallied to win, 16-14. He had been an assistant with CU twice (1992-93, 1995-98), but played collegiately at UCLA (1983-86). Thus, in his first game as a head coach, he went up again a former team on which he was an assistant, and his first game his second opportunity as a head coach be against his alma mater, where he also made his head coaching debut. UCLA did win it next game (6-3 over Illinois), which was the school's 500th at the time.

#### ONLY A HANDFUL HAVE OPENED AGAINST THEIR ALMA MATER

Karl Dorrell was the ninth known Division I head coach to face his alma mater in his first game at his new school (not necessarily his first game overall):

Year	Coach	School	Alma Mater/Opp.	Result	Year	Coach	School	Alma Mater/Opp.	Result
1918	Andy Gill	Kentucky	at Indiana	W 24- 7	2010	Jimbo Fisher	Florida State	Samford	W 59- 6
1982	George Welsh	Virginia	at Navy	L 17-30	2010	Mike London	Virginia	Richmond	W 34-13
1999	Randy Walker	Northwestern	Miami-Ohio	L 3-28	2011	Larry Coker	UTSA	Northeastern State	W 31- 3
2001	Jim Tressel	Ohio State	*Akron (Gr. School)	W 28-14	2020	Karl Dorrell	Colorado	UCLA	W 48-42
2009	Gary Anderson	Utah State	Utah	L 17-35					

▶ In 1995, **Rick Neuheisel's** first game as a head coach (CU) was at Wisconsin; while he didn't go there (he is also a UCLA grad), he was born in Madison. Dorrell's first win as a head coach was in his second game, a 6-3 win over Illinois, which happens to be CU athletic director **Rick George's** alma mater; the Bruins won that day with two field goals from Justin Medlock. **Bill McCartney's** first win came in his second game in 1982, a 12-0 triumph at Washington State, on the strength of four Tom Field field goals.





#### DORRELL A FINALIST FOR 2020 FWAA/EDDIE ROBINSON COACH OF THE YEAR AWARD

For the second time in his career, **Karl Dorrel**l was a finalist for the Football Writers Association of America/Eddie Robinson Coach of the Year Award in 2020. He was a finalist in 2005 when he was in his third year at UCLA; of the nine finalists this year, he is the only first-year coach at his current school. The other finalists were: **Jamey Chadwell**, Coastal Carolina, the winner; **Tom Allen**, Indiana; **Brent Brennan**, San José State; **Matt Campbell**, Iowa State; **Luke Fickell**, Cincinnati; **Nick Saban**, Alabama; **Kalani Sitake**, BYU; and **Dabo Swinney**, Clemson.

#### **INAUGURATIONS**

**Karl Dorrell** was named the 27th full-time head coach in Colorado history last February 23, the 17th dating back to 1935; after the first 10 CU coaches opened 8-1-1, the next 10 lost all theirs; the last six have gone 3-3. **Rick Neuheisel** snapped the losing streak when his team defeated Wisconsin in Madison, 43-7 in 1995 (the first to win his opener since **Herbert Hoover** was U.S. President); **Mike MacIntyre** became just the second coach in that group to win his CU opener in an 81-year span with a 41-27 win over Colorado State in Denver in 2013; and **Mel Tucker** the third to do so in his inaugural game in 2019 over Colorado State in Denver, 52-31 with Dorrell following in 2020. Overall, Colorado coaches are now **12-14-1** in their debut games at the reins of the Buffaloes; here's a closer look (no head coach 1890-93; number in parenthesis indicates how many games that coach won in a row to begin career):

1894	Harry Heller (7)	EAST DENVER H.S.	W 46- 0	1959	Sonny Grandelius	WASHINGTON	L 12-21
1895	*Fred Folsom (2)	DENVER WHEEL CLUB	W 32- 0	1962	Bud Davis	at Utah	L 21-37
1900	T.W. Mortimer (5)	at Denver Manual H.S.	W 29- 0	1963	Eddie Crowder	SOUTHERN CALIFORNIA	L 0-14
1903	Dave Cropp (3)	at State Prep School	W 40- 0	1974	Bill Mallory	at Louisiana State	L 14-42
1905	Willis Kleinholtz (6)	at North Denver H.S.	W 28- 0	1979	Chuck Fairbanks	OREGON	L 19-33
1906	Frank Castleman	STATE PREP SCHOOL	W 22- 0	1982	Bill McCartney	CALIFORNIA	L 17-31
1916	Bob Evans	ALUMNI	T 0- 0	1995	Rick Neuheisel (5)	at Wisconsin	W 43- 7
1918	Joe Mills	NORTHERN COLORADO	L 0-9	1999	Gary Barnett	Colorado State (Denver)	L 14-41
1920	Myron Witham (2)	at Denver	W 31- 0	2006	Dan Hawkins	MONTANA STATE	L 10-19
1932	Bill Saunders (2)	at Colorado Mines	W 31- 0	2011	Jon Embree	at Hawai'i	L 17-34
1935	Bunny Oakes	at Oklahoma	L 0-3	2013	Mike MacIntyre (2)	Colorado State (Denver)	W 41-27
1940	Frank Potts	at Texas	L 7-39	2019	Mel Tucker (2)	Colorado State (Denver)	W 52-31
1941	Jim Yeager	TEXAS	L 6-34	2020	Karl Dorrell (4)	UCLA	W 48-42
1948	Dallas Ward	NEW MEXICO	L 6-9				

#### ... AND IN CONFERENCE PLAY

Head coaches have had more success in their first conference game piloting the Buffaloes, going **18-8** including this year when Karl Dorrell's first CU squad opened with the 48-42 win over UCLA (CU was an independent in 1905 when Willis Kleinholtz coached his lone season). He was the first since Gary Barnett won his Big 12 Conference debut, a 51-17 win over Kansas in Boulder; the last three CU head coaches lost their league lid-lifters. As far as winning their first conference game on the road, Tucker became the sixth to do so (number in parenthesis indicates how many conference games that coach won or lost in a row in his first year):

1894	Harry Heller	DENVER	W	44- 0	(4)	1959	Sonny Grandelius	at Oklahoma	L	12-42	(1)
1895	Fred Folsom	DENVER	W	28- 0	(1)	1962	Bud Davis	KANSAS STATE	W	6- 0	(1)
1900	T.W. Mortimer	COLORADO STATE	W	29- 0	(1)	1963	Eddie Crowder	at Kansas State	W	21- 7	(2)
1903	Dave Cropp	COLORADO STATE	W	5- 0	(4)	1974	Bill Mallory	IOWA STATE	W	34- 7	(1)
1906	Frank Castleman	DENVER	W	6- 0	(1)	1979	Chuck Fairbanks	at Oklahoma	L	24-49	(5)
1916	Bob Evans	WYOMING	W	16-10	(1)	1982	Bill McCartney	NEBRASKA	L	14-40	(1)
1918	Joe Mills	at Denver	L	0- 6	(1)	1995	Rick Neuheisel	at Oklahoma	W	38-17	(1)
1920	Myron Witham	at Denver	W	31- 0	(2)	1999	Gary Barnett	KANSAS	W	51-17	(1)
1932	William Saunders	at Colorado Mines	W	31- 0	(2)	2006	Dan Hawkins	at Missouri	L	13-28	(2)
1935	Bunny Oakes	COLORADO MINES	W	58- 0	(4)	2011	Jon Embree	WASHINGTON STATE	L	27-31	(6)
1940	Frank Potts	at Utah State	W	26- 0	(3)	2013	Mike MacIntyre	at Oregon State	L	17-44	(6)
1941	Jim Yeager	UTAH STATE	W	13- 7	(3)	2019	Mel Tucker	at Arizona State	W	34-31	(1)
1948	Dallas Ward	at Kansas	L	7-40	(1)	2020	Karl Dorrell	UCLA	W	48-42	(3)

# THE CLASS OF '20

Ahead of the 2020 season, 24 programs including CU hired new head coaches, 10 of whom (^) are first-time head coaches on the collegiate level. Here's a look at those coaches that make up the "class of 2020" and their records through the 2020 season (Note: Old Dominion opted out of the 2020 season):

Coach, School (2020 record)	W	L	Pct.	Coach, School (2020 record)	W	L	Pct.
^Jimmy Lake, Washington (3-1)	3	1	.750	Mike Leach, Mississippi State (3-7)	4	7	.364
^Shawn Clark, Appalachian State (9-3)	9	3	.750	Mike Norvell, Florida State (3-6)	3	6	.333
^Ryan Silverfield, Memphis (8-3)	8	3	.727	Greg Schiano, Rutgers (3-6)	3	6	.333
Karl Dorrell, Colorado (4-2)	4	2	.667	^Sam Pittman, Arkansas (3-7)	3	7	.300
^Jeff Traylor, Texas-San Antonio (7-5)	7	5	.583	Mel Tucker, Michigan State (2-5)	2	5	.286
Willie Taggart, Florida Atlantic (5-4)	5	4	.556	Danny Gonzales, New Mexico (2-5)	2	5	.286
Todd Graham, Hawai'i (5-4)	5	4	.556	Steve Addazio, Colorado State (1-3)	1	3	.250
^Jeff Hafley, Boston College (6-5)	6	5	.545	Nick Rolovich, Washington State (1-3)	1	3	.250
Eli Drinkwitz, Missouri (5-5)	5	5	.500	^Dave Aranda, Baylor (2-7)	2	7	.222
Lane Kiffin, Mississippi (5-5)	5	5	.500	^Jeff Scott, South Florida (1-8)	1	8	.111
Brady Hoke, San Diego State (4-4)	4	4	. 500	^Marcus Arroyo, UNLV (0-6)	0	6	.000
Kalen DeBoer, Fresno State (3-3)	3	3	.500	^Ricky Rahne, Old Dominion (0-0)	0	0	.000





#### 200/200 BALANCING ACT

In the 48-42 win over UCLA, Colorado rushed for **264** yards and passed for **261**, improving to 59-11 dating back to the first time it happened in school history in 1960. The three-yard difference tied for the second most-balanced offensive game in CU history. A closer look at all CU games with 200-plus yards rushing and passing that were within 10 yards of each other (\*—CU head coach **Karl Dorrell** was involved in three of the top four and four of the eight games; (Dorrell was an assistant coach at CU in 1993, was the offensive coordinator in 1997):

Date	Opponent	Rush	Pass	Total	Diff.	Result	Date	Opponent Rush	Pass	Total	Diff.	Result
Nov. 11, 1961	UTAH	210	208	408	2	L 12-21	Sept. 10, 2005	<b>NEW MEXICO STATE 238</b>	233	471	5	W 39- 0
Sept. 18, 1993	*at Stanford	274	277	551	3	L 37-41	Oct. 7, 1967	IOWA STATE 217	223	440	6	W 34- 0
Oct. 25, 1997	*at Texas	208	211	419	3	W 47-30	Nov. 10, 2001	at Iowa State 255	247	502	8	W 40-27
Nov. 7, 2020	*UCLA	264	261	525	3	W 48-42	Sept. 4, 1993	*TEXAS 270	260	530	10	W 36-14

#### **HIGH SCORING FROM THE GET-GO**

The **90** points scored by CU and UCLA marked the highest scoring season opener in CU history, eclipsing the 83 points in last year's 52-31 win over Colorado State in Denver. But it was also a conference opener, and it rose to the second highest scoring league lid-lifter in Buff annals (trailing the infamous Oct. 4, 1980 clash between CU and Oklahoma at Folsom Field. A look at the top five in each (home team in CAPS):

HIGH	HEST SCO	RING SEASON OPENERS / CU History	HIGHEST SCORING CONFERENCE OPENERS / CU History						
90	2020	COLORADO 48, UCLA 42	124	1980	Oklahoma 82, COLORADO 42	Big 8			
83	2019	Colorado 52, Colorado State 31 (Denver)	90	2020	COLORADO 48, UCLA 42	PAC-12			
77	2003	Colorado 42, Colorado State 35 (Denver)	79	1983	Missouri 59, COLORADO 20	Big 8			
72	1981	COLORADO 45, Texas Tech 27	79	2016	Colorado 41, OREGON 38 (Denver)	PAC-12			
68	2013	Colorado 41, Colorado State 27 (Denver)	72	2003	BAYLOR 42, Colorado 30	Big 12			

BUFF ALUMNI IN THE FBS COACHING RANKS: Brad Bedell ('99), TE, Auburn; Kyle Cefalo ('11), PCG/WR, Utah State; Darrin Chiaverini ('98), OC/WR, Colorado; Paul Creighton ('03), Fresno State, TE; David Gibbs ('90), Co-DC/DB, UCF; Darian Hagan ('91), RB, Colorado; Anthony Perkins ('11), CB, Colorado State; Jeff Smart ('09), QC/D, Colorado; Demetrius Sumler ('09), San Diego State, CB; Chidera Uzo-Diribe ('13), DL, SMU; Ryan Walters ('08), DC, Illinois.

IN THE FCS: Cha'pelle Brown ('08), UC Davis, AHC/CB; Cedric Cormier ('01), Houston Baptist, I-WR; Cody Hawkins ('10), UC Davis, OC/WR;

Jay MacIntyre ('18), WR, Tennessee-Martin.

IN DIVISION II: Pete Shinnick ('88), head coach at West Florida; John Donahoe ('03), CSU-Pueblo, WR; Jack Harris ('13), West Texas A&M, OL; Chris Symington ('87), AHC/OL/RGC at CSU-Pueblo.

IN THE NAIA: Jason Burianek ('02), HC, Missouri Baptist.

IN THE NFL (see page with Buffs in the Pros).

#### **SHINNICK EARNS TOP HONOR**

**Pete Shinnick** ('88), who finished his fourth season as head coach at West Florida in 2019, was named the Gulf South Conference Coach of the Decade (2010-19). Ow does someone win that honor after just four years? First, he started the program in 2016, and one year later, the team reached the Division II championship game. Four years later in 2019, West Florida won the title. Shinnick's Argos were the second-fastest football program to go from startup to national champion in NCAA history. At 9-1, UWF currently owns the best postseason winning percentage in NCAA history (all on the road or at neutral sites).





#### **HISTORICALLY**

Colorado is in its second century of intercollegiate football, as the Buffaloes are in their 130th season of competition having played **1,267** games with an all-time record of **714-517-36.** CU currently stands 26th on the all-time win list and is 36th in all-time winning percentage (**.578**; the Buffs are 29th for those schools with 1,000 or more games played in Division I-A). Only 12 Division I schools have played more seasons of intercollegiate football than Colorado; Washington is the only Pac-12 school that matches CU's total of 131 (Cal is the only one who has played more games -1,275), with only USC (851) and Washington (746) having won more games (CU is sixth in the league in winning percentage).

⇒ In Boulder, the Buffs are 409-201-16 (.669) all-time and 320-179-10 (.640) in their 97th season on the "hilltop" (Folsom Field).

#### **OVERTIME**

Colorado is **7-9** all-time in overtime games (**4-6** at home), with seven losses by three points; the Buffs became the 84th team in FBS/I-A to play an overtime game when it played its first extra session affair against Missouri in 1999. Here's a chart summarizing the Buffs in overtime (\*—denotes in Denver):

						IULai	1 a1 u5	
Date	Opponent	Score	Regulation	Coin Toss	Choice	Offense	Defense	Notes
Oct. 9, 1999	MISSOURI	W 46-39	39-39	Missouri	Defense	25	13	Ends with Ben Kelly INT
Nov. 26, 1999	NEBRASKA	L 30-33	27-27	Nebraska	Defense	9	25	CU trailed 27-3 early in 4th
Nov. 9, 2002	at Missouri	W 42-35	35-35	Missouri	Defense	25	18	Ends with Kory Mossoni FR
Dec. 28, 2002	Wisconsin	L 28-31	28-28	Wisconsin	Defense	- 2	5	Alamo Bowl
Oct. 11, 2003	KANSAS	W 50-47	44-44	Colorado	Defense	25	7	Brian Calhoun 3-25, TD rushing in OT
Oct. 23, 2004	at Texas A & M	L 26-29	26-26	Colorado	Defense	14	33	First CU turnover in an OT ends it
Oct. 7, 2006	BAYLOR	L 31-34 (3 OT)	) 17-17	Colorado	Defense	42	72	Ends in 3OT on Baylor INT
Sept. 1, 2007	*Colorado State	W 31-28	28-28	Colorado	Defense	7	16	Kevin Eberhart kicks GWFG (35) after Terrance Wheatley INT
Sept. 18, 2008	WEST VIRGINIA	W 17-14	14-14	Colorado	Defense	18	19	Aric Goodman kicks GWFG (25) after WVU FG miss
Sept. 10, 2011	CALIFORNIA	L 33-36	30-30	California	Defense	20	45	CU drives to CA4 but drive stalled
Sept. 27, 2014	at California	L 56-59 (2 OT)	) 49-49	Colorado	Defense	46	34	CU drives to CA1 but failed on 4th down
Oct. 25, 2014	UCLA	L 37-40 (2 OT)	31-31	Colorado	Defense	13	40	CU rallied from 31-14 down in 4th; two OT FGs
Sept. 19, 2015	*Colorado State	W 27-24	24-24	Colorado	Defense	10	2	Diego Gonzalez kicks GWFG (32) after Tedric Thompson FG block
Oct. 27, 2018	OREGON STATE	L 34-41	34-34	Colorado	Defense	18	30	CU drives to OS7, but four straight plays gain zero yards
Sept. 7, 2019	NEBRASKA	W 34-31	31-31	Nebraska	Defense	13	- 6	James Stefanou kicks GWFG (34), NU misses from 48
Sept. 14, 2019	AIR FORCE	L 23-30	23-23	Colorado	Defense	9	25	AFA scores on one play; CU stopped on downs at AFA 16

#### **COMEBACK BUFFS**

Over the last 14 seasons, CU has rallied to win from 10 or more points down 14 times. Three of the rallies have come from 17 down: this season, CU spotted Arizona a 13-0 lead, but **TB Jarek Broussard's** school record 155 yards in the second quarter helped the Buffs take the halftime lead and never look back. In 2019 against Nebraska, the turning point a 96-yard flea-flicker from **QB Steven Montez** to **WR K.D. Nixon** that pulled CU to within three; in 2012, Washington State led, 31-14, early in the fourth quarter, but CU scored three straight TDs to close the game, capped by **QB Jordan Webb** scoring on fourth down from four yards out with 0:09 remaining; **PK Will Oliver** added the game winning PAT. In 2007, the Buffs got the best of No. 3 Oklahoma when **PK Kevin Eberhart** capped a run of 20 straight points with a 45-yard field goal for a 27-24 win. Nine have taken place in Boulder, one in Denver, and three on the road (the WSU comeback was the largest fourth quarter comeback on the road CU has ever had).

#### **COLORADO COMEBACKS**

Trailed By	Time, Qtr.	Final	Opponent (Date)
<b>13</b> ( 0-13)	4:06, 2Q	24-13	at Arizona (Dec. 5, 2020)
<b>17</b> ( 0-17)	4:06, 3Q	34-31	OT; NEBRASKA (Sept. 7, 2019)
<b>14</b> ( 0-14)	2:44, 1Q	27-24	OT; Colorado State (Sept. 19, 2015)
<b>11</b> (20-31)	12:24, 3Q	41-38	at Massachusetts (Sept. 6, 2014)
<b>17</b> (14-31)	8:07, 4Q	35-34	at Washington State (Sept. 22, 2012)
<b>11</b> ( 3-14)	3:47, 1Q	44-36	KANSAS STATE (Nov. 20, 2010)
<b>10</b> (14-24)	10:40, 3Q	29-27	GEORGIA (Oct. 2, 2010)
<b>10</b> ( 0-10)	0:00, 2Q	31-13	HAWAI'I (Sept. 18, 2010)
<b>10</b> (21-31)	11:01, 4Q	35-34	TEXAS A&M (Nov. 7, 2009)
<b>11</b> (13-24)	9:14, 4Q	28-24	IOWA STATE (Nov. 8, 2008)
<b>14</b> ( 7-21)	7:29, 2Q	31-24	EASTERN WASHINGTON (Sept. 6, 2008)
<b>11</b> (24-35)	0:23, 2Q	65-51	NEBRASKA (Nov. 23, 2007)
<b>17</b> ( 7-24)	12:23, 3Q	27-24	OKLAHOMA (Sept. 29, 2007)
<b>11</b> (17-28)	10:05, 3Q	31-28	OT; Colorado State (Sept. 1, 2007)

#### COLORADO NEAR THE TOP IN ALL-TIME 2,000-YARD / 1,000-YARD CAREER RUNNERS

Colorado is tied for 12th in players who have gained 2,000 or more career rushing yards, as 19 Buffaloes through the years have reached that milestone. **TB Phillip Lindsay** was the last to do it, as he finished his career in 2017 with 3,707 yards (second all-time at the school). Colorado is also in the top 10 (sixth) in all-time 1,000-yard rushers with **54** (Oklahoma tops that list with 77, followed by Ohio State 69, Nebraska 65, USC 61, Alabama 60, Colorado 54, Army 53, Texas 51, West Virginia 50, LSU 48). The all-time leaders in players who have reached the career 2K plateau:

Oklahoma	32	Michigan	20	Colorado State	18	Michigan State	16	San Diego State	14	SMU	12
Nebraska	30	Texas A & M	20	Florida	18	South Carolina	16	Utah	14	Army	11
Georgia Southern	28	Colorado	19	Auburn	17	Tennessee	16	Bowling Green	13	Baylor	11
Ohio State	27	Northern Illinois	19	Boston College	17	Florida State	15	Georgia Tech	13	Mississippi State	11
Oklahoma State	25	Penn State	19	East Carolina	17	Houston	15	Indiana	13	Wake Forest	11
Syracuse	22	Texas	19	Illinois	17	Iowa	15	Minnesota	13		
Southern California	20	Virginia	19	Wisconsin	17	Tulsa	15	Mississippi	13		
Alabama	20	Virginia Tech	19	Georgia	16	West Virginia	15	New Mexico	13		
Clemson	20	Arkansas	18	LSII	16	Western Michigan	15	North Carolina	13		

In 1989, Colorado had four players on the roster at the same time with at least 1,000 career yards: **TB Eric Bieniemy**, **TB J.J. Flannigan**, **QB Darian Hagan** and **FB Erich Kissick**. Only two other times did the Buffs have three players that had hit that plateau on the same team, in 1993: **FB James Hill**, **TB Rashaan Salaam** and **TB Lamont Warren** and in 2015: **Christian Powell**, **Michael Adkins** and **Phillip Lindsay**.

**Historical Note.** Colorado was 1-yard away from another 2,000-yard rusher: the late **Carroll Hardy** ('54) ended his career with 1,999 yards. CU's SID at the time, **Fred Casotti**, never forgave himself, especially since his final game came against Kansas State, when he had 10 carries for 238 yards. In that 38-14 win, the Buffs rushed 36 times for 493 yards, or 13.7 yards per; he no doubt could have picked up that extra yard. Hardy went on to play pro football and baseball, and his claim to fame was becoming the only player to pinch-hit for **Ted Williams** (he also pinch-hit for **Roger Maris** and **Carl Yastrzemski**).





#### **SCORING STREAKS**

The Buffs scored in a school record **242** consecutive games until Missouri ended the streak on October 25, 2008; it was first shutout loss since November 12, 1988 to Nebraska in Lincoln (7-0). The Buffs had scored in **94** consecutive road games (123 including neutral sites) as well as in 153 straight league games, all 103 in Big 12 play, including the four title games, and their final 50 in Big Eight competition, dating back to the '88 shutout at Nebraska. CU had scored in **150** straight games at home until Stanford shut out the Buffs, 48-0 on Nov. 3, 2012; the previous last shutout was a 28-0 loss to Oklahoma on Nov. 15, 1986. Current streaks:

- > CU has scored in **34** straight games overall, dating back to being shut out at Washington State (0-28) in 2017 (snapping a **60**-game scoring streak).
- > CU has scored in 168 straight games against non-conference opponents (last shutout: a 44-0 loss at home to LSU on September 15, 1979).
- > The home shutout losses to Stanford ('12), Oklahoma in '86 and LSU in '79 are the only three times CU has not scored at Folsom Field over the course of the last **331** games (all the way back to 1963).
- > CU has been shutout just four times in the last 389 games overall (by Missouri in 2008 and 2010, by Stanford in 2012 and Washington State in 2017).
- > CU has been shutout just 11 times in its last **622** games (dating to October 5, 1968), but only six schools have administered them: Oklahoma (three times), Missouri (twice), Nebraska (twice), Louisiana State, Michigan and Stanford.

#### THE BUFFS IN NFL STADIUMS

The Buffaloes have played **25** games to date in seven current NFL venues, owning a record of **16-9** (12-4 in Denver, 1-0 in Foxborough, 1-0 in San Diego, 1-0 in Seattle, 1-2 in Houston, 0-1 in Jacksonville, 0-1 in Kansas City and 0-1 in Santa Clara). All-time, the Buffs are **21-21-1** playing games in stadiums that simultaneously hosted NFL teams (13-6 in Denver, 1-0 in Foxborough, 1-0 in Irving, 1-0 in San Diego, 1-0 in Seattle, 2-3 in Houston, 1-2 in Miami 1-2 in Tempe, 0-2-1 in Anaheim, 0-1 in Jacksonville, 0-1 in Kansas City, 0-1 in Santa Clara and 0-3 in Los Angeles).

#### **SAFELY AHEAD**

The Buffs have been a virtual lock to win once they have a lead of two or more scores (nine-plus points) over the past 45 seasons. Since the 1976 opener, CU has protected a two-score lead **250** of **287** times, losing 34 and tying three when it blew the lead. Included in those 33 are four leads that were lost of 20-plus points:

Date	Opponent	CU Lead (when)	Result
10/27/18	OREGON STATE	28 (31-3, 3rd Quarter)	L, 34-41 OT
11/06/10	at Kansas	28 (45-17; 4th Quarter)	L, 45-52
11/10/07	at Iowa State	21 (21- 0; 3rd Quarter)	L, 28-31
10/10/79	OKLAHOMA STATE	20 (20- 0: 4th Quarter)	L. 20-21

(CU has lost a 14-point lead on nine occasions in this time frame).

Colorado has lost only 36 games (and was tied twice) dating back to 1980 when leading by *any* margin at any point in the fourth quarter or overtime. The most recent loss was in 2019 (Oct. 25), a 35-31 setback to USC after entering the final stanza with a 31-28 advantage. The ties came against Tennessee in 1990 (31-31, after leading 31-17) and Kansas State in 1993 (16-16 after taking a late 16-13 lead).

> Colorado has won 135 of its last 161 games in which it at any point has held a two-score lead. A 2003 loss to Baylor snapped a 26-game winning streak in such situations on the road, and an overall streak of 49 consecutive wins from 1993 to 1999 was snapped by CSU in 2000. In this same span, Colorado has rallied to win 42 games and tie two others dating back to 1981 after once trailing at some point in the fourth quarter. The most recent are the Nebraska and Stanford games this year: the Cornhuskers led 17-0 late in the third period when the Buffaloes started taking over the game, and the Cardinal led briefly in the fourth quarter. Two of the biggest ones occurred in 2007: CU rallied from 28-17 down in the third and 28-25 in the fourth to defeat CSU 31-28 in overtime) and Oklahoma (down 24-7 late in the third, eventually tying the fourth largest comeback in school history in winning 27-24).

#### **INJURIES SLIGHTLY UP IN 2020**

Injuries were kept to a minimum over the 2016 and 2017 seasons after a flurry in 2015, as that season 10 positions had a starter miss at least one game due to injury. But in 2018, it was a different story as injuries hit **11** different starting positions (including punter and placekicker) that lost their starter for multiple games. In 2019, the count of full games missed was down again (though an abnormal number of partial games was the case). Below are the worst regular seasons for injuries/illness for the CU program over the last **35** years (KEY: GL—Games lost to injury; GL/2—Games lost by 2-deep scrimmage players; MG—"Man games" as defined by as the total number of games if all players NOT ticketed to redshirt played every game; Pct. Lost — percentage of man games lost, knowing that in actuality, the number is higher as third-team players and reserves don't see that much action; 2/MG—2-deep man games, or starting 24 positions (including kickers and punters plus backups):

Season	G	GL	MG	Pct. Lost	GL/2	2/MG	Pct. Lost	Season	G	GL	MG	Pct. Lost	GL/2	2/MG	Pct. Lost
2008	12	121	1008	12.0	110	576	19.1	2018	12	96	1,056	9.1	70	576	12.2
2011	13	141	1066	12.8	115	624	18.4	2016	14	129	1224	10.6	75	672	11.2
1998	11	101	864	11.7	89	528	16.9	2003	12	74	876	8.4	58	576	10.1
2000	11	101	880	11.5	82	528	15.5	1997	11	51	770	6.6	41	528	7.8
2010	12	103	924	11.1	88	576	15.3	2019	12	55	1,080	5.1	40	576	6.9
2015	13	120	1053	11.4	93	624	14.9	2017	12	61	960	6.4	39	576	6.8
2020	5	64	400	16.0	32	220	14.5								
2002	13	139	1118	12.4	80	624	12.8	2021	0	0	0	0.0	0	0	0.0
2012	12	108	984	11.0	71	576	12.3	*—man-ç	games fo	r 2-deep	include P a	nd PK spots.			

Dating back to 1987, CU has lost over five percent of its "man game" count due to injury 16 times (1995-97-98-2000-02-03-08-10-11-12-13-15-16-17-18-19).

#### **FOLSOM FIELD CAPACITY SNAPSHOT**

Folsom Field's official capacity had been 53,613, expanded last in 2003 when 1,903 club seats and 41 suites were added in the east side stadium expansion; however, with CU's \$156 million Athletics Complex Expansion nearing completion and the northeast corner of the stadium and the north stands now redesigned, the new capacity now stands at **50,183**. Folsom is tied for the 18th oldest venue among the 128 NCAA Division I-A/FBS stadiums. It is the fourth oldest stadium in the Pac-12 Conference, as only Husky Stadium (Washington, 1920), Rose Bowl Stadium (UCLA, 1922) and Los Angeles Memorial Coliseum (USC, 1923) are older.





#### **BUFFS AGAINST THE BEST**

Here's a look at how CU has fared all-time against nationally ranked teams (Associated Press poll):

	All-Time	1989-2021	Karl Dorrell	
Games	Record	Record	Record	Coach With The Most Wins
versus Top 5	12-54-1	8-22-0	0-0	5 / Bill McCartney
versus Top 10	25-97-3	14-43-2	0-0	8 / Eddie Crowder & Bill McCartney
versus Top 15	37-126-3	20-59-2	0-0	10 / Bill McCartney
versus Top 25	73-171-3	47-90-3	0-1	20 / Bill McCartney

#### "OUTSIDE THE NINE DOTS"

Some out of the ordinary records by the Buffs in some unique situations:

- ☐ Colorado is **89-53** against teams with three or more losses dating back to the 1985 season;
- □ Colorado is **89-51-1** in its last **141** games against schools that include the word "State" (dating to 1986);
- Colorado is 565-290-25 all-time in games played in the Mountain Time Zone (Colorado, Arizona, Montana, New Mexico, Utah, Wyoming)

#### 18 TO THE HOUSE ON THE FIRST TRY WHEN IT COMES TO THEFTS & SCORES

CU players have a penchant to return their first career interceptions for touchdowns, as since 1992, 18 Buffaloes have scored after stealing their first college pass. Junior CB Dante Wigley is the most recent to accomplish it, racing 27 yards with his first pick for a touchdown versus Oregon State on Oct. 27. S Nick Fisher did it in grand style on Oct. 28, 2017: he picked off a pass in the end zone against Cal, his momentum taking him back nine yards deep, and then he raced 109 yards for the score (100 officially by the NCAA). Previous to that, ILB Rick Gamboa returned a deflected pass 20 yards for a score against OSU in 2016, and ILB Kenneth Olugbode had the one before that, racing 60 yards for a score in a 27-24 overtime win over Colorado State in 2015. That was the first in eight years, going back to 2007, when redshirt frosh **CB Jimmy Smith** had a 31-vard return that cut Nebraska's lead to 35-31 early in the second half and was the impetus to a 65-51 comeback win. Prior to that was another spectacular one: ILB Marcus Burton returned a pick 99 yards at Oklahoma State in 2005, preserving CU's shutout in the waning seconds of the game. Three did it in 2004: **OLB Brian Iwuh** did it off the bat when he made his first career pick and returned it 37 yards for what proved to be the winning touchdown against Colorado State in the season opener; a week later, Joe Sanders, plucked off a ball against Washington State and raced 51 yards for six, snapping a 3-3 deadlock in the process; then versus Texas, CB Terrence Wheatley plucked one off and ran 37 yards for six with his first theft. Two did it in 2001: S Medford Moorer picked off his first career pass and returned it 64 yards for a touchdown against Texas in the Big 12 Championship game, while CB Donald Strickland returned his first career pick 31 yards for a touchdown just one minute into the CSU game. Frosh redshirt CB Phil Jackson did it in 2000, as he returned his first career INT 28 yards for a TD against Washington. SS Rashidi Barnes had his first one in CU's win over CSU in 1997, returning it 26 yards for a score, rallying the Buffs into a 14-14 tie early in the second half. Barnes was the fourth Buff in a 14-game span to return a first career pick for a TD—Marcus Washington had a 95-yard theft for a score in the '96 Cotton Bowl against Oregon; Vili Maumau had a 33-yard interception for six (and a Hula dance) at Colorado State in 1996; and Nick Ziegler stole one for a 31-yard score against Washington in the '96 Holiday Bowl. In 1992, **Dwayne Davis** returned one 31 yards for a TD in a 21-20 win at Minnesota to start this amazing run.

And three did it with their first **punt returns**: **Ben Kelly** (vs. Utah State in 1998), **Jeremy Bloom** (vs CSU in 2002) and **Laviska Shenault** (2017 vs. Texas State).

#### **BUFFALO DINOSAURS**

The longtime radio voice of the Buffs, Larry Zimmer wrapped up his career following the 2015 season, calling 486 CU games; a string of 251 in a row came to an end after he was hospitalized in October 2014 (he would miss the final six games of the season). He only missed 17 games overall; prior to the six due to illness, he had missed three bowls (two due to contracts forbidding teams to originate broadcasts), three regular season games due to travel conflicts and five road games in his final season; his 400th at CU was also the 1,000 of his professional career. In 2009, Zim was honored as the 15th recipient of the Chris Schenkel Award, which recognizes those who have enjoyed a long and distinguished career broadcasting college football at a single institution (he called a total of 570 college games, including 50 for Michigan and 34 for CSU).

OTHER DINOSAURS: Darian Hagan has been a part of 276 Colorado games (130 in two stints as an assistant coach, 62 as a football staff member, 35 as the Alumni C-Club director and 49 as a player); Gary Barnett, now an analyst with KOA, has worked 251 (106 as an assistant coach, 87 as head coach and 58 on the radio); Mark Johnson, who succeeded Zimmer as the voice of the Buffaloes, has called 205 games. SID Dave Plati has worked 475 overall in person (487 overall; a streak of 410 dating from the '83 finale came to an end in the sixth game of 2017; a streak of 255 straight home games and 277 in the state of Colorado are intact). The late Fred Casotti, the school's longtime SID/associate AD from 1952-87, witnessed 477 CU football games (including 268 in a row at Folsom) prior to his passing in 2001. Jon Burianek, who retired as senior associate AD in June 2006 and then briefly rejoined the department on a contract basis in 2013, worked 444 CU football games, including a run of 415 in a row (229 of which were at home). The record by a coach is held by Brian Cabral, who, including his playing days (46 games), was a part of 340 (the last 294 of which were in a row); former facilities man John Krueger worked 325 (1980s to 2012). Then there are CU's "Super Twins," Betty Hoover and Peggy Coppom, who have been to all but handful of CU's home games – since 1940 and every single one – 357 – from 1958 through 2019 (we lost Betty in the summer of 2020; Peggy is 96). And the late F.M. "Dutch" Westerberg is the all-timer; the long-time season ticket holder saw every CU home game (394 of 'em) from 1921 until 1999, when he passed away at the age of 94.

**STAT CREW: Jack Landon** (son of one-time presidential candidate Alf Landon) completed his 47th year as a member of the CU football stat crew in 2019; he joined the basketball crew in 1971 and then football two years later. The 10tth longest person to serve on a stat crew nationally, he opted out for 2020 due to COVID-19.

#### **NFL SCOUT WATCH**

Colorado has just three players in their final year of eligibility on its 2021 roster, and as history has indicated, they will receive plenty of looks from scouts all around the National Football League; scouts/player personnel types pass through Boulder every season for a game and/or practice(s), with over three fourths of the league doing so on average every season. Seventeen teams scouted CU in the shortened 2020 season: Arizona, Atlanta, Baltimore, Buffalo, Carolina, Dallas, Denver, Detroit, Green Bay, Indianapolis, Las Vegas, Miami, Minnesota, New Orleans, Philadelphia, Pittsburgh and San Francisco. **1,063** NFL scouts have attended Colorado games since 2000 home, road and neutral sites). At the 2016 UCLA game in Boulder, the record for a CU game occurred: **31** scouts from 20 teams were in attendance for the game (next most: 20 for USC in 2017).





#### **PLAYING ON SUNDAY: IN-THE-PROS**

There are **21** former Colorado Buffaloes on the 2021 National Football League training camp rosters (as of August 24; 18 were on final rosters in 2020 after 20 started out in camps). Colorado has had **268** players all-time go on to make an active NFL roster and **276** all-time draft picks, which ranks as the fourth most among Pac-12 programs and 23rd overall. CU had continually been one of the top 20 producers for the last quarter century of NFL talent and at one time in the late 1970's had the most active players (**47**) of any school in the nation. The last time Colorado was in the top 10 in players produced was in 2002 (10th, 29). The active list (KEY: **Exp.**—denotes number of years in the league including 2021; **i**—on injured reserve/physically unable to perform; **p**—practice squad):



<u>Player</u>	Pos.	<u>Team</u>	<u>Exp.</u>
Delrick Abrams	CB	Atlanta Falcons	2
Chidobe Awuzie	CB	Cincinnati Bengals	5
David Bakhtiari	OT	Green Bay Packers	9
Tony Brown	WR	Washington Football Team	2
Ken Crawley	CB	New Orleans Saints	6
Mason Crosby	PK	Green Bay Packers	15
Kabion Ento	CB	Green Bay Packers	2
Arlington Hambright	OT	Chicago Bears	2
Phillip Lindsay	RB	Houston Texans	4
Steven Montez	QB	Washington Football Team	2
Daniel Munyer	C/OG	Tennessee Titans	7
Isaiah Oliver	CB	Atlanta Falcons	4
Laviska Shenault	WR	Jacksonville Jaguars	2
Will Sherman	OT	New England Patriots	R
Jimmy Smith	CB	Baltimore Ravens	11
Nate Solder	OT	New York Giants	10
Davion Taylor	OLB	Philadelphia Eagles	2
Tedric Thompson	SS	Tennessee Titans	5
Josh Tupou	DT	Cincinnati Bengals	4
Juwann Winfree	WR	Green Bay Packers	2
Ahkello Witherspoon	CB	Seattle Seahawks	5
IN CAMPS BUT WAIVED			
<u>Player</u>	Pos.	<u>Team</u>	<u>Exp.</u>
Devin Ross	WR	New England Patriots	2
Alex Tchangam	LB	Seattle Seahawks	R

COACHES			
Name	Pos.	Team	Tie To Colorado
Klayton Adams	TE	Indianapolis	Asst. Coach, 2013-18
Eric Bieniemy	OC/RB	Kansas City	Player, 1987-90;
			Asst. Coach, 2000-02,'11-12
Joe Bleymaier	WR	Kansas City	Quality Control, 2013-15
Tom Cable	OL	Oakland	Asst. Coach, 1998-99
Moses Cabrera	Str/Cond	New England	Asst. S&C Coach, 2010
Matt Daniels	ST Asst.	Dallas	Grad Asst., 2017
Jon Embree	AHC/TE	San Francisco	Player '83-86/Asst. Coach '91-0
			Head Coach 2011-12
Taylor Embree	RB	N.Y. Jets	Asst. Coach, 2020
Nick Holz	Off. Asst./WR	Oakland	Player, 2003-06
Vance Joseph	Def. Coord.	Arizona	Player, 1990-94
			Asst. Coach, 2002-03
T.C. McCartney	Off. Asst.	Cleveland	Grad Asst., 2012-13
Chris Morgan	Asst./OL	Pittsburgh	Player, 1995-99
Kennedy Polamalu	RB	Minnesota	Asst. Coach, 1997-98
Robert Prince	WR	Houston	Asst. Coach, 2010
Chris Strausser	OL	Indianapolis	Asst. Coach, 2006
Troy Walters	WR Asst.	Cincinnati	Asst. Coach, 2013-15
DI AVED DEDGOM			

# PLAYER PERSONNEL/DEVELOPMENT

Name	Team (Position)
Malcolm Blacken	Washington (Sr. Dir., PD)
Jordan Dizon	Denver (Scout)
Duke Tobin	Cincinnati (Dir., PP)

**Tie To Colorado** Strength Coach, 2011-12 Player, 2004-07/Butkus runner-up Player, 1992-93

CANUCKS: Two former Buffs are in the Canadian Football League, S Afolabi Laguda (Edmonton), DL Chris Mulumba (Hamilton).

**DAD PLAYED ON SUNDAYS:** Five players are the sons of former NFL players: **TE Caleb Fauria** (father and former Buff Christian played 13 seasons for four teams); **RB Alex Fontenot** (father Albert played 10 seasons with three teams); **ILB Marvin Ham II** (father Marvin, Carolina); **WR Brenden Rice** (father Jerry played 20 seasons for three teams, 16 with San Francisco); **WR Dimitri Stanley** (father Walter, played eight seasons with five teams).

**COLORADO HIGH SCHOOL COACHES:** Six former Buffaloes are serving as high school head coaches in the state; the five who head prep programs: **Matt Flavin** (Buena Vista), **Dave Logan** (Cherry Creek), **Spencer Colter** (Denver East), **Dusty Sprague** (Holyoke), **Scott Yates** (Kent Denver) and **DaVaughn Thornton** (Vista Peak). **Marcus Washington** is a defensive coordinator (Adams City).

**ALL-TIME CU PRO NOTE:** How good was CU's 1994 offense? Ten of the 11 starters were drafted into the NFL (Tony Berti, Rae Carruth, Christian Fauria, Heath Irwin, Chris Naeole, Rashaan Salaam, Kordell Stewart, Bryan Stoltenberg, Derek West and Michael Westbrook), with the 11th signing as a free agent (Lepsis). All played, and three even remained on NFL rosters some 11 years later. And six of the '94 defensive starters wound up playing professionally as well.

#### **CROSBY WATCH**

**PK Mason Crosby** ('06) is the Green Bay Packers' all-time leading scorer both for the regular season and the regular and postseason combined; assuming the top spot in 2015. Through the 2020 season, he has scored **1,682** points in **224** regular season games (**20th** in NFL history) and **159** in 22 playoff games (fourth all-time) for a total of **1,841** (he also made an NFL record 23 straight field goals in the postseason). Crosby also holds both Packers' field goal marks: **345** regular season (**22nd** all-time) and **30** postseason (fifth all-time); his **647** extra points made are **ninth** all-time (**69** in the postseason are third). He is second all-time on the points and field goal (and third on the PATs made) charts for players who have/had spent their career with just one team. Crosby, of course, is CU's all-time leading scorer with **307** points.

- → How many players have led a professional team and their college alma mater in scoring (regular season and playoffs combined)? The list is short (six including Crosby): **PK Jason Elam**, Denver Broncos/Hawai'i (1,870/395); **PK Stephen Gostkowski**, New England Patriots/Memphis (1,384/369); **PK Martin Gramatica**, Tampa Bay Buccaneers/Kansas State (640/349), **WR Jerry Rice**, San Francisco 49ers/Mississippi Valley State (1,244/310); and **PK Jeff Wilkins**, St. Louis Rams/Youngstown State (1,300/373).
- → ALL-TIME FWAA ALL-AMERICAN TEAM: The Football Writers Association of America placed Crosby on the second-team of its All-Time All-America Team, announced in conjunction with the group's 75th anniversary in August 2015.
- **DOT Stan Brock** ('79) for the most-ever by a CU alum. Brock appeared in **234** games (223 starts) in his career that spanned 16 seasons with New Orleans (1980-92) and San Diego (1993-95).







## **O-LINEMEN PIPELINE TO THE NFL**

CU has been a solid conduit to the NFL League when it has come to offensive linemen and the research below indicates CU may very well be a place to go if an offensive lineman wants to take it to the next level. Dating back to the 1991 NFL draft, or the '87 recruiting class, **30** of **47** players who started at least two years on the Buff offensive line were either drafted or signed as free agents. The list is impressive (with four others who started jus1 one season):

		Full Years				Full Years	
Player	Pos	As A Starter	NFL (Round or FA)	<u>Player</u>	Pos	As A Starter	NFL (Round or FA)
Will Sherman	T	(3) 2018-20	New England (6)	Brad Bedell	G	(2) 1998-99	Cleveland (6)
Stephane Nembot	T	(4) 2012-15	Baltimore (FA)	Shane Cook	T	(2) 1998-99	New Orleans (FA)
Daniel Munyer	C/G	(3) 2012-14	Kansas City (FA)	Ryan Johanningmeier	G/T	(3) 1997-98-99	Atlanta (FA)
David Bakhtiari	T	(3) 2010-12	Green Bay (4)	Melvin Thomas	G/T	(3) 1995-96-97	Philadelphia (7)
Ryan Miller	G	(5) 2007-11	Cleveland (5)	Chris Naeole	G	(3) 1994-95-96	New Orleans (1)
Nate Solder	T	(3) 2008-10	New England (1)	Heath Irwin	G	(3) 1993-94-95	New England (4)
Daniel Sanders	G/C	(3) 2006-08	St. Louis (FA)	Bryan Stoltenberg	С	(4) 1992-93-94-95	San Diego (6)
Edwin Harrison	G/T	(3) 2005-07	Kansas City (FA)	Derek West	T	(3) 1992-93-94	Indianapolis (5)
Tyler Polumbus	T	(3) 2005-07	Denver (FA)	Tony Berti	T	(2) 1993-94	San Diego (6)
Brian Daniels	G	(4) 2003-06	Minnesota (FA)	Jay Leeuwenburg	С	(3) 1989-90-91	Kansas City (9)
Mark Fenton	С	(3) 2004-06	Denver (FA)	Mark VanderPoel	T	(3) 1988-89-90	Indianapolis (4)
Clint O'Neal	T	(2) 2004-05	Washington (FA)	Joe Garten	G	(4) 1987-88-89-90	Green Bay (6)
Sam Wilder	T	(2) 2003-04	Dallas (FA)	One-Year Starters:			
Marwan Hage	G/C	(3) 2001-02-03	Jacksonville (FA)	Arlington Hambright	OT	(1) 2019	Chicago (7)
Wayne Lucier	G/C	(2) 2001-02	N.Y. Giants (7)	Tom Ashworth	T	(1) 2000	New England (FA)
Justin Bates	T/G	(3) 2000-01-02	Dallas (7)	Ben Nichols	G	(1) 1998	Atlanta (FA)
Andre Gurode	G/C	(3) 1999-00-01	Dallas (2)	Ariel Solomon	T	(1) 1990	Pittsburgh (10)
Victor Rogers	Т	(3) 1999-00-01	Detroit (7)				

#### A LONG LINE OF WALK-ONS HAVE RISEN TO FIRST-TEAM AT COLORADO

After the NCAA reduced the number of scholarships from 95 to 85 (completed in 1992), more and more players have had to make their bones starting as walk-ons. Here's a short list (41 count) of some of the standout former and current walk-ons who rose to first-team status at Colorado:

Player	Pos.	First Season	Letters	s Notes
Willie Beebe	FB	1978	4L	Solid blocker who scored nine career touchdowns as a bruiser near the goal line
Kyle Rappold	NT	1985	3L	Known as the "trash compactor" for his stature, the Fort Lewis transfer clogged the run
Jeff Campbell	WR/KR	1986	4L	Earned scholarship second day of freshman camp; played five years in the NFL
Ken Culbertson	PK	1986	3L	Scored 98 points in CU's 11-0 run in '89 season, making 59-59 PAT and 11-17 FG
David Gibbs	СВ	1986	4L	Solid corner and special teams performer, now coaching with NFL Kansas City Chiefs
Mark Henry	WR	1987	3L	Big play guy with 18 career catches for 416 yards, or 23.1 per catch
Robbie James	WR	1987	1L	Threw TD pass on third down FG fake at Oklahoma State to lead CU to 16-12 win in 1991
Charles Johnson	QB	1987	2L	Often subbed for an injured Darian Hagan, earning Orange Bowl MVP honors in '91 vs. Notre Dame
Erik Norgard	С	1987	2L	Walked on in the spring after transferring from Western Washington; All-Big 8 as a senior
Chris O'Donnell	LB/SN	1987	4L	Solid as a rock at long snapper on special teams all four years
Keith Miller	FB	1992	2L	From tiny Ovid, Colo., he was a solid blocking back. Now an opera singer with the MET.
Ryan Black	SS	1993	4L	Led team in tackles as a junior in 1996 with 154 (78 solo)
Ryan Sutter	FS	1993	3L	CU's all-time special team points leader, led Buffs in tackles (170, 98 solo) in 1997
Neil Voskeritchian	PK	1993	2L	Won the starting placekicker job in 1994, finished career ninth in scoring at CU (161 points)
Nick Pietsch	Р	1996	4L	Led CU in punting in 1997-98-99, finished with a career average of 39.9
Beau Williams	TE	1998	2L	Primarily a blocking tight end, played a big role on CU's 2001 Big 12 title team
D.J. Hackett	WR	2001	2L	Walked on after CS-Northridge dropped football; led CU in receiving in '03, four-year NFL veteran
Tom Hubbard	FS	2001	2L	Defensive MVP of the 2004 Houston Bowl with two interceptions
Evan Judge	WR	2001	4L	Caught 69 balls for 903 yards to finish in top 20 in receiving yards
John Torp	Р	2001	3L	Finished second for the '05 ray Guy Award; set a school records with 205 punts, 65 inside the 20
Paul Creighton	TE	2002	4L	Also saw action at FB, he primarily was a
Greg Pace	SN	2002	4L	Took over all special team snapping chores early as a freshman and handled through senior year
Joel Klatt	QB	2003	3L	Former infielder in Padres organization went on to set 44 CU passing and total offense records
Cody Crawford	WR	2004	3L	Has cracked the school's all-time lists in catches and yards
Jeff Smart	ILB	2005	4L	Earned a scholarship 3 games into the 2007 season, first LB to do so under Cabral; second most tackles by a WO
Scotty McKnight	WR	2006	4L	First freshman WR to ever lead CU in receiving (43-488, 4 TD), finished first in career receptions and third in yards
Aric Goodman	PK	2008	3L	In his first season, he was awarded a scholarship after making the game-winning FG versus West Virginia
Jason Espinoza	WR	2008	3L	Suffered two breaks to his collarbone in '08, playing briefly in-between; co-first team WR in '09
Dustin Ebner	WR	2009	3L	Primarily on special teams until his senior year, when he became a regular in the rotation and caught his first TD pass
Keenan Stevens	С	2009	2L	Pressed into duty in the season opener due to injury, he soon became a fixture and started 10 games
Alex Wood	FB	2009	2L	Hybrid tight end/fullback worked exceptionally hard and became the first player from Steamboat to start in decades.
Scott Fernandez	TE	2010	2L	Ascended to the top of the depth chart his senior year ('13); first career catch was fifth longest (71 yards vs.UA).
Travis Sandersfeld	DB (N)	2010	4L	One of the CUs top perennial special teams performers, he emerged as the starting nickel back for 5 games in 2010
David Goldberg	DE	2011	3L	Coaches cited how hard he worked daily in practice and assumed a starting spot midway through his senior year
Darragh O'Neill	Р	2011	4L	Had more punts (74) than any other freshman at CU, with his 42.3 average second best by a frosh in the NCAA
Ryan Moeller	FS	2013	4L	Starred at Rifle HS in the middle of the Colorado Rockies, top special teams performer and had 14 UT in first start
Colin Johnson	Н	2015	1L	He earned the holder position in spring drills
T.J. Patterson	H (QB)	2016	1L	He earned the holder position in spring drills
J.T. Bale	SN	2016	3L	He earned the snapping job (long and short) in August camp
Josh Goldin	H (QB)	2018	1L	He joined the team after serving as a student equipment manager and handled the holding chores for 9 games
Brady Russell	TE	2018	1L	The nephew of CU's Butkus Award winning linebacker Matt ('16), he caught the coaches attention early.
Jack Shutack	OG	2019	1L	He transferred to CU from Rutgers and played sporadically until earning his first start at Washington State in 2019





#### **STAT SHOTS**

Here are some interesting statistical bullets about Colorado football:

- → 30+. In its history, Colorado is 328-29-1 when scoring 30 or more points (2-0 in 2020, 20-6 over the last five years), with records of 233-9 with 35-plus points and 217-7 with 36-plus, 199-5 with 38-plus and 112-2 with 43 or more tallies. The seven losses with 36 or more points came to Air Force (58-35 in 1968), Oklahoma (82-42 in 1980), Stanford (41-37 in 1993), Toledo (54-38 in 2009), Kansas (52-45 in 2010), Utah (42-35 in 2012), California (59-56 in 20T in 2014) and Arizona in 2017 (45-42). CU has played 1,267 games in its history, registering point totals of every number between 0 and 70 except 1 (duh!) and 68, and 75 and 109 above that mark.
- → 30 points / 3 TDs. CU has scored 30 or more points in 160 of its last 370 games, posting a 135-24-1 record; the Buffs have scored at least three touchdowns in 243 of these games dating to the start of 1989; in this time frame, CU is 30-109-2 when held to two or fewer touchdowns.
- The most common point total CU has scored in winning a game are 27 and 31 (34 times each), followed by 20 (32 times); in losing a game, it's 0 (91 times, but the bulk of those—63--were prior to the end of World War II); otherwise, it's 7 (56 times).
- Colorado is 125-127-3 in its last 255 league games: within this record is a 25-game span in which CU did not lose a conference game, the fourth longest streak all-time in the Big Eight (1958-1995). Colorado was 23-0-2 during that run.
  - → Colorado, however, is only **23-62** as a member of the Pac-12.
- → For years, the mark of a strong CU team was that the Buffaloes routinely averaged six or more yards on first down. Technically the last time the Buffs averaged six or more for a season was in 2001, their Big 12 Championship year (6.7; CU did average 5.98 per first down play in 2016). Colorado did it six times between 1989 and 1997, including a team record best of 7.2 in both 1989 and 1994.
  - ⇒ Since 1966, CU has averaged less than **4.3** just seven times (last in 2012) and less than 4.1 once—3.5 in 1979. In 2012, the Buffs averaged **4.25** yards on first down, the lowest since that 3.5 figure in 1979.
  - → In 2016, the Buffs had their best average on first down in years: CU averaged **5.98**, its best since 2001 (6.7).
  - → In 2019, the Buffs averaged **5.69** yards on **369** first down plays (gaining five or more on **165** of those).
  - → In **2020**, the Buffs are averaging **4.83** yards on **162** first down plays (though **122** of those have been rushing plays, with a **4.0** average).
- → Dating back to the fifth game of the 1999 season, an OT win over Missouri, the Buffs have 65 scores by return, or non-offensive scores, in the last 21 seasons (highs of eight in 1999 and 2002). Since the '95 opener and including postseason, CU has 84 scores by return in 309 games (77 regular season, seven bowl). The last one: an 81-yard punt return by Brenden Rice against Utab on Dec. 12, 2020).
- → 200/200. Colorado has accomplished the 200 "double-double," that is 200 yards both rushing and passing 55 times in the last 334 games, dating to 1993), having accomplished it 1 times under Dorrell (1-0). CU averaged over 200 in each for the season in 1993, 1994 and in 2001 (and threatened to do it in 2016). The Buffs are 53-8 since 1981 when they have reached the 200 plateaus in both and 61-11 overall. Prior to '93, CU accomplished the feat only 19 times in its first 929 games in its bistory.
- → **600+.** Colorado is **17-1** all-time in games when it has gained 600 or more yards on offense; the first and only loss was in 2014 when the Buffs had 630 in a 59-56 double overtime loss at California on Sept. 27, 2014. CU is **0-0** under Dorrell; the last two games with 600-plus were against Nicholls State in 2015 and Washington State in 2016.

- → **500+.** Colorado is **15-8** in games when it has gained 500 or more yards on offense since it joined the Pac-12 conference, **8-7** in Pac-12 games. All-time (since 1946 when records are available), the Buffs are **86-14** with at least 500 yards of total offense. CU is **1-0** under Dorrell.
- → Grass. Colorado is 103-106 in its last 209 games on grass, including a 67-63 mark at home (17-10 in the last 27 games at Folsom), dating back to the 1999 season when Folsom Field converted back to grass (CU is 23-14 on grass over the last four-plus seasons).
- → Artificial Turf. Colorado is 101-68-3 in its last 172 games on non-grass fields dating back to 1989, including a 66-51-3 mark in conference games. CU is 2-1 on the fake stuff under Karl Dorrell.
- ➡ First Quarter Dominance. Dating to the start of 2016 (54 games), Colorado has been fairly dominant in the first quarter: CU has outscored its opponents 378-282 with edges in total offense of 422 yards and plus-8 in TO margin.
- → Goal-to-Go Situations. Over the last seven seasons, the Buffs have scored in 140 out of 154 situations when it has been first-and-goal. This includes 112 touchdowns and 28 field goals, thus the TD percentage is 72.7 and the overall percentage is 90.9. The 14 non-scores: seven fourth down misses, four missed field goals (from 26, 28, 31 and 33 yards) and three turnovers.
- → No Turns or Sacks. Dating back to 1972, Colorado is 19-4 in games when not allowing a sack or committing a turnover (1-1 under Tucker, including his first game as coach, the 52-31 win over Colorado State). In these 23 games, the Buffs have outscored the opponent by 905-509 (only seven games decided by less than 17 points).
- → Turnover Free. Colorado has played 89 turnover-free games dating back to the 1946 season, owning a record of 58-27-4 in those games (2-1 in bowls). Under Dorrell, CU is 1-0.
- → Time Spent In The Lead. The Buffaloes held leads in 11 of 14 games in 2016 (two-score leads in 10 of those), and were ahead for a total of 457:20 on the season. That's the second-most by a hair in the 26 years CU has tracked the stat (CU led for 458:01 in 1996—a 12-game season including the bowl). In 2017 and 2018, CU held the edge up until both season finales, the opponent owning edges of 16:43 in 2017 and 12:32 in 2018. In 2019, CU led 34.7 percent of the time (250:05), but were over 100 minutes behind the opponent (350:52).
  - → In 2020, CU led for **199:44**, or 55 percent of the time.
- → The Buffs averaged **439.2** yards per game in 2016, in part thanks to a school record eight games in a row with **400** or more, with an average **284.6** yards through the air. Colorado has averaged 400 or more yards per game over the course of an entire season 16 times (last in 2017), with the school record of 495.3 set during the 1994 season. CU was averaging over 400 through 10 games in 2018 and through 11 in 2019 but finished just below both seasons.
  - → CU had six games in 2019 with 400 or more yards (high of 520).
  - → The Buffaloes have averaged over 300 yards passing in a season just once 303.5 in 1996, and came close the year before (297.2) and in 1992 (297.4); otherwise, CU has thrown for 250 or more per game just four times, including 2014 and 2016 (254.4).
- → CU rarely folds when the opponent is faced with a 3rd-and-20 or longer. Dating back to 1993, opponents are just 5-of-134 on 3rd-and-20 or more. The Buff defense have had streaks of 51 and 30 in this span (Stanford is the last team to convert one, in 2011; the opponent is now 0-of-25 since). The CU offense is 13-of-151 when it's faced with 3rd-and-20 plus in the same span (0-of-10 since last converting on a 3rd-&-27 in the '16 Alamo Bowl against Oklahoma State).
- → CU scored in 20 of 24 quarters in 2020 (32 of 48 in 2019) and in 121 of 168 quarters dating back to the start of the 2017 season).





TRENDS I 1985-PRESENT

Since 1985, when the Buffs returned to their traditional winning ways after six frustrating years from 1978-84, corresponding with coach **Bill McCartney** switching to the wishbone, Colorado is **232-197-4**; in these 432 games spanning the last 36 seasons, CU has posted the following records (including bowls):

137-42-2
66-13-0
129-19-1
90- 6-1
57- 2-1
51- 8-0
201-37-3
93-18-1
78-29-1
50-24-2
84- 3-0

<ul> <li>when holding opponent to 17 points or less</li> </ul>	132-19-1
<ul> <li>when holding opponent under 100 yards rushing</li> </ul>	113-18-1
<ul> <li>when holding opponent under 300 yards total offense</li> </ul>	107-21-1
♦ when scoring first	152-60-1
<ul> <li>when leading at halftime</li> </ul>	183-37-2
<ul> <li>when leading after three quarters</li> </ul>	190-27-3
<ul> <li>when scoring 30 or more points</li> </ul>	148-23-1
<ul> <li>when held to 13 points or less</li> </ul>	4-69-0
<ul> <li>with a 100-yard rusher and receiver</li> </ul>	35-10-0
<ul> <li>when not committing a turnover or allowing a sack</li> </ul>	19- 4-0
<ul> <li>when holding edge in 1st downs &amp; possession time</li> </ul>	134-39-2

TRENDS II ASSORTED TIMELINES

A look at some Colorado records in games over assorted periods of time:

Since Start of 1892 Season (or all-time):	
▶ with a 100-yard rusher and receiver	38-11
when scoring 43 or more points	126- 2
Since Start of 2001 Season:	
➤ when opponent has under 100 yards rushing (18-4 last 22)	47-17
when opponent scores 17 points or less (25 straight wins)	50- 5
when rushing for 250-plus yards (13-1 300-plus)	31- 2
→ with 500-plus yards total offense (3-1 with 600-plus)	28- 9

#### Since Start of 2013 Season:

➤ when rushing for 200-plus yards	20- 6
when rushing for 200-plus yards	20- 0
when rushing and passing for at least 200 yards	14- 5
when holding opponent under 300 yards total offense	17- 0
➤ with a 100-yard rusher	22- 8
▶ with a 100-yard rusher and receiver	12- 3
when leading at halftime	29-11
when scoring 30 or more points	27-12
when leading after three (3-40 trailing, 4-1 tied)	32- 6

#### **TURNOVER ANALYSIS / DORRELL ERA**

Most head coaches believe that when it comes to turnovers, they are one of the single most important factors in winning or losing ball games. Statistics usually back up the argument, thus we will chart the numbers under Karl Dorrell. A closer look:

	Turnovers	Turnovers		Scoring Off Tur	novers	
Dorrell Era	Committed	Forced	+/-	PF	PA	+/-
4 WINS	5	7	+ 2	21	10	+11
2 LOSSES	6	1	- 5	0	17	-17
6 GAMES	11	Q	. 3	21	27	- 6

#### **POST BYE WEEKS**

Colorado is **30-24** in games following a bye week in the post-World War II Era (or since 1946); after the Buffaloes joined the Big Seven Conference in 1948, CU stopped playing Denver in an annual Thanksgiving game that year and byes became much rarer. In fact, the Buffs had just five bye weeks between 1948 and 1984 (going 3-2; one was created in 1963 after the assassination of JFK). Since 1985, CU has had at least one bye in 32 of 35 seasons, with two weeks off 12 of those years (including 2019) and one season with three idle Saturdays (2001, due to the Sept. 11 terrorist attacks). CU is **26-21** in games following byes dating back to 1985, which includes a **4-6** mark as a member of the Pac-12 (losing to Arizona State in 2012, at Oregon State in 2013, at USC and Oregon in 2014, at Utah in 2017 and to Arizona in 2019; and wins over UCLA in 2016 and 2018, Washington in 2019 and San Diego State in 2020).

#### **TOUCHDOWNS ON FIRST CAREER TOUCH**

Four players in the last five years have scored a touchdown on their first career touch, with one still remaining on the roster: in 2018, **WR Daniel Arias** caught a 37-yard pass from QB Steven Montez to become the 16th known player to do so in CU history (he did so in his hometown, making it even more special). Not including those players whose first career interception were returned for scores *(see elsewhere in these notes)*, here's a list of known players in CU history that scored a TD the first time they touched the football:

Player	Date	Opponent	Score	How	Player	Date	Opponent	Score	How
Lamar Meyer	Sept. 18, 1954	DRAKE	W 61-0	26 pass from Frank Bernardi	James Kidd	Sept. 11, 1993	BAYLOR	W 45-21	25 pass from Vance Joseph
Gerry Leahy	Sept. 25, 1954	COLORADO ST.	W 46-0	8 pass from Homer Scott	Jeremy Bloom	Aug. 31, 2002	Colorado State	L 14-19	75 punt return
Leon Mavity	Sept. 30, 1961	OKLAHOMA ST.	W 24-0	60 punt return	DaVaughn Thornton	Nov. 6, 2010	at Kansas	L 45-52	12 pass from Cody Hawkins
Chuck Morris	Nov. 25, 1961	IOWA STATE	W 34-0	12 pass from Pat Young	Scott Fernandez	Nov. 10, 2012	at Arizona	L 31-56	71 pass from Connor Wood
Roger Wissmiller	Oct. 20, 1962	at Iowa State	L 19-57	2 pass from Frank Cesarek	Jay MacIntyre	Sept. 26, 2015	NICHOLLS STATE	W 48- 0	38 pass from Sefo Liufau
Larry Ferguson	Sept. 15, 1973	at Louisiana State	L 6-17	37 run	Kabion Ento	Sept. 10, 2016	IDAHO STATE	W 56- 7	69 pass from Steven Montez
Mike Kerin	Sept. 27, 1975	WICHITA STATE	W 52-0	32 pass from Jeff Austin	Laviska Shenault	Sept. 9, 2017	TEXAS STATE	W 37- 3	55 punt return
Craig Keenan	Sept. 25, 1982	WYOMING	L 10-24	1 run	Daniel Arias	Oct. 20, 2018	at Washington	L 13-27	27 pass from Steven Montez

#### **SOUTH PARK RALPHIE INTRO**

Most know that the creators of Comedy Central's popular *South Park* are University of Colorado alums: **Trey Parker**, **Matt Stone** and animator **Eric Stough**. Trey voices *Eric Cartman*; he teamed with Eric this summer to create a short (roughly 20 seconds) vignette that debuted during the countdown to kickoff prior to the 2014 Arizona State game. It's been a hit since, especially among the CU student section. Cartman is seen in his usual garb and he introduced Ralphie before the real buffalo led the Buffs on the field.







#### **2021 ANNIVERSARIES**

The annual listing of what happened years ago, or anniversaries of 5, 10 and 25-year increments:

- **1891** (*Nov. 26*) After going 0-4 in its first season of intercollegiate football the previous year, and dropping the first four games in '91, Colorado earns its first-ever win in the sport with a 24-4 win on the road against the Colorado Springs Athletic Association.
- 1896 Colorado records its first undefeated season with a 5-0-0 mark, outscoring the five opponents 161-6.
- 1901 After a one-year absence, Fred Folsom returns for his second of three stints as CU head coach, piloting the Buffs to a 5-1-1 mark.
- 1906 Colorado posts perhaps its weirdest record in its football history: 2-3-4, the four ties all of the scoreless variety. CU scored just 28 points but allowed only 32.
- **1911** The third of three 6-0 teams in a row while establishing the school's all-time winning streak of 21 games between 1908 and 1912. Colorado outscores the six opponents 88-5, allowing one field goal on defense and a safety for the only points.
- 1916 The first year of the post-Fred Folsom Era, as CU's legendary coach retired following the 1915 season; Bob Evans takes over but the Silver & Gold go 1-5-1.
- 1921 (Oct. 29) CU travels its furthest east for a football game, some 926 miles, but lose 35-0 at the University of Chicago, then a powerhouse in college football; the only longer trip at the time in program history was a 1915 game against Washington in Seattle, 999 miles from the CU campus. Trains took CU to both locales.
- 1926 CU opens the year with four straight home games, only done three times since (1937, 1943 and 1978 in all of which the first five were at Folsom Field).
- 1931 (Nov. 26) Colorado defeats Arizona in Tucson, 27-7, on Thanksgiving, the last time (and of three total) Thanksgiving Day games CU has played out of the state
- (Nov. 7) **Byron White** sets a then-school record by scoring 25 points (4 TD, 1 PAT) in a 31-7 win at Utah. White sets up his All-America season the following year by rushing for 643 yards with 1,339 all-purpose yards and 10 touchdowns.
- 1946 Jim Yeager reassumes head coaching position after serving in World War II for two years. An Oct. 12 win at Wyoming (20-0) was played in a blizzard.
- (Nov. 17) Colorado drills Nebraska in Lincoln, 36-14, in the program's first-ever televised game. **Bill Stern** (play-by-play) and **Ray Michael** (commentary) call the game, produced independently and aired regionally on NBC.
- (Nov. 4) After giving Oklahoma fits most of the decade, the Sooners roll into Boulder ranked No. 1 in the nation, CU's first-ever against the No. 1 team, and it appears the Buffaloes might finally break through. CU builds a 19-6 halftime lead, only to see OU rally with 21 second half points for a 27-19 win. The Buffs go on to finish 4-1-1 in the Big 7, earning the invitation to the Orange Bowl where CU beat Clemson, 27-21, for the first bowl win in school history.
- Colorado won its first Big 8 Conference championship, its first league title since 1942 (when it shared the Mountain States crown). The two biggest wins were a 20-19 win over Kansas (after trailing 19-0 early in the fourth quarter), and a 7-6 win over No. 10 Missouri. A 7-0 win at Nebraska remains to this day one of the school's all-time defensive gems: the Buffs held Nebraska to 31 total yards and zero first downs. CU reached No. 6 in the polls but lost to No. 4 LSU in the Orange Bowl, 25-7. Joe Romig is named an All-American for the second straight year and earns the Rhodes Scholarship.
- 1966 Colorado finished second in the Big 8 Conference race with a 5-2 mark (7-3 overall), the two league setbacks by a combined three points, 11-10 at Oklahoma State and 21-19 against Nebraska. After losing 24-3 to open the season at No. 20 Miami, the Buffaloes bounce back and win at No. 10 Baylor, 13-7, in a game where CU was on a mission to win after its black players were subject to racist taunts, including on a pregame radio show piped into the team lockerroom.
- 1971 Artificial surfacing makes its debut in Boulder on Sept. 18 versus Wyoming, as an AstroTurf carpet blanketed Folsom Field; fittingly, it snowed two feet that day and likely prevented cancellation of the game. CU's stunning road upsets of No. 9 Louisiana State and No. 6 Ohio State paved the way for a 10-2 season, as the Big 8 owned the top three spots in the final Associated Press poll after the bowls. With Nebraska (#1), Oklahoma (#2) and Colorado (#3), it was the first and to date only time in history one conference has occupied all top three positions at the end of the year. Charlie Davis rushes for a then-record 1,386 yards for the season, including a still-record 342 against Oklahoma State on Nov. 13, while Cliff Branch returns an NCAA record four punts for touchdowns. CU caps its first 10-win season with a 29-17 win over No. 15 Houston in the Astro-Bluebonnet Bowl.
- 1976 Colorado won its second Big 8 Conference title with a 5-2 league record; the Buffs were tied with Oklahoma and Oklahoma State, but CU earned the title via tiebreaker by virtue of its wins over the Sooners (42-31) and Cowboys (20-10). Nine players off the '76 team would be selected in the following spring's NFL Draft, including five in the second round in an 18-pick span between Nos. 35 and 52.
- 1981 The Buffs were 3-8, winning their season opener (45-27 over Texas Tech), homecoming (11-10 over Oklahoma State) and season finale (24-21 against Kansas State). Coach Chuck Fairbanks would resign the following June 1 to take a similar job with the New Jersey Generals of the fledgling USFL.
- 1986 Fresh off a season where CU won the NCAA Most Improved Team Award (+5½ games over a 1-10 record in 1984), the Buffaloes open up a disappointing 0-4, the last three of those losses by a combined eight points. CU rallies to win its next five, including a 20-10 win over No. 3 Nebraska which many refer to as the "Turning Point" in the Coach Bill McCartney Era. That run set up a battle for first place in the Big 8 and the Orange Bowl berth that went with it against Oklahoma on Nov. 15. But the Sooners end the dream with a 28-0 win in Boulder, in a game where OU did not attempt a single pass.
- 1991 Colorado ties for a third straight Big 8 title with a 6-0-1 mark, as a Nov. 2 tie with Nebraska (19-19) ends a 19-game winning streak in conference play, dating back to the '88 finale. Lamont Warren rushes for 830 yards, to this day a single-season best by a CU freshman, and in one of the most daring personnel moves since the days of platoon football, coach Bill McCartney plays his starting quarterback, senior Darian Hagan, as the team's top punt returner so he can better showcase his talents for professional football.
- 1996 A 33-21 win over Washington gives CU a 10-2 record, its third consecutive 10-win season for the first time in school history. It was also the inaugural season of the Big 12 Conference, and Colorado won its first league game, 24-10, at Texas A&M in a game where the Buffs had the quickest score from scrimmage in their history: after Ryan Sutter recovered an A&M fumble on the opening kickoff, Rae Carruth scored on a 28-yard end around just 13 seconds into the game. Koy Detmer set a school record with 3,156 passing yards, and the 20-4 start over his first two seasons as a college coach by Rick Neuheisel ranks as one of the top 5 all-time in NCAA history,
- A Sept. 15 game at Washington State was cancelled due to the Sept. 11 terrorist attacks on the east coast. CU plays in its first Big 12 Championship game and wins the title with a 39-37 win over Texas in basically a road win at Irving; a 62-36 win over Nebraska the previous week gave the Buffs their first North Division title, as Chris Brown rushed for 198 yards and a school-record six touchdowns. Daniel Graham wins the John Mackey Award as the nation's top tight end, and is named the school's sixth unanimous All-American. No. 2 Colorado plays in its first (and only) BCS game, but loses to No. 3 Oregon 38-16 in the Fiesta Bowl.
- **2006 Dan Hawkins** named 23rd full-time head coach at Colorado; **PK Mason Crosby** repeated as first-team All-American, as he was the first placekicker at CU to earn the honor even one time.
- 2011 Colorado officially becomes a member of the Pac-12 Conference, joining along with Utah what was previously known as the Pacific-10; both became members on July 1, 2011. Jon Embree named the 24th head coach in CU football history. The Buffaloes win league titles in men's and women's cross country and claim the postseason men's basketball championship by winning four games in as many days.
- 2016 Colorado pulls off the last-to-first accomplishment in winning its first Pac-12 South Division title with an 8-1 record, though losing the league's title game to Washington. The Buffs rise as high as No. 8 in the College Football Playoff standings and earn their first bowl bid (Alamo Bowl opposite Oklahoma State) in nine years. CU defeats Arizona State, Oregon, Stanford and UCLA for the first time as members of the Pac-12.





#### FIVE CU GAMES IN ESPN'S TOP 150 ALL-TIME

ESPN compiled all kinds of top lists commemorating the 150th anniversary of college football in 2019, and came out with its listing of the top 150 games. Five Buffalo games made the list (all wins); while we might not necessarily agree as in our opinion, the "Fifth Down" game could have been bumped for the 62-36 win over Nebraska in 2001, or the 21-21 tie with Oklahoma in 1952 (the Sooners' only blemish in Big 7 play). Five out 150 is not too bad; those games:

No. 21	Ann Arbor	Sept. 24, 1994	#7 Colorado 27, #4 Michigan 26
No. 64	Miami	Jan. 1, 1991	#1 Colorado 10, #5 Notre Dame 9 (Orange Bowl)
No. 87	Columbia	Oct. 6, 1990	#2 Colorado 33, Missouri 31
No 123	Irving	Dec. 1, 2001	#9 Colorado 39, #3 Texas 37 (Big 12 Championship)
No. 130	Boulder	Nov. 4, 1989	#2 Colorado 27. #3 Nebraska 21

Number one on the list? The true game of the century, Nov. 25, 1971, #1 Nebraska 35, #2 Oklahoma 31 in Norman, Okla.

#### AND OF THE TOP 150 COACHES ... CU had two on their list:

#### No. 87 Fred Folsom 107-28-6 (Colorado: 1895-1902 and 1908-15; 78-23-2, Dartmouth: 1903-06; 29-5-4)

Folsom enjoyed four unbeaten seasons at Colorado, including three straight from 1909-11, part of a 21-game winning streak over five seasons. That was his second tenure with the Buffs; Folsom retired from coaching in 1915 at age 42, but he continued at his chief job on the Boulder campus: He taught at the law school until 1943.

#### No. 144 Bill McCartney 93-55-2 (all at Colorado, 1982-94)

McCartney won seven games in his first three years at Colorado and never had a losing season again. The all-time leader in wins at the school, he won three conference championships, won the school's only national championship (in 1990) and played for the national championship in 1989. McCartney coached 1994 Heisman Trophy winner Rashaan Salaam and was inducted into the College Football Hall of Fame in 2013.

AND OF THE TOP 150 PLAYERS ... Just one Buffalo, surprisingly (was hoping for two or three (e.g. QB Darian Hagan, TB Rashaan Salaam):

#### No. 116 Byron "Whizzer" White (RB, Colorado, 1935-37; Rushing yards: 1,864 | Total offense: 2,538 yards | Touchdowns: 24)

White excelled on the field and in the classroom at Colorado. In 1937, the Heisman runner-up led the nation in four major statistical categories: scoring, rushing, total offense and all-purpose yards. White's record-setting 246 all-purpose yards per game stood until Barry Sanders broke the mark in 1988. White was a Phi Beta Kappa scholar and first in his class at Colorado (180 hours of A, six of B). He became a Rhodes Scholar and was No. 1 in his class at Yale. White won two Bronze Stars in Pacific combat in World War II and in 1962, President John F. Kennedy appointed him to the U.S. Supreme Court, the youngest man at the time (44 years old) to be named to the nation's highest court (approved by a voice vote).

#### **BUFFS ON ESPN'S GAMEDAY**

Colorado has hosted ESPN's College GameDay three times (Sept. 23, 1995 vs. Texas A&M, Oct. 28, 1995 vs. Nebraska, Sept. 14, 1996 vs. Michigan); the Buffs have been the visiting team on three occasions as well (Oct. 29, 1994 at Nebraska, Sept. 30, 1995 at Oklahoma, Sept. 13, 1997 at Michigan).

#### TRUE FRESHMAN O-LINE STARTERS

It's pretty rare when a true freshman starts on the offensive line; in fact, in Colorado history current sophomore **OT Frank Fillip** became just the 12th player to do so when he started for the first time against Oregon State. Those dozen players have combined to make a total of 51 starts; no true freshman has started the entire season on the O-line. As the late great Keith Jackson would say, here's a list of CU's "big uglies" who have started games on the line (total number of starts in last column):

Player	Pos.	First Start	Opponent	Total	<u>Player</u>	Pos.	First Start	Opponent	Total
Leon White	OG	Nov. 10, 1973	at Kansas	3	Kai Maiva	OG	Sept. 29, 2007	OKLAHOMA	8
Guy Thurston	OG	Nov. 10, 1979	OKLAHOMA STATE	3	Ryan Miller	OT	Oct. 13, 2007	at Kansas	6
Eric Coyle	OG	, Oct. 30, 1982	OKLAHOMA	4	Max Tuioti-Mariner	OG	Sept. 6, 2008	EASTERN WASHINGTON	2
Clint Moore	OG	Sept. 7, 1991	*WYOMING	3	Alex Lewis	OT	Sept. 17, 2011	Colorado State (Denver)	1^
Dolyn Jackson	OG	Sept. 21, 1991	MINNESOTA	8	Frank Fillip	OT	Oct. 27, 2018	OREGON STATE	2
Marwan Hage	OG	Oct. 21, 2000	at Kansas	2	(*—season opener;	, ^—st	arted two other gar	mes at tight end)	
Brian Daniels	OG	Sept. 20, 2003	at Florida State	9	,		_	- ,	

#### **COLD WEATHER GAMES**

With the 2020 season commencing on Nov. 7 and seven games on the revised schedule, chances were the Buffaloes would play in at least one game that would crack the school's coldest list in its history. And that's exactly what happened, as the Dec. 12 home game against Utah saw a 23 degree temperature at kickoff (which was the same temp at game's end), with a wind chill of 19 degrees. It snowed all day into the night on Friday, subsiding in the wee hours. Here's a list of a sub-30 degree weather at kickoff in CU annals (the Buffs are 14-9-1 all-time, including a 12-3-1 mark at home, when the thermometer doesn't crack 30):

COLORADO'S COLDEST GAMES (*—night game)										
Date	Opponent	Result	Temperature (WC)/Conditions	Date	Opponent	Result	Temperature (WC)/Conditions			
Nov. 11, 1911	COLORADO A&M	W 31- 0	7 (-1) / snow flurries	Nov. 23, 2007	NEBRASKA	W 65-51	<b>24</b> (13) / cloudy			
Nov. 21, 1931	COLORADO COLLEGE	W 17- 7	<b>10</b> (7) / light snow	Nov. 15, 1997	at Kansas State	L 20-37	25 ( 6) / cloudy & windy			
Nov. 2, 1991	*NEBRASKA	T 19-19	<b>12</b> (-8) / cloudy	Nov. 28, 2015	at Utah	L 14-20	<b>26</b> (21) / snow flurries			
Nov. 23, 1918	at Denver	L 0-6	<b>15</b> (15) / cloudy	Nov. 7, 1936	UTAH	W 31- 7	<b>27</b> (23) / cloudy			
Nov. 16, 1996	*KANSAS STATE	W 12- 0	<b>16</b> (-3) / snow flurries	Nov. 7, 1936	UTAH	W 31-7	<b>27</b> (23) / cloudy			
Nov. 23, 1991	at Iowa State	W 17-14	17 (-8) / blizzard conditions	Nov. 22, 1958	at Utah	W 7- 0	28 (11) / snowy & windy			
Nov. 2, 1935	COLORADO COLLEGE	W 23- 0	<b>18</b> (14) / cloudy	Nov. 13, 1976	KANSAS	W 40-17	28 (19) / overcast, light fog			
Nov. 14, 1959	at Nebraska	L 12-14	<b>19</b> (-1) / cloudy & windy	Nov. 30, 2019	*at Utah	L 15-45	<b>28</b> (23) / partly cloudy			
Nov. 11, 2000	IOWA STATE	L 27-35	19 (2) / snowfall throughout	Nov. 23, 2013	SOUTHERN CAL	L 29-47	<b>29</b> (29) / partly cloudy			
Dec. 12, 2020	UTAH	L 21-38	23 (19) / cloudy, snow on field	(four others at 2	29 degrees: Mines 191	9 (W), UNC 192	6 (W), CC 1929 (W) & 1931 (W)			
Nov 23, 1985	KANSAS STATE	W 30- 0	24 (13) / sunny & windy							





#### **COLORADO BY THE NUMBERS ALL-TIME HISTORIC**

- **7-9** Colorado's record in overtime games (**1-1** in 2019);
  - **9** The number of Buffaloes enshrined in the College Football Hall of Fame (eight players: Byron White, Joe Romig, Dick Anderson, Bobby Anderson, Alfred Williams, John Wooten, Herb Orvis, Michael Westbrook); and one coach: Bill McCartney).
- **16** The number of career interceptions by CU's all-time leader, **S John Stearns** (1970-72).
- **19-4** Colorado's record in games since 1972 when not committing a turnover or allowing a quarterback sack (**1-1** in 2019).
- 26 All-time CU conference titles (tied for 10th nationally: OU 49, NU 46, Michigan 42, Ohio St. 38, USC 37, Tulsa 35, Alabama 31, Texas 30, Fresno St. 28, UU 26)
- 29 The number of national championships CU has won in its athletic history: 20 skiing, 8 cross country (5 men's/3 women's), 1 football.
- **30** The number of tackles by **LB Jeff Geiser** against Kansas State on Nov. 24, 1973, CU's single game record (5 solo, 25 assists).
- **30** The number of states CU has played a football game in with the most recent addition of Massachusetts in 2014.
- **35** The number of career quarterback sacks by CU's all-time leader, **OLB Alfred Williams** (1987-90).
- **36-1-1** Colorado's all-time record when rushing for 300-plus yards in a game (last: **407** at Arizona in 2020).
- **38-11** Colorado's record in games in its history when it has had a 100-yard rusher and a 100-yard receiver in the same game.
- **42-30** Colorado's all-time record in games decided by one (27-17) or two (15-13) points.
  - 54 The number of all-time players who have rushed for 1,000 or more yards in a CU uniform (seventh in the NCAA).
  - **60** The length of the school record field goal **PK Mason Crosby** made against Iowa State in 2004.
- **62-36** The final score of CU's 2001 win over BCS No. 1 Nebraska, which earned the Buffs the Big 12 North title.
- **68-24** Colorado's record in games against unranked teams in the month of November, dating back to 1985.
  - 64 The length of the pass from QB Kordell Stewart to WR Michael Westbrook (via WR Blake Anderson tip), known as "The Catch" at Michigan.
  - **67** The length of **TB Charlie Davis**' TD run against Oklahoma State on Nov. 13, 1971, one that put him over the 1,000-yard mark for the season.
  - **67** The length of **TB Rashaan Salaam's** TD run against Iowa State on Nov. 19, 1994, one that put him over the 2,000-yard mark for the season.
  - 70 The number of wins Colorado has over teams ranked in the Associated Press weekly polls (23rd most all-time; 47 since 1989, 20th most).
  - 72 The number of yards that 64-yard pass was in the air, thrown from the CU 32 to four yards deep in the end zone to rally CU to a 27-26 win.
- **76.2** The conversion rate by the Buffaloes on 3rd-&-1 since 1984 (**562** of **738**; highlighted by 30-of-30 in 1989).
- **78-15-4** Colorado's record in games from 1989-96, the nation's fourth best overall record in the nation during that time frame.
  - **93** The number of wins by Bill McCartney, CU's all-time winningest coach (93-55-5, 1982-94).
- **198, 6** The number of rushing yards and touchdowns, respectively, by **TB Chris Brown** against Nebraska on Nov. 23, 2001 in CU's 62-36 win.
- **237-9** Colorado's all-time record in games when it has scored 35 or more points (**328-29-1** with 30 or more points, with **125-2** with 43 or more).
  - 242 The number of consecutive games Colorado scored in between 1988 and 2008, the ninth-longest all-time in Division I football.
- **245** The number of players from CU who have played in the National Football League, a top 20 figure nationally.
- 284 The number of receiving yards by WR Paul Richardson (vs. California, Sept. 10, 2011), breaking the old mark of 222 first set by WR Walter Stanley (vs. Texas Tech. Sept. 12, 1981) and then matched by WR Rae Carruth (at Missouri, Nov. 2, 1996).
- 294 The number of career receptions by CU's all-time reception leader, WR Nelson Spruce (2012-15).
- 294 The number of national or regional regular season games CU has had on television since 1990, one of the top 10 figures in the nation.
- 305 The number of times Colorado has been ranked in the Associated Press weekly poll (26th most all-time).
- **307** The number of career points by CU's all-time scoring leader, **PK Mason Crosby** (2003-06).
- **320** The number of wins Colorado has at Folsom Field since it opened on Oct. 1, 1924 (**508** games: **320-178-10**).
- **342** The number of rushing yards by **TB Charlie Davis** against Oklahoma State on Nov. 13, 1971, CU's single-game rushing record.
- **362** The number of all-purpose yards by **TB Rashaan Salaam** at Texas on Oct. 1, 1994, CU's single-game record (317 rushing, 45 receiving).
- **409** The number of home wins Colorado has in its history (combined between campus fields, Gamble Field and Folsom Field).
- 465 The number of passing yards by QB Mike Moschetti against San Jose State on Sept. 11, 1999, CU's single-game passing record.
- **486** The number of games announcer **Larry Zimmer** called on the radio for the Buffaloes, the most by anyone in CU history (retired after 2015).
- **493** The number of career tackles by CU's all-time leading tackler, **ILB Barry Remington** (1982-86).
- 533 The number of passing yards against Northeast Louisiana on Sept. 16, 1995, CU's single-game record.
- **551** The number of rushing yards at Arizona on Oct. 11, 1958, CU's single-game record.
- **714** The number of wins Colorado has in its history (26th most all-time).
- 767 The number of yards of total offense against San Jose State on Sept. 11, 1999, CU's single-game record.
- **1,149** The number of receiving yards by **WR Charles Johnson** in 1992, CU's single-season record.
- **1,267** The number of games Colorado has played in its history (131 seasons of intercollegiate football).
- **2,055** The number of rushing yards **TB Rashaan Salaam** had in 1994 (the fourth at the time with a 2,000-yard season), on his way to the Heisman.
- **3,156** The number of passing yards by **QB Koy Detmer** in 1996, CU's single-season record.
- **3,347** The number of career yards by CU's all-time receiving leader, **WR Nelson Spruce** (2012-15).
- **3,940** The number of career yards by CU's all-time rushing leader, **TB Eric Bieniemy** (1987-90).
- **5,345** The elevation in feet of CU's Folsom Field (field level), the third highest stadium elevation in the FBS (behind Wyoming and Air Force).
- **9,649** The number of career passing yards by CU's all-time passing leader, **QB Steven Montez** (2016-19).
- **10,609** The number of career yards by CU's all-time total offense leader, **QB Steven Montez** (2016-19).

#### **MONTHLY TAB**

Colorado is **71-41** in its last **112** September games, a pretty decent record considering the quality of non-conference schedule CU almost annually plays. The Buffs are **59-63-2** in their last **124** October games dating back to 1989. CU is **75-61-1** in its last **137** November games (**69-45** against all-comers aside from Nebraska, going 6-16-1 against NU in turkey month, and **68-24** against unranked teams since 1985. The Buffs are **13-20** all-time in the month of December (**5-8** in regular season games) and aree **4-3-1** in August games in its history.





#### 300+AT FOLSOM

Colorado is **320-179-10** in 97 seasons playing its home games at Folsom Field (**509** in all). The first game at Folsom was Oct. 11, 1924 (*then known as Colorado Stadium, built at a cost of \$75,000*). Previously, CU was **61-14-6** at Gamble Field and **28-8** on other grass areas of campus; the Buffs are **409-201-16** all-time at home. The 2016 season marked CU's first winning one at home in six years, as the Buffaloes went **6-0**; Colorado's last winning record at home had been in 2010 (with a 4-2 mark); it was CU's first undefeated season at home since 1994, when the Buffs went 6-0 in the late Rashaan Salaam's Heisman Trophy winning year. Over the 2011-12 seasons, CU was just 1-10 in Boulder before going 3-3 in Folsom in Mike MacIntyre's first season; the Buffs pulled even at home under "Mac" with the 6-0 mark in 2016 and finished **18-17** at Folsom in his tenure. CU is **2-1** at home under Karl Dorrell.

#### **RANKED "UNDEFEATEDS" FALL AT FOLSOM**

Eleven ranked, undefeated teams have lost their "0" in the loss column at Folsom Field since 1989. The last was Kansas in 2009, as the Jayhawks (5-0) hit town ranked No. 17 and lost 34-30. In 2007, Oklahoma (4-0) rolled in ranked No. 3 and left with a 27-24 setback; in 2002, Kansas State came to Boulder ranked No. 13 at 4-0 and lost, 35-31. Two bit the dust in 2001: Nebraska (11-0, No. 1 in the BCS and No. 2 in the polls) fell 62-36 game to the Buffs, as did Texas A & M (5-0, No. 20), 31-21. In 1998, No. 22 Texas Tech (6-0) lost 19-17; in 1995, No.3 Texas A&M (2-0) lost, 29-21; in 1994, No. 10 Wisconsin (2-0) was crushed, 55-17; and in 1990, No. 12 Washington (3-0) left a 20-14 loser. In 1989, No. 10 Illinois (2-0) lost 38-7 and No. 3 Nebraska (8-0) fell, 27-21. (Not included is a 43-10 win over No. 23-FCS Charleston Southern in 2013, which came to Boulder with a 7-0 mark.)

#### THE PRIMO TWENTY-FOUR

Colorado is one of just 24 schools in I-A/FBS history to be able to make the claim of winning (or sharing) a national championship and also having a Heisman Trophy winner. The criteria for national championship consideration included those crowned by the *Associated Press*, the coaches, the BCS and the CFP; 30 total schools at one point in the past have been able to claim the throne. This prestigious short list (Alabama is the latest to join, doing so in 2009):

School	National Championships	<b>Heisman Trophies</b>	School	National Championships	Heisman Trophies
Alabama	1961-64-65-73-78-79-92-09-11-12-15-17-20	2009-15-20	Nebraska	1970-71-94-95-97	1972-83-2001
Army	1944-45	1945-46-58	Notre Dame	1943-46-47-49-66-73-77-88	1943-47-49-53-56-64-87
Auburn	1957-2010	1971-85-2010	Ohio State	1942-54-57-68-2002	1944-50-55-74-75-95-2006
Brigham Young	1984	1990	Oklahoma	1950-55-56-74-75-85-2000	1952-69-78-2003-08-17-18
Colorado	1990	1994	Penn State	1982-86	1973
Florida	1996-2006-08	1966-96-2007	Pittsburgh	1937-76	1976
Florida State	1993-99-2013	1993-2000-13	Syracuse	1959	1961
Georgia	1980	1942-82	Texas	1963-69-70-2005	1977-98
Louisiana State	1958-2003-19	1959-2019	Texas A& M	1939	1957-2012
Miami, Fla.	1983-87-89-91-2001	1986-92	TCU	1938	1938
Michigan	1948-97	1940-91-97	UCLA	1954	1967
Minnesota	1936-40-60	1941	USC	1962-67-72-74-78-2003-04	1965-68-79-81-2002-04-05

Schools with national championships and no Heisman winner are Michigan State (2), Tennessee (2) and Clemson, Georgia Tech, Maryland and Washington (all 1).

#### THE BUFFS & COLLEGE FOOTBALL HARDWARE

Colorado is in an elite group when it comes to claiming college football's prestigious trophies dating back to the 1990 season. A proliferation of awards has emerged since the late 1980s, and the Buffs are near the top of the list when it comes to collecting these statues. CU has had eight different players win 10 trophies over the last the 21 seasons (1990-2020), tied for the 16th most nationally when it comes to trophies (and tied for 15th as well in the number of *different* players who have been honored). The below postseason "hardware" count includes the Heisman Trophy and the Lombardi, Maxwell, Walter Camp, Butkus, Thorpe, O'Brien, Unitas, Groza, Biletnikoff, Doak Walker, Nagurski, Bednarik, Mackey, Tatupu (defunct), Ray Guy, Rimington, Lott, Hendricks, Hornung, Mayo/Comeback, Bullsworth (on-field player awards only—for example, if the Draddy/Campbell was included, CU would have one more on each list; so players only, no coaches, no "fad" awards around for a year or two, and no Disney Spirit, Orange Bowl Courage, etc. awards). The list of schools that have had winners between 1990 and 2020 (players only):

School	Players Tro	-	School	Plavers Tro	mblee	School	Plavers Tro	nhina	ı School Pla	vers Tro	nbloo	School	Plavers Trop	hiaa
		pnies		Players Iro	-		Players iro	pilles		iyers iro	<u>pines</u>		Players Trop	mes
Alabama	27	41	COLORADO	8	10	Texas Tech	5	5	Memphis	3	3	Colorado State	1	1
Oklahoma	16	27	Clemson	8	10	Utah	5	5	Washington State	3	3	East Carolina	1	1
Ohio State	15	26	Stanford	7	10	Washington	4	5	Louisiana Tech	2	3	Florida Atlantic	1	1
Texas	12	23	UCLA	8	9	Arizona State	3	5	Maryland	2	3	Fresno State	1	1
Florida State	12	22	Arizona	6	9	Baylor	3	5	Virginia Tech	2	3	Georgia Southern	1 1	1
Louisiana State	11	19	Oregon	5	9	Tennessee	3	5	Tulsa	1	3	Hawai'i	1	1
Miami, Fla.	10	18	Texas A&M	7	8	Brigham Young	2	5	California	2	2	Houston	1	1
Michigan	10	18	Auburn	5	8	Northwestern	2	5	Missouri	2	2	Kent State	1	1
Penn State	10	18	Louisville	5	8	Kansas State	4	4	Tulane	2	2	Marshall	1	1
Wisconsin	13	16	Pittsburgh	4	8	Michigan State	4	4	Virginia	2	2	Mississippi State	1	1
Florida	9	16	Kentucky	5	7	Oregon State	4	4	Wake Forest	2	2	Rutgers	1	1
Notre Dame	9	16	Oklahoma State	6	6	Purdue	4	4	West Virginia	2	2	South Carolina	1	1
Nebraska	9	14	TCU	5	6	Minnesota	3	4	North Carolina	1	2	Southern Miss	1	1
USC	8	13	Arkansas	4	6	Mississippi	3	4	Temple	1	2	Syracuse	1	1
Georgia	8	11	Boston College	3	6	N.C. State	3	4	Cincinnati	1	1	Wyoming	1	1
lowa	10	10	Georgia Tech	5	5	Illinois	3	3	Coastal Carolina	1	1			

#### **ALL-TIME CONSENSUS ALL-AMERICANS**

Through 2020, Colorado is tied for 21st all-time with **31** consensus All-America selections, the fourth-most among Pac-12 schools (per NCAA guidelines: players need to be named first-team on at least two of the five organizations the NCAA recognizes: AFCA, AP, FWAA, Walter Camp and *The Sporting News*). The top 25: Notre Dame 105, Ohio State 87, Michigan 83, Oklahoma 81, USC 82, Alabama 80, Texas 61, Nebraska 54, Pittsburgh 53, Florida State 45, Penn State 42, UCLA 41, Tennessee 40, Army 37, Stanford 37, Miami-Fla. 36, LSU 35, Georgia 33, Minnesota 33, Florida 32, **Colorado 31**, Michigan State 31, Auburn 30, Texas A&M 31, California 29, Wisconsin 29 (rest of Pac-12: 32. Washington 23; 37. Arizona State 18; 39. Arizona 16; 56. Oregon State, Utah, Washington State 8; 60. Oregon 7).





#### 2021 PAC-12 SCHEDULES & RESULTS

#### N. COLORADO (0-0) 3 at Colorado S 11 at Houston Baptist S 18 LAMAR S 25 • NORTHERN ARIZONA 0 2 • at Montana State 0 9 ● EASTERN WASHINGTON 0 16 • at UC Davis 0 23 • at Southern Utah 0 30 • SACRAMENTO STATE N 6 • MONTANA N 13 • at Weber State

Ū	EΧ	AS A&M (0-0)
S	4	KENT STATE
S	11	Colorado (in Denver)
S	18	NEW MEXICO
S	25	☐ Arkansas (at Arlington)
0	2	☐ MISSISSIPPI STATE
0	9	□ ALABAMA
0	16	☐ at Missouri
0	23	☐ SOUTH CAROLINA
N	6	☐ AUBURN
N	13	☐ at Mississinni

N 27	☐ at Louisiana State
MIN	INESOTA (0-0)

N 20 PRAIRIE VIEW A&M

MIIN	INESOTA (0-0)
S 2	❖ OHIO STATE
S 11	MIAMI-OHIO
S 18	at Colorado
S 25	BOWLING GREEN
0 2	at Purdue
0 16	❖ NEBRASKA
0 23	MARYLAND
0 30	at Northwestern
N 6	❖ ILLINOIS
N 13	at Iowa
N 20	at Indiana
N 27	❖ WISCONSIN

#### ARIZONA STATE (0-0) S 2 SOUTHERN UTAH S 11 NEVADA-LAS VEGAS S 18 at Brigham Young S 25 ◆ COLORADO 0 2 ◆ at UCLA 0 8 ◆ STANFORD 0 16 • at Utah 0 30 ◆ WASHINGTON STATE N 6 ◆ SOUTHERN CALIFORNIA N 13 ◆ at Washington N 20 ◆ at Oregon State N 27 ◆ ARIZONA

SO	JTHERN CAL (0-0)
S 4	SAN JOSE STATE
S 11	◆ STANFORD
S 18	<ul> <li>at Washington State</li> </ul>
S 25	◆ OREGON STATE
0 2	◆ at Colorado
0 9	◆ UTAH
0 23	at Notre Dame
0 30	◆ ARIZONA
N 6	◆ at Arizona State
N 13	◆ at California

N 20	◆ UCLA
N 27	BRIGHAM YOUNG
ARI	ZONA (0-0)
S 4	Brigham Young (at Las Vegas)
S 11	SAN DIEGO STATE
S 18	NORTHERN ARIZONA
S 25	◆ at Oregon
0 9	◆ UCLA
0 16	◆ at Colorado
0 23	◆ WASHINGTON

0 30	◆ at Southern California	a	
N 6	◆ CALIFORNIA		
N 13	◆ UTAH		
N 19	◆ at Washington State		
N 27	◆ at Arizona State		
		_	

#### CALIFORNIA (0-0) 4 NEVADA S 11 at TCU S 18 SACRAMENTO STATE S 25 ◆ WASHINGTON 0 2 ◆ at Washington St. 0 15 ◆ at Oregon 0 23 ◆ COLORADO 0 30 ◆ OREGON STATE N 6 ◆ ARIZONA N 13 ◆ at Southern California

0	R	EGON (0-0)	
S	4	FRESNO STATE	
S	11	at Ohio State	
S	18	STONY BROOK	
S	25	◆ ARIZONA	
0	2	◆ at Stanford	
0	15	◆ CALIFORNIA	
0	23	◆ at UCLA	
0	30	◆ COLORADO	
	0	A at Marchinesters	

N 20 ◆ at Stanford

N 27 ◆ UCLA

U	15	◆ CALIFORNIA
0	23	◆ at UCLA
0	30	◆ COLORADO
N	6	<ul><li>at Washington</li></ul>
N	13	◆ WASHINGTON STATE
N	20	◆ at Utah
N	27	◆ OREGON STATE

ORE	EGON STATE (0-0)
S 4	at Purdue
S 11	HAWAI'I
S 18	IDAH0
S 25	<ul> <li>at Southern California</li> </ul>
0 2	◆ WASHINGTON
0 9	<ul> <li>at Washington State</li> </ul>
0 23	◆ UTAH
0 30	<ul><li>at California</li></ul>
N 6	◆ at Colorado
N 13	◆ STANFORD
N 20	◆ ARIZONA STATE
N 27	◆ at Oregon

UCL	-A (1-0)	
44	HAWAI'I	10
S 4	LOUISIANA STATE	
S 18	FRESNO STATE	
S 25	<ul><li>at Stanford</li></ul>	
0 2	ARIZONA STATE	
0 9	◆ at Arizona	
0 16	<ul><li>at Washington</li></ul>	
0 23	◆ OREGON	
0 30	◆ at Utah	
N 13	◆ COLORADO	
N 20	◆ at Southern California	
N 27	◆ CALIFORNIA	
WA:	SHINGTON (0-0)	
S 4	MONTANA	

W	A	SHINGTON (0-0)
S	4	MONTANA
S	11	at Michigan
S	18	ARKANSAS STATE
S	25	◆ CALIFORNIA
0	2	◆ at Oregon State
0	16	◆ UCLA
0	22	◆ at Arizona
0	30	<ul><li>at Stanford</li></ul>
N	6	◆ OREGON
N	13	◆ ARIZONA STATE
N	20	◆ at Colorado
N	26	◆ WASHINGTON STATE

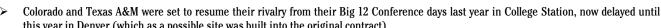
N 26	◆ WASHINGTON STATE
UTA	ιΗ (0-0)
S 2	WEBER STATE
S 11	at Brigham Young
S 18	at San Diego State
S 25	◆ WASHINGTON STATE
0 9	<ul> <li>at Southern California</li> </ul>
0 16	◆ ARIZONA STATE
0 23	◆ at Oregon State
0 30	◆ UCLA
N 5	<ul><li>at Stanford</li></ul>
N 13	◆ at Arizona
N 20	◆ OREGON

N 26 ◆ COLORADO

KEY: ◆—Pac-12 Conference game; ●—Big Sky Conference game; □ —Southeastern Conference game; ❖ — Big Ten Conference game.

#### **OPPONENTS & 2021 SCHEDULE TIDBITS**

The 11 FBS opponents on the 2021 Colorado schedule combined for a 39-33 record in the COVID-19 shortened 2020 season (a 54.2 winning percentage); only one opponent played as many as 10 games (Texas A&M, going 9-1); three teams played as few as four.



- this year in Denver (which as a possible site was built into the original contract). With the A&M game at Denver's Empower Field at Mile High, it will be the 44th game CU will play in a stadium that is or has been home to an
- NFL team (21-21-1 record); CU is 16-9 in current NFL venues, which includes a 12-4 record at Empower (all previous games against Colorado State). With the season opener on a Friday night, it will be the seventh time in eight years the Buffaloes will open on a weeknight (2014, 2016, 2017, 2018 and 2019
- in Denver, 2015 in Honolulu and now 2021 in Boulder); the Buffs opened the 2013 season on a Sunday.
- Minnesota will be the first Big Ten Conference team to visit Boulder since Nebraska in 2019, but the first pre-realignment since Michigan in 1996.
- Only UCLA has a bye before playing the Buffaloes in 2021 (CU hosts Oregon State that day); Colorado's bye comes the week before hosting Arizona for Family Weekend (the Wildcats host UCLA when the Buffs have their Saturday off).
- CU is 5-5 overall in Pac-12 openers (2-4 at home) and will open against Arizona State for the third time (1-1, the second time in Tempe).
- Friday Night Lights. The Buffaloes will play on a Friday night at least once for the seventh time in eight years; one that was scheduled in 2020 versus Utah was moved to the next day. Colorado is 18-25 all-time on Fridays (8-10 night; CU is 5-7 on Friday nights since joining the Pac-12, 1-6 in league games).
- With two Friday night affairs, Colorado will have had at least one regular season game on a non-Saturday for the 26th time over the last 27 seasons; the only exception was in the abbreviated 2020 campaign. The Buffs had played the Friday after Thanksgiving from 1996 through 2012, a span of 17 seasons (Nebraska 1995-2010, Utah 2011-12). But starting in 2013, the game with the Utes was passed on by the Pac-12's television partners for Friday airing until FOX will show the 2021 contest on one of its platforms (FOX/FS-1/FS-2).
- Colorado is scheduled to travel 7,563 ground and air miles round-trip for its non-Boulder games in 2021: Texas A&M (Denver, 60); Arizona State (Tempe, 1,261), Cal (Berkeley, 1,941), Oregon (Eugene, 1,787), UCLA (Pasadena, 1,719) and Utah (Salt Lake City, 795).
- In Pac-12 play, Colorado will miss Stanford and Washington State this year and in 2022; they rotate back in for 2023-24 when Cal and Washington come off.
- The 2020 game canceled at Colorado State was the last in an 11-game series renegotiated and signed in December 2009; the schools will resume the series in 2023-24 (Sept. 16 in Boulder and Sept. 14 in Fort Collins), and earlier this year signed a six-year series to continue what has become known as the Rocky Mountain Showdown. Those games are set for 2029-30, 2033-34 and 2037-38. The two had played every year since 1995 and 31 times dating back to 1983.





#### 2021 PAC-12 COMPOSITE SCHEDULE & RESULTS

#### Week Zero (Aug. 28)

UCLA 44, Hawai'i 10

FSPI

#### Week One (Sept. 2-4)

(Sept. 2) Weber State at Utah (P12N), 7 p.m.
(Sept. 2) Southern Utah at Arizona State (P12N), 8:30p
(Sept. 3) Northern Colorado at Colorado (P12N), 7 p.m.
Stanford vs. Kansas State (FS-1; at Arlington), 10:00a
Fresno State at Oregon (P12N), 12:00p
San Jose State at Southern California (P12N), 3:00p
Oregon State at Purdue (FS-1), 5:00p
Montana at Washington (P12N), 6:00p
LSU at UCLA (F0X), 6:30p
Nevada at California (FS-1), 8:30p
Arizona vs. BYU (ESPN; at Las Vegas), 8:30p

#### Week Two (Sept. 11)

Texas A&M vs. Colorado (FOX; in Denver), 1:30 p.m. Oregon at Ohio State (FOX), 10:00 a.m. California at TCU (ESPNU),1:30 p.m. Portland State at Washington State (P12N), 4:00p Washington at Michigan (ABC), 5:30 p.m. San Diego State at Arizona (P12N), 8:00p Utah at Brigham Young (ESPN), 8:15p UNLV at Arizona State (ESPN2), 8:30p \*Stanford at Southern California (FOX), 8:30p

Utah State at Washington State (P12N), 9:00p

#### Week Three (Sept. 18)

Minnesota at Colorado, (P12N), 11:00a \*Southern California at Washington State (F0X), 1:30p Idaho at Oregon State (P120R). 1:30p Sacramento State at California (P12BA), 2:00p Arkansas State at Washington (P12N), 2:15p Utah at San Diego State (CBS-SN), 5:00p Stony Brook at Oregon (P12N), 5:30p Stanford at Vanderbilt (ESPNU), 6:00p Northern Arizona at Arizona (P12AZ), 8:00p Arizona State at Brigham Young (ESPN), 8:15p Fresno State at UCLA (P12N), 8:45p

#### Week Four (Sept. 25)

- \*Colorado at Arizona State
- \*Arizona at Oregon
- \*California at Washington
- \*Oregon State at Southern California
- \*UCLA at Stanford
- \*Washington State at Utah

#### Week Five (Oct. 2)

- \*Southern California at Colorado
- \*Arizona State at UCLA
- \*Oregon at Stanford
- \*Washington at Oregon State
- \*Washington State at California

#### Week Six (Oct. 9)

(Oct. 8) \*Stanford at Arizona State (ESPN), 8:30p

- \*Utah at Southern California (FOX or FS-1)
- \*Oregon State at Washington State
- \*UCLA at Arizona

#### Week Seven (Oct. 16)

(Oct. 15) \*California at Oregon (ESPN), 8:30p

- \*Arizona at Colorado
- \*Arizona State at Utah
- \*Stanford at Washington State (ABC, ESPN/2/U)
- \*UCLA at Washington

#### Week Eight (Oct. 23)

(Oct. 22) \*Washington at Arizona (ESPN), 8:30p

\*Colorado at California

Southern California at Notre Dame (NBC), 5:30p

\*Oregon at UCLA

\*Utah at Oregon State

Brigham Young at Washington State

#### Week Nine (Oct. 30)

- \*Colorado at Oregon
- \*Arizona at Southern California
- \*Oregon State at California
- \*UCLA at Utah
- \*Washington at Stanford
- \*Washington State at Arizona State

#### Week Ten (Nov. 6)

(Nov. 5) \*Utah at Stanford (FS-1), 8:30p

- \*Oregon State at Colorado
- \*California at Arizona
- \*Oregon at Washington
- \*Southern California at Arizona State

#### Week Eleven (Nov. 13)

- \*Colorado at UCLA
- \*Arizona State at Washington
- \*Southern California at California
- \*Stanford at Oregon State
- \*Utah at Arizona
- \*Washington State at Oregon

#### Week Twelve (Nov. 20)

(Nov. 19) \*Arizona at Washington State (P12N), 7:00p

- \*Washington at Colorado
- \*Arizona State at Oregon State
- \*California at Stanford
- \*Oregon at Utah
- \*UCLA at Southern California

#### Week Thirteen (Nov. 27)

(Nov. 26) \*Colorado at Utah (FOX or FS-1), 2/2:30 or 6p (Nov. 26) \*Wash State at Washin (FOX or FS-1), 2/2:30 or 6p

- \*Arizona at Arizona State
- \*California at UCLA
- \*Oregon State at Oregon

Brigham Young at Southern California

Notre Dame at Stanford

#### Week Fourteen (Dec. 3)

#Pac 12 Championship (ABC), 6:00p

#— at Allegiant Stadium, Las Vegas, Nev.

All times listed are MDT/MST. \*—denotes Pacific-12 Conference game. Television selections Sept. 26 and beyond are made on 12 days' notice by the Pac-12 television partners (ESPN/ABC, FOX/FOX Sports 1, Pac-12 Networks); ESPN/ABC also has an option of utilizing a 6-day selection process three times annually. With the advent of the Pac-12 Networks (National; Arizona, Bay Area, Mountain, Oregon, Southern California, Washington), all conference games and all home non-league games will again be televised in 2021 (81 in all). ABC's standard afternoon regional telecast window is at 1:30 p.m. MT in addition to a number of prime-time windows (6 p.m. MT; those games will be selected from the Pac-12, American Athletic, ACC, Big 10 or Big 12 conferences).

#### 2020 PAC-12 CONFERENCE STANDINGS South Division (+2) conference---overall----School (AP/Coaches) Pct. Pts L Pct. Pts Next Up L Opp Opp Southern California (#15/#14) ..... 0 1.000 176 125 5 1 .833 200 156 S 4 SAN JOSE STATE COLORADO ..... 2 3 **NORTHERN COLORADO** .750 128 125 4 .667 171 190 S 1 Utah (#24/RV)..... 2 .600 151 130 3 2 .600 151 130 S WEBER STATE 2 Arizona State (#25/RV)..... 2 2 93 S 2 **SOUTHERN UTAH** .500 161 93 .500 161 UCLA (NR/NR)..... 4 .429 248 215 3 4 .429 248 215 S 4 LSU .000 199 0 5 199 S 4 Brigham Young (at Las Vegas) Arizona ..... 5 87 .000 87 North Division (-2) overall-School (AP/Coaches/CFP) L Pct. Pts Opp W L Pct. Pts Opp Next Up Washington (#20/#21)..... **MONTANA** 1 .750 121 100 3 1 .750 121 100 S 4 Kansas State (at Arlington) Stanford (xxx)..... 2 .667 176 190 4 2 .667 176 190 S 4 2 FRESNO STATE Oregon (#11/#12) ..... 2 .600 171 140 .667 202 164 S 5 4 5 .286 202 233 2 .286 202 233 S at Purdue California (--/RV)..... 3 4 1 3 .250 81 106 1 .250 81 106 S **NEVADA** Washington State..... .250 108 154 3 .250 108 154 S 4 **UTAH STATE**





#### A LOOK AT THE PAC-12 DIVISIONS

After the Pac-12 announced it was expanding to 12 teams in 2010 with the late spring additions of Colorado (June 10) and Utah (June 17), later that year the divisions in football only were announced: CU and Utah joined Arizona, Arizona State, Southern California and UCLA in the Pac-12 South; the Oregon and Washington schools along with Cal and Stanford would comprise the Pac-12 North. Here's a look at the divisions and the all-time records of each program as listed by the NCAA through games of August 28 (2021 records in parenthesis):

PAC-12 SOUTH	Seasons	Games	W	L	T	Pct.
Arizona (0-0)	118	1,128	617	478	33	.566
Arizona State (0-0)		1,049	624	401	24	.606
Colorado (0-0)	. 132	1,267	714	517	36	.578
Southern California (0-0)		1,258	852	352	54	.699
UCLA (1-0)	103	1,083	613	433	37	.583
<u>Utah (0-0)</u>	128	1,191	691	469	31	.593
Totals	6,976	4111	2650	215	.605	

PAC-12 NORTH	Seasons	Games	W	L	T	Pct.
California (0-0)	126	1,275	678	546	51	.552
Oregon (0-0)		1,221	673	502	46	.570
Oregon State (0-0)	125	1,204	539	615	50	.468
Stanford (0-0)		1,179	661	469	49	.581
Washington (0-0)		1,251	746	455	50	.616
Washington State (0-0)	. 126	1,165	553	567	45	.494
Totals		7,295	3850	3154	291	.548

#### **ALL-TIME PAC-12 HEAD-TO-HEAD SERIES RECORDS**

A look at the team versus team football histories in the Pac-12 (won-lost-tied; does not include vacated games):

School	UA	ASU	CAL	COLO	OREG	OSU	STAN	UCLA	USC	UTAH	WASH	WSU	<u>Totals</u>
Arizona		49-44-1	19-14-2	8-15	17-27	24-16-1	14-17	16-26-2	8-36	19-24-2	11-23-1	27-17	213-258- 9
Arizona State	44-49-1		17-18	8-3	18-20	30-14-1	17-14	14-22-1	13-24	22-9	20-16	27-15-2	230-204- 5
California	14-19-2	18-17		6-4	41-40-2	37-35	42-52-6	34-56-1	31-71-5	6-6	42-55-4	47-28-5	318-383-25
Colorado	15-8	3-8	4-6		9-13	5-6	6-6	5-11	0-14	32-32-3	6-12-1	6-7	91-123- 4
Oregon	27-17	20-18	40-41-2	13-9		66-48-10	34-49-1	30-40	22-38-2	23-10	47-60-5	49-42-7	372-372-26
Oregon State	16-24-1	14-30-1	35-37	6-5	48-66-10		25-59-3	17-43-4	11-63-4	11-11-1	34-68-4	47-55-3	264-461-31
Southern California	36-8	24-13	71-31-5	14-0	38-22-2	63-11-4	64-33-3	51-32-7		13-6	52-30-4	61-10-4	487-196-29
Stanford	17-14	14-17	52-42-6	6-6	49-34-1	59-25-3		43-46-3	33-64-3	4-5	43-43-4	40-29-1	360-325-21
UCLA	26-16-2	22-14-1	56-34-1	11-5	40-30	43-17-4	46-43-3		32-51-7	11-7	40-32-2	41-20-1	368-269-21
Utah	24-19-2	9-22	6-6	32-32-3	10-23	11-11-1	5-4	7-11	6-13		2-13	9-9	121-163- 6
Washington	23-11-1	16-20	55-41-4	12-6-1	60-47-5	68-34-4	43-43-4	32-40-2	30-52-4	13-2		74-32-6	416-329-31
Washington State	17-27	15-27-2	29-47-5	7-6	42-49-7	55-47-3	29-40-1	20-41-1	10-61-4	9-9	32-74-6		265-428-28

#### **FOLSOM FIELD #1**

In 2017, *LawnStarter.com* ranked its top 16 College Football Stadiums with the Best Natural Scenery, and lo and behold, coming in at the top was CU's own **Folsom Field**. The top 10: **1. Folsom Field (Colorado)**; 2. Lavell Edwards Stadium (BYU); 3. Utah Stadium (Utah); 4. Romney Stadium (Utah State); 5. Rose Bowl (UCLA); 6. Sun Bowl (UTEP); 7. Ryan Field (Northwestern); 8. Scott Stadium (Virginia); 9. Michie Stadium (Army); **10. Kidd Brewer Stadium (Appalachian State)**; 11. Dowdy-Ficklen Stadium (East Carolina); 12. Dix Stadium (Kent State); 13. Memorial Stadium (California); 14. Kenan Stadium (North Carolina); 15. Memorial Stadium (Kansas); 16. Spartan Stadium (San Jose State). The same publication ranked CU's natural grass field the third best national behind Iowa State (Jack Trice Field) and Northwestern (Rvan Field).

#### CU IS BLACK & GOLD, BUT FOLSOM WAS FIRST TO GO "GREEN"

The University of Colorado at Boulder established a goal to move toward zero-waste at Folsom Field during the 2008 football season and invest in local carbon-reduction projects. They anticipated recycling or composting at least 90% of the waste generated at Folsom Field and met those goals. According to U.S. Environmental Protection Agency information and other sources, Folsom Field was the first major sports stadium in the nation, professional or collegiate, to collect all materials in recycling or compost containers, eliminate trash cans and transform its materials collections systems into a zero-waste process.

#### **U.S. NEWS & WORLD REPORT** TABS BOULDER #1

In October 2020, *U.S. News & World Report* released its annual ranking of the top 150 places to live in the United States. In its summary, the publication wrote: "Snug against the foothills where the Great Plains give rise to the Rocky Mountains, Boulder is nothing if not a looker. This city reveals its spectacle at the crest of a hill on U.S. Route 36 from Denver with its iconic sandstone slabs rising from the mountains, prefaced by pine-clad mesas and cradled within the backdrop of the snow-capped Indian Peaks." Boulder received high scores for desirability, job market and quality of life (also receiving the No. 1 ranking in the latter). The top 10: **1. Boulder;** 2. Denver; 3. Austin, Texas; 4. Colorado Springs; 5. Fort Collins, Colo.; 6. Charlotte, N.C.; 7. Des Moines, Iowa; 8. Fayetteville, Ark.; 9. Portland, Ore.; 10. San Francisco. *Other Pac-12 Metro Areas:* 13. Seattle; 29. San Jose, Calif.; 31. Salt Lake City; 53. Phoenix; 76. Eugene; 80. Salem, Ore.; 85. Spokane; 97. Los Angeles; 113. Tucson.

## CU FOOTBALL REMAINS SECOND MOST POPULAR PER-GAME SELL IN STATE

The final home attendance figure for 2019 was **297,435**, an average of **49,573** for six home games, an increase of approximately 3,700 over 2018. It marks the 25th straight season that Colorado football was the second largest average draw *per game* in the state behind the NFL Denver Broncos (and the 43rd time in the last 45 years). The fledgling Colorado Rockies took over the second spot the two years they played at old Mile High Stadium, averaging in the mid-to-upper 50s in 1993 and 1994. The Broncos wrestled the state's top spot away from the Buffs permanently in 1975 after first doing so in 1969, with six years of see-sawing in-between (CU had been the state attendance leader since Folsom Field was built in 1924). CU continues to have the second largest public and overall season ticket base in the state (the count for 2019 was **32,668** when adding in 12,254 student holders to 20,414 public tickets (student tickets are purchased, just at a discounted rate). In 2019, CU was again first in the state in college football attendance for the **54th** straight year, ahead of Colorado State (23,337) and Air Force (27,084; AFA was the last school top CU's figure, in 1965). In 2019, the Broncos averaged 75,937 per game and the Rockies 36,954. No numbers from 2020 were computed into this because of the pandemic.





# **ACTIVE COLORADO CAREER STATISTICAL CHARTS**

	SHING					
Rk	Player (Seasons)		Att.	Yards	Avg	, TD
1	Eric Bieniemy (1987-90)		699	3,940	5.6	
2	Phillip Lindsay (2014-17)		750	3,707	4.9	
3 4	Rodney Stewart (2008-11) Rashaan Salaam (1992-94)		809 486	3,598 3,057	4.4 6.2	
5	Bobby Purify (2000-04)		595	3,016	5.0	
				·····		
10 15	Herchell Troutman (1994-97) Kayo Lam (1933-35)		568 313	2,487 2,140	4.3 6.8	
20	Carroll Hardy (1951-54)		291	1,999	6.8	
25	William Harris (1965-67)		330	1,585	4.8	
30	Mark Hatcher (1984-87)		375	1,470	3.9	
35	Erich Kissick (1986-89)		256	1,297	5.0	7 8
40	Michael Adkins II (2013-17)		247	1,200	4.8	
50	Chuck Weiss (1958-60)		242	1,039	4.2	
55 <b>60</b>	Willie Beebe (1978-81)		229 <b>196</b>	967 <b>917</b>	4.23 <b>4.6</b> 8	
63	Jarek Broussard (2020)		129	813	6.3	
		••••••	129	619	0.0	1 3
	SING					
Rk	Player (Seasons)	Att-Com-Int		Yards		Rating
1 2	Steven Montez (2016-19)	1312-820-32		9,649		135.25
3	Sefo Liufau (2013-16) Cody Hawkins (2007-10)	1383-870-36 1214-667-41		9,568 7,409		130.13 115.76
3 4	Joel Klatt (2002-05)	1214-667-41		7,409	44	124.63
5	Kordell Stewart (1991-94)	785-456-19		6,481		136.47
6	Tyler Hansen (2008-11)	872-505-28		5,705		119.69
7	Koy Detmer (1992-96	594-350-25	58.9	5,390	40	148.95
8	Mike Moschetti (1998-99)	607-366-19		4,797		138.36
9	John Hessler (1994-97)	627-347-26		4,788		129.09
10	Steve Vogel (1981-84)	688-309-33		3,912		96.03
11	Darian Hagan (1988-91)	424-213-19	50.2	3,801	27	137.59
ΓΟΤ	AL OFFENSE					
Rk	Player (Seasons)			Pass	Total	TDR
1	Steven Montez (2016-19)			,649	10,609	74
2	Sefo Liufau (2013-16)			,568	10,509	73
3 4	Kordell Stewart (1991-94) Cody Hawkins (2007-10)			,481 ,409	7,770 7,250	48 67
5	Joel Klatt (2002-05)			,375	7,245	47
REC	CEIVING (Receptions)				*—tigh	t end
Rk	Player (Seasons)	N	0.	Yards	Avg.	TD
1	Nelson Spruce (2012-15)			3,347	11.4	23
2	Scotty McKnight (2007-10)			2,521	11.7	22
3	Shay Fields (2014-17)			2,552	13.4	21
4	Michael Westbrook (1991-94)			2,548	15.3	19
5	Paul Richardson (2010-13)			2,412	15.5	21
6 7	Phil Savoy (1994-97) Bryce Bobo (2014-17)			2,176 1,638	14.3 10.9	14 10
8	Laviska Shenault (2017-19)			1,943	13.0	10
9	Devin Ross (2013-17)			1,621	11.6	9
10	Javon Green (1997-2000)			2,031	14.9	17
11	Rae Carruth (1992-96)			2,540	18.8	20
12	Derek McCoy (2000-03)			2,038	15.2	20
13	Charles E. Johnson (1990-93)			2,447	19.3	15
14 15	Monte Huber (1967-69) Phillip Lindsay (2014-17)			1,436 976	12.9 8.8	5 3
16	*Daniel Graham (1998-2001)			1,543	14.6	11
17	Patrick Williams (2005-08)			1,070	10.3	3
18	Dusty Sprague (2004-07)	10	)3	1,261	12.2	4
	K.D. Nixon (2017-20)	9	99	1,221	12.3	7
19	*Christian Fauria (1991-94)			1,058	10.8	11
19 20			) (	1,199	12.4	6 9
19 20 21	Darrin Chiaverini (1995-98)			1.10.4		
19 20 21 22	Darrin Chiaverini (1995-98) D.J. Hackett (2002-03)		93	1,194 969	12.8	
19 20 21 22 22	Darrin Chiaverini (1995-98) D.J. Hackett (2002-03) Rodney Stewart (2008-11)	<u>9</u>	93 93	969	10.4	0
19 20 21 22	Darrin Chiaverini (1995-98) D.J. Hackett (2002-03)	<u>9</u>	93 : 93 91 :			
19 20 21 22 22 24	Darrin Chiaverini (1995-98)	5	93 1 93 91 1 90	969 1,057	10.4 11.6	0 2

	EIVING (Yards)				-	t end
Rk	Player (Seasons)		No.	Yards	Avg.	TD
1 2	Nelson Spruce (2012-15) Shay Fields (2014-17)		294 190	3,347	11.4 13.4	23
3	Michael Westbrook (1991-94)		167	2,552 2,548	15.4	21 19
4	Rae Carruth (1992-96)		135	2,540	18.8	20
5	Scotty McKnight (2007-10)		215	2,521	11.7	22
6	Charles E. Johnson (1990-93)		127	2,447	19.3	15
7	Paul Richardson (2010-13)		156	2,412	15.5	21
8	Phil Savoy (1994-97) Derek McCoy (2000-03)		152	2,176	14.3 15.2	14
9 10	Javon Green (1997-2000)		134 136	2,038 2,031	14.9	20 17
11	Laviska Shenault (2017-19)		149	1,943	13.0	10
12	Bryce Bobo (2014-17)		150	1,638	10.9	10
13	Devin Ross (2013-17)		140	1,621	11.7	9
13	*Daniel Graham (1998-2001)		106	1,543	14.6	11
15	Monte Huber (1967-69)		111	1,436	12.9	5
16 17	Dusty Sprague (2004-07) Mike Pritchard (1987-90)		103 47	1,261 1,241	12.2 26.4	4 10
18	Marcus Stiggers (1996-99)		80	1,223	15.1	10
19	K.D. Nixon (2017-20)		99	1,221	12.3	7
20	Ron Brown (1981-85)		57	1,217	21.4	8
21	Darrin Chiaverini (1995-98)		97	1,199	12.4	6
22	D.J. Hackett (2002-03)		93	1,194	12.8	9
23	*Jon Embree (1983-86)		80	1,166	14.6	5
24 25	Toney Clemons (2010-11) Loy Alexander (1983-85)		86 78	1,162 1,107	13.5 14.2	11 8
64	Dimitri Stanley (2018-20)	•••••	51	604	11.8	3
ALL.	PURPOSE YARDS					
Rk	Player (Seasons)	Rush	Rec	KOR	PR	Total
1	Phillip Lindsay (2014-17)	3,707	976	1,077	0	5,760
2 3	Rodney Stewart (2008-11)	3,598 3,940	969 380	239	22	4,828
3 4	Eric Bieniemy (1987-90) Hugh Charles (2004-07)	2,659	552	31 411	0	4,351 3,622
5	Nelson Spruce (2012-15)	2,000	3,347	63	180	3,592
10		2.050		75		
10 25	Charlie Davis (1971-73) Scotty McKnight (2007-10)	2,958 4	131 2,521	75 21	0 36	3,164 2,582
30	Josh Smith (2007-08)	66	838	1,276	292	2,472
35	Laviska Shenault (2017-19)	280	1,943	54	55	2,332
40	Walter Stanley (1980-81)	399	490	1,172	138	2,199
45	Ron Brown (1981-85)	751	1,217	128	0	2,096
<b>YAR</b>	DS FROM SCRIMMAGE					
Rk	Player (Seasons)		Rush		Rec	Total
1	Phillip Lindsay (2014-18)				976	4,683
2	Rodney Stewart (2008-11)				969	4,567
3 4	Eric Bieniemy (1987-90) Bobby Purify (2000-04)				380 508	4,320 3,524
5	Rashaan Salaam (1992-94)		. 3,010		412	3,469
10	Lee Rouson (1981-84)		. 2,296		699	2,995
20	Scotty McKnight (2007-10)			2	2,521	2,525
21	Paul Richardson (2010-13)			2	,412	2,450
22	Bobby Anderson (1967-69)				68	2,435
23	Christian Powell (2012-15)				229	2,269
24 25	Kayo Lam (1933-35) Laviska Shenault (2017-19)			1	,943	2,251 2,223
			. 200		,510	2,220
	RING		<b>AD:</b>			
Rk	Player (Seasons)	TD		EP-EPA		PTS
1 2	Mason Crosby (2003-06) Will Oliver (2011-14)			.09-117 .29-131	66-88 50-69	307 279
3	Eric Bieniemy (1987-90)			0-0		254
4	Phillip Lindsay (2014-17)			0-0		234
5	Jeremy Aldrich (1996-99)	0		87-95	48-64	231
6	Bobby Anderson (1967-69)			0-0		212
7	Chris Brown (2001-02)			0-0	0-0	204
8 9	James Stefanou (2017-20) Rashaan Salaam (1992-94)			97-98 0-0	34-49 0-0	199 198
10	Tom Field (1979-83)	0		82-86	36-55	190
	· · ·					

88 Evan Price (2018-20)...... 0 0-0 24-24 14-16

66





# **ACTIVE COLORADO CAREER STATISTICAL CHARTS, CONTINUED**

Rk	K SCORING	ED ===:			DTC		KLES
1	Player (Seasons) Mason Crosby (2003-06)	<b>EP-EPA</b> 109-117	FG-	<b>FGA</b> 3-88	<b>PTS</b> 307	<b>Rk</b> 1	Player Alfred
2	Will Oliver (2011-14)	129-131		-69	279	2	Ron V
3	Jeremy Aldrich (1996-99)	87-95		-64	231	3	Greg
4	James Stefanou (2017-20)	97-98		-49	199	4	Matt I
5	Tom Field (1979-83)	82-86		-55	190	5	Leon
23	Evan Price (2019-20)	24-24	1/	-16	66	6	Curt I
20	Lvan 111ce (2013-20)	27-27	17	-10		7	Chad
PUN	ITING					7	Kana
Rk	Player (Seasons) No.	. Yards	Avg.	Long	In 20	9	Laval
1	Mark Mariscal (1999-2002)	4,632	46.79	68	25	9	Bill B
2	Barry Helton (1984-87) 153	6,873	44.92	68	44	11	Jordo
3	Keith English (1985-88) 55	2,457	44.67	77	21	12	Arthu
4	Zack Jordan (1950-52) 137	6,113	44.62	78	23	12	Nate
5	John Torp (2002-05) 205	9,145	44.61	72	65	36	Carso
	KOFF RETURNS					THIE	RD D
Rk	Player (Seasons)	No.	Yards	Avg		Rk	Playe
1	Ben Kelly (1997-99)		1,798	28.1		1	Jordo
2	Terrence Wheatley (2003-07)		1,350	24.1		2	Chido
3	Josh Smith (2007-08)		1,276	25.5		3	Nate
4	M.J. Nelson (1986-89)		1,198	23.5		4	Matt I
5 10	Walter Stanley (1980-81) Ryan Severson (2013-16)		1,172 872	23.9 21.8		5	Jimm
10 15	K.D. Nixon (2017-20)		758	23.0		6	Chad
	· · ·	55	100	20.0	, 0	7 8	Greg
NTI	ERCEPTIONS					8 9	Cha'p Jasho
Rk	Player (Seasons)	No.	Yards	Avg.	TD	9	Akaril
1	John Stearns (1970-72)	16	339	21.2	0		
2	Chris Hudson (1991-94)		204	13.6	2	PAS	S DEI
3	Dick Anderson (1965-67)		151	10.8	0	Rk	Player
3	Terrence Wheatley (2003-07)		154	11.0	2	1	Marci
5	two with	13 (T	ïm James, T	edric Thor	npson)	2	Dame
'nΩ	KLES					3	Greg
			AT	TOT	TEL	3	Ken (
Rk	Player (Position, Seasons)	UT	AT -	TOT	TFL	5	Chid
1 2	Barry Remington (LB, 1982-86)		248 — 164 —		21- 60	10	Micke
3	Matt Russell (LB, 1993-96) Greg Biekert (LB, 1989-92)		161 —		44-144 33- 73	10	Isaial
4	Jordan Dizon (LB, 2004-07)		147 —		35-137	SPE	CIAI '
5	Ted Johnson (LB, 1991-94)		156 —		21- 61		
6	Rick Gamboa (2015-18)		200 —	388	7- 20	Rk	Player
7	Laval Short (DL, 1976-79)		231 —		37-239	1	Ryan S
8	Chad Brown (LB, 1989-92)		127 —		38-169		Darrei Ryan l
9	Michael Jones (LB, 1986-89)		131 —	349	13- 41	3 4	Beau !
10	Nate Landman (LB, 2017-20)		105 —	338 3	4-107		Terrel
10	Thaddaeus Washington (LB, 2003-06)	202	136 —	338	25- 80		Arthur
12	Michael Lewis (DB, 1998-2001)	225	111 —	336	17- 73	0	7 ii ii ii ii
13	Mickey Pruitt (DB, 1984-87)		131 —		18- 71	SPE	CIAL
14	Jashon Sykes (LB, 1998-2001)		118 —		33- 97	Rk	Player
15	J.J. Billingsley (DB, 2002-06)		96 —		25-115		Ryan S
16	Steve Rosga (DB, 1992-96)		123 —	304	1- 1	2	Beau l
16	Don DeLuzio (LB, 1984-88)		129 —		16- 45		Arthui
18	Kenneth Olugbode (LB, 2013-16)		106 —		10-30		Darre
19	Kanavis McGhee (LB, 1987-90)		118 —		38-163	5	Ryan S
19	Brian Cabral (LB, 1974-77)		177 —		10-38	6	Derric
	Carson Wells (LB, 2018-20)	86	39 —	125 2	23- 94	7	Travis
)U/	ARTERBACK SACKS						Ryan l
k	Player (Seasons)			No.	Yards	9	Paul F
1	Alfred Williams (1987-90)				242	10	Jalil B
2	Ron Woolfork (1990-93)				241	10	Terrel
3	Greg Jones (1992-96)				158	20	Danie
4	Laval Short (1976-79)				192		
5	Abraham Wright (2004-06)				151		ST FO
0	Bill Brundige (1967-69)				151	Rk	Player
0	Curt Koch (1984-87)				119	1	Ryan l
10	Leonard Renfro (1989-92)				97	2	Danie
I U	Ryan Olson (1994-97)				89	3	Jalil B
					97	4	Beau I
13 14	Kanavis McGhee (1987-90)				٠.		
3  4  4	Josh Hartigan (2008-11)			. 15	90	5	JOIIII (
3 4				. 15		5	John V

ΕD						
TAC	EKLES FOR LOSS					
Rk	Player (Seasons)				No.	Yards
1	Alfred Williams (1987-90)				59	303
2	Ron Woolfork (1990-93)				53	303
3	Greg Jones (1992-96)				45	205
4	Matt Russell (1993-96)				44	144
5	Leonard Renfro (1989-92)				43	142
6	Curt Koch (1984-87)				39	212
7 7	Chad Brown (1989-92) Kanavis McGhee (1987-90)				38 38	169 163
9	Laval Short (1976-79)				36 37	239
9	Bill Brundige (1967-69)				37	176
11	Jordon Dizon (2004-07)				35	137
12	Arthur Walker (1986-89)				34	165
12	Nate Landman (2017-20)				34	107
36	Carson Wells (2018-20)	•••••	•••••	•••••	23	114
	IRD DOWN STOPS					
Rk	Player, Pos. (Seasons)					lo. (4th)
1	Jordon Dizon, ILB (2004-07)					48 (7)
2 <b>3</b>	Chidobe Awuzie, CB (2013-16)					47 (4) <b>16 (8)</b>
4	Matt Russell, ILB (1993-96)					45 (7)
5	Jimmie Gilbert, OLB (2013-16)					44 (3)
6	Chad Brown, ILB/OLB (1989-92)					42 (5)
7	Greg Biekert, ILB (1989-92)					41 (6)
8	Cha'pelle Brown, CB (2006-09)					39 (6)
9	Jashon Sykes, ILB (1998-01)					34 (4)
9	Akarika Dawn, ILB (2002-05)		•••••			34 (5)
	SS DEFLECTIONS					
Rk 1	Player (Seasons)					<b>No.</b> 42
1 2	Marcus Washington (1995-98) Damen Wheeler (1996-99)					
3	Greg Henderson (2011-14)					
3	Ken Crawley (2012-15)					
5	Chidobe Awuzie (2013-16)					
10	Mickey Pruitt (1984-87)					
10	Isaiah Oliver (2015-17)					32
SPE	ECIAL TEAM TACKLES					
Rk	Player (Seasons)		UT	AT	-	Total
1	Ryan Sutter (1994-97)			32	_	64
2 3	Darren Fisk (1995-97) Ryan Black (1994-97)			23 19	_	48 40
4	Beau Bisharat (2016-19)			11	_	39
5	Terrel Smith (2010-14)		24	10	_	34
5	Arthur Jaffee (2008-11)		21	13	_	34
SPE	CIAL TEAM POINTS					
Rk	Player (Seasons)	UT	AT	In20	Other	Points
1	Ryan Sutter (1994-97)	32	32	13	46	123
2	Beau Bisharat (2016-19)	28	11	8	51	98
3	Arthur Jaffee (2008-11)	21	13	9	46	89
4	Darren Fisk (1995-97) Ryan Severson (2013-16)	25	23	3	35 52	86 84
5 6	Derrick Webb (2010-13)	19 19	5 13	8 6	52 43	84 81
7	Travis Sandersfeld (2008-11)	13	7	5	43	72
8	Ryan Black (1994-97)	21	19	4	24	68
9	Paul Rose (1987-90)	14	20	8	25	67
10	Jalil Brown (2007-10)	19	5	4	37	65
10	Terrel Smith (2010-14)	24	10	8	23	65
20	Daniel Arias (2018-20)	8	0	2	41	51

# MOST FORCED FAIR CATCHES Rk Player (Seasons) FFC 1 Ryan Iverson (2010-13) 27 2 Daniel Arias (2018-20) 21 3 Jalil Brown (2007-10) 17 4 Beau Bisharat (2016-19) 16 5 John Walker (2013-15) 13



1998

Kansas State



#### **ALL-BLACK UNIFORMS**

Colorado has worn its all black uniforms on 55 occasions, when the Buffaloes wear both black jerseys and black pants, owning a 24-30-1 record; the Buffs have also added black helmets to the look, having worn black top-to-bottom on seven occasions (0-8 in that combo). A little history on the all-black look: the brainchild of then-head coach Bill McCartney, CU first wore the garb on Nov. 28, 1987 for a game after Thanksgiving at the time; the opponent was CU's old Big 8 rival, Nebraska. The Buffs came out and warmed up in gold pants, and upon returning to the locker room at the conclusion of warm-ups, the players found black pants hanging in their lockers. "It was something we thought about a long time ago," Mac said at the time. "You couldn't do this overnight. We didn't tell the kids, and they were real excited." He went on to say that it was planned a month or so out to give the team a shot of adrenaline prior to kickoff.

#### COLORADO / ALL-BLACK UNIFORMS (24-30-1) Year Opponent Result Opponent Result Opponent Result Opponent Result Year Year Year W 30- 6 \*Arizona State 1987 Nebraska (OT) L 30-33 Nebraska L 7-24 1999 2006 Texas Tech L 17-51 1988 Oklahoma L 14-17 2000 Iowa State L 27-35 Kansas State I 21-34 2013 \*Arizona 20-44 W 28-12 W 33-16 Southern California L 29-47 1990 Iowa State Nebraska W 62-36 Iowa State Missouri c-Colorado St. (OT) W 31-28 24-38 1991 W 55- 7 2002 Kansas State W 35-31 2007 2014 \*Arizona State T 24-24 W 34- 0 Florida State 6-16 Oregon State L 31-36 1992 Oklahoma Baylor W 37-13 W 65-51 2015 \*Southern California L 24-27 Nebraska I 17-21 Texas Tech 1993 Nebraska 2008 c-Colorado State W 38-17 2016 W 27-22 Iowa State Utah 1994 Oklahoma State W 17- 3 W 41-27 L 7-29 W 17-14 1995 Missouri W 21- 0 b—Oklahoma West Virginia (OT) 2017 \*at UCLA L 23-27 2003 Oklahoma L 20-34 Texas L 14-38 at Arizona State L 30-41 a-Oregon W 38- 6 L 22-31 Oklahoma State L 17-30 2018 W 38-16 1996 W 28-24 Nebraska UCLA Texas W 27-24 2009 Colorado State L 17-23 \*SOUTHERN CAL Kansas State 2004 Colorado State L 31-35 W 12- 0 L 20-28 7-31 Nebraska **STANFORD** W 16-13 Texas 1997 Kansas W 42- 6 Kansas State W 38-31 2011 \*Southern California L 17-42 2020 Missouri L 31-41 \*UTAH L 21-38 2012 UCLA L 14-42 2005

L 9-16

Nebraska

**BLACK HELMETS.** Colorado has worn black helmets on 23 occasions in its history, usually with a gold or sometimes a silver logo, and once with a pink logo; CU is 3-20 in the black headgear. The games (\*—matte black; #—worn with a pink logo as part of Blackout Breast Cancer awareness):

L 3-30

Year	Opponent		Result	<u>Year</u>	Opponent		Result	<u>Year</u>	Opponent		Result
1998	BAYLOR	W	18-16	2014	*ARIZONA STATE	L	24-38	2016	IDAHO STATE	W	56- 7
2011	SOUTHERN CALIFORNIA	L	17-42		*at Southern California	L	28-56	2018	NEW HAMPSHIRE	W	45-14
	at UCLA	L	6-45		*at Arizona	L	20-38		at California	L	21-33
2012	ARIZONA STATE	L	17-51		*at Oregon	L	10-44	2019	AIR FORCE (OT)	L	23-30
	at Arizona	L	31-56	2015	*OREGON	L	24-41		SOUTHERN CALIFORNIA	L	31-35
2013	at Arizona State	L	13-54		*SOUTHERN CALIFORNIA	L	24-27		at Utah	L	15-45
	#ARIZONA	L	20-44	2017	at UCLA	L	23-27	2020	UTAH	L	21-38
	at UCLA	L	23-45								
	at Utah	L	17-24								

#### OTHER UNIFORM LOOKS

GOLD HELMET/WHITE UNIS/BLACK PANTS (Colorado's standard road combination through much of the 1980s/1990s/2000s): Last: 2020 (at Stanford, W); 2019 (at Oregon, L); 2018 (at Nebraska, W); Last: 2017 (at Oregon, L); 2017 (at Oregon State, W).

GOLD HELMET/WHITE UNIS/GOLD PANTS: Last: 2018 (at USC; L); 2016 (at Arizona, W); 2015 (at Oregon State, W); 2014 (at Massachusetts, W); 2013 (CSU in Denver, W; Oregon State, L; at Washington, L); 2008 (at Texas A&M, L); 2007 (at Iowa State, L; at Arizona State, L); 2006 (at Missouri, L; at Georgia, L); 2004 (UTEP, Houston Bowl, W)

GOLD HELMET/WHITE UNIS/SILVER PANTS (0-1): 2018 (at Washington, L)

GOLD HELMET/WHITE UNIS/WHITE PANTS: Last: 2020 (at Arizona, W); 2019 (at Arizona State, W); 2018 (CSU in Denver, W); 2013 (at Utah, L); 2010 (at Nebraska, L);

2009 (at Kansas State, L); 2008 (at Nebraska, L; at Florida State, L); 2005 (at Miami-Fla., L); 2004 (at Nebraska, W).

BLACK HELMET/WHITE UNIS/BLACK PANTS (0-7): 2019 (at Utah, L); 2018 (at Cal, L); 2014 (at USC, L); 2013 (at UCLA, L; at Arizona State, L); 2012 (at Arizona, L); 2011 at UCLA 1)

BLACK HELMET/BLACK UNIS/GOLD PANTS (1-0): 2016 (Idaho State, W).

BLACK HELMET/SILVER UNIS/BLACK PANTS (0-2): 2019 (Air Force, L); 2015 (Oregon, L).

BLACK HELMET/SILVER UNIS/SILVER PANTS (1-0): 2018 (New Hampshire, W).

BLACK HELMET/WHITE UNIS/GOLD PANTS (0-1): 2014 (at Arizona, L).

BLACK HELMET/WHITE UNIS/WHITE PANTS (0-2): 2014 (at Oregon, L); 2013 (at Utah, L). SILVER HELMET/BLACK UNIS/SILVER PANTS (1-2): 2018 (Washington State, L);

2017 (Washington, L); 2016 (Washington State, W).

SILVER HELMET/SILVER UNIS/SILVER PANTS (1-1): 2016 (at Stanford, W); 2015 (Arizona, L).

SILVER HELMET/WHITE UNIS/SILVER PANTS (0-2): 2016 (at USC. L): 2015 (at Hawai'i. L). SILVER HELMET/WHITE UNIS/WHITE PANTS (0-2): 2017 (at Washington State, L), 2015 (at Utah. L)

WHITE HELMET/BLACK UNIS/BLACK PANTS (1-0): 2018 (Arizona State, W).

WHITE HELMET/BLACK UNIS/WHITE PANTS (2-1): 2017 (Arizona, L);

2016 (Oregon State, W); 2015 (Nicholls State, W).

WHITE HELMET/ GOLD UNIS/WHITE PANTS (0-1): 2019 (at Washington State, L).

WHITE HELMET/SILVER UNIS/WHITE PANTS (1-0): 2017 (Texas State, W).

WHITE HELMET/WHITE UNIS/BLACK PANTS (0-1): 2015 (at Arizona State, L).

WHITE HELMET/WHITE UNIS/SILVER PANTS (0-1): 2015 (at UCLA, L).

WHITE HELMET/WHITE UNIS/WHITE PANTS (2-4): 2019 (at UCLA, L); 2018 (at Arizona, L);

2017 (at Utah, L); 2016 (at Oregon, W; Washington, L); 2015 (CSU in Denver, W).

#### **IN-SEASON BIRTHDAYS**

Here's the list of those coaches and players who have birthdays to celebrate during the 2021 season (starting last week of August; \*—denotes on a game day):

Aug. 26 Jonathan Van Diest (23)	Sept.16 Toren Pittman (19)	Oct. 19 Michael Harrison (20)	Nov. 17 Kary Kutsch (22)	Dec. 13 Austin Johnson (21)
Aug. 28 Jeremiah Doss (23)	Sept.19 Chris Carpenter (20)	Oct. 21 Jackson Anderson (19)	Nov. 19 Frank Fillip (22)	Dec. 14 Nigel Bethel (22)
Aug. 28 Caleb Fauria (20)	Sept.19 Chris Carpenter (20)	Oct. 22 J.T. Shrout (22)	Nov. 19 Nate Landman (23)	Dec. 15 Justin Jackson (23)
Aug. 31 Brady Russell (23)	Sept.20 Trevor Woods (19)	Oct. 23 *Jaylon Jackson (23)	Nov. 19 Tyas Martin (19)	Dec. 17 Isaiah Lewis (23)
Sept. 1 Devin Grant (22)	Sept.24 Edgar Amaya (19)	Oct. 23 *Dimitri Stanley (22)	Nov. 20 *Curtis Appleton (22)	Dec. 18 Karl Dorrell (58)
Sept. 2 Daniel Arias (23)	Oct. 2 Trustin Oliver (20)	Oct. 23 *Jayle Stacks (22)	Nov. 27 Kaylin Moore (19)	Dec. 28 Deion Smith (22)
Sept. 3 *Mac Willis (21)	Oct. 4 Evan Price (22)	Nov. 9 Chris Reinert (36)	Dec. 3 Robert Barnes (23)	Dec. 28 Keith Miller III (20)
Sept. 5 Joshka Gustav (22)	Oct. 8 Kanaan Turnbull (22)	Nov. 10 Joshua Jynes (22)	Dec. 3 Gerad Lichtenhan (20)	Dec. 29 Bryan Cook (45)
Sept. 7 Devin Lynch (23)	Oct. 9 Austin Smith (19)	Nov. 11 Austin Dahlke (19)	Dec. 8 Brendon Lewis (20)	Jan. 2 Jamar Montgomery (22)
Sept. 8 Zion Magalei (19)	Oct. 12 Darrin Chiaverini (44)	Nov. 14 Noah Fenske (22)	Dec. 8 Tyrin Taylor (19)	
Sent 12 Tommy Notarainni (20)	Oct 14 Colby Pursell (23)	Nov 15 Alec Pell (21)	Dec 11 Blavne Toll (19)	

<sup>-</sup>Cotton Bowl; **b**—Big 12 Championship at Houston; **c**—in Denver (\*—wore black helmets).





#### **2021 SPECIAL GAMES/WEEKENDS**

The tentative list of special games/weekends at Folsom Field this fall:

Sept. 11 (Texas A&M in Denver): First Responder Appreciation

**Sept. 18 (Minnesota):** Cross Country & Track Reunion; Extra Yard for Teachers

Men's Golf, Lacrosse Alumni Weekends

Oct. 2 (USC): Family Weekend; Honorary C Award Ceremony; Michael Westbrook College FB HOF Recognition Oct. 16 (Arizona): Living Legends; '71 Astro-Bluebonnet Team Reunion; Ski Ball, Women's Soccer Alumnae Weekend

Nov. 6 (Oregon State): Homecoming, Athletic Hall of Fame Volleyball Alumnae Weekend Military Appreciation

Nov. 20 (Washington): Senior Day;

#### **PAC-12 BOWL AGREEMENTS FOR 2021**

Here are the current Pac-12 Conference bowl agreements (all times mountain; order not confirmed):

- #1 Rose Bowl presented by Northwestern Mutual (Pasadena; ESPN: Jan. 1 if in CFP semifinal, 3:00 p.m.; otherwise, see below).
- #2 Valero Alamo (San Antonio; ESPN: Dec. 29 vs. Big 12, 7:15 p.m.)
- #3/4 San Diego CCU Holiday (San Diego; FOX: Dec. 28 vs. ACC, 6:00 p.m.)
- #3/4 SRS Distribution Las Vegas (Las Vegas; ESPN: Dec. 30 vs. SEC, 8:30 p.m.)
- # 5 Tony the Tiger Sun (El Paso; CBS: Dec. 31 vs. ACC/Notre Dame; 10:30 a.m.)
- # 6 Jimmy Kimmel LA (Los Angeles; ABC: Dec. 18 vs. Mountain West #1, 5:30 p.m.)
- # 7 San Francisco Bowl (Santa Clara: Dec. TBD vs. Big Ten, TBA)
- # 8 One of the following ESPN Bowls will be the Pac-12's 8th bowl option: Lockheed Martin Armed Forces (Fort Worth; ESPN: Dec. 22 vs. At-Large, night) Union Home Mortgage Gasparilla (Tampa; ESPN: Dec. 23 vs. At-Large, 5:00 p.m.)

SERVEPRO First Responder (Dallas; ESPN: Dec. 28 vs. At-Large, 1:15 p.m.)

**Note:** If the Pac-12 champion is in the top four of the College Football Playoff poll following the 2021 season it would play in either the Cotton or Orange bowls (both Jan. 1) as a participant in the CFP semifinals. If the champion is not among those four, it will play in the Rose.

#### WHO IS/HAS BEEN IN ON OFFENSE & DEFENSE

The last Buff to play on both sides of the ball was **OLB Carson Wells**, who played some fullback late in 2018 (three snaps, picking up two touchdown block credits) ... **George Frazier**, as he did his freshman year in 2014, appeared on both offense (TE/FB) and defense (DE) as senior in 2017 (he played 506 total snaps between offense, defense and special teams). In 2014, he played both defensive end and fullback for the first time against Arizona State, becoming the first Buff to appear on both sides of the ball since 2005 in the process, and continued to do so the remainder of the season. Otherwise, you have to go back to the 2008 season, when **Eugene Goree** was on-call to do so, as the redshirt frosh was both a DT and an OG during the second half of the season; he did appear on both sides of the ball but not in the same game. Through the years, there have been a few players who wind up playing on both sides of the ball in the same game: **DT John Guydon** (DT/OG at Texas on October 15, 2005) and that was the first time it happened other than a gimmick here or there since **WR Michael Westbrook** played a series at safety against Baylor in 1993 (linemen **DE James Garee**, **DT Sam Wilder** and **DT Justin Bannan** all appeared on offense, catching one pass each). **CB Ben Kelly** tried tailback in 1999 at Texas Tech; he finished with three yards on one carry (a nice 5-yard run was wiped out by a penalty). Between 1994 and 2005, several Buffs played on both sides of the ball, as offensive linemen often played on the goal line or short yardage defense units—**OG Heath Irwin, OG Clint Moore, OG Chris Naeole, OT Melvin Thomas** and **OG Brad Bedell** all did it at one time or another between 1993 and 1998. In 1990, **OLBs Alfred Williams** and **Kanavis McGhee** played some tight end in a 64-3 win over Kansas State (Williams caught a pass for 17 yards).

#### **SUPER BOWL BUFFALOES**

In 2020, 247Sports looked at all 108 rosters of the 54 Super Bowls and developed an all-time list of the schools that have the most players appear in the game *(results for SB55 were not updated)*. Colorado came in tied for 10th with LSU and Ohio State with 93 players (Buffs have won a total of 52 Super Bowl rings). Topping the list was Miami-Fla. with 122, followed by USC (120), Michigan (114), UCLA (112), Penn State (110), Notre Dame (105), Tennessee (102), Georgia and Nebraska (96). Next after the Buffs from the Pac-12 were Stanford (16th, 84), California (17th, 83), Arizona State (19th, 75) Oregon (23rd, 71) and Washington (28th, 65).

**SUPER BOWL SCORING.** In the 55 Super Bowls, Colorado is tied for 21st in producing points with 37: **WR Cliff Branch** scored 18 for the Raiders, **PK Mason Crosby** seven for the Packers, **FB Cullen Bryant** six for the Rams and **WR Boyd Dowler** six for the Packers. The all-time list:

Miami, Fla.	84	Stanford	54	USC	42	LSU	32	BYU	24
Penn State	81	Memphis	50	UCLA	39	Georgia Tech	31	Cincinnati	24
Florida	68	Mississippi Valley State	48	North Carolina State	38	Michigan	30	Kansas	24
California	66	Illinois	45	Wisconsin	38	Oklahoma State	30	Kansas State	24
Notre Dame	64	Michigan State	45	COLORADO	37	Syracuse	30	Louisiana Tech	24
Texas Tech	62	Oklahoma	44	Florida State	37	Wyoming	30	Tulane	24
Georgia	61	Arizona	42	Pittsburgh	34	South Carolina	28	North Carolina	24
Nebraska	54	Ohio State	42	South Dakota State	34	Minnesota	25		

#### WHY CU AND NOT UC?

A question often asked of many former Big Eight schools: Why is it the University of Colorado, but the moniker is CU and not UC? (The same applies at Kansas—KU, Missouri—MU, Nebraska—NU and Oklahoma—OU). "Midwestern casualness," said CU historian, the late Fred Casotti. It has always been this way at Colorado, for whatever reason, and at the other four—but seemingly nowhere else in the USA (except for Tulsa, but its midwest, too). In the 1950s, there was a concerted effort to eliminate the use of "CU" on the Boulder campus, both as a symbol and in speech, but Casotti said that no one would buy into it. "Nobody would change," he said. "It's easier to say than U of C, UC sounds like slang or something (as in 'you see'), and it was traditional. By trying to eliminate it, they reinforced it."

#### **HISTORY OF THE END ZONE "COLORADO"**

As in the south end zone, that is. In 1967, the stadium was lowered when the track was removed, and that area remained basically a dirt hill. Former long-time senior associate A.D. **Jon Burianek** said that we tried to grow grass and bushes there, but none took. The first artificial field was installed during the summer of 1971, and that area was then covered with asphalt and the large, block COLORADO was painted on it, then in all-white block lettering. Trim was later added, and at one time, when blue was one of the school colors, the end zone as well was painted blue instead of the familiar black.





# NOTABLE PERFORMANCES: THE LAST TIME

## <u>INDIVIDUAL</u>

INDIVIDUAL		
Kickoff Return For A Touchdown	Colorado: Opponent:	Nelson Spruce vs. Cal in Boulder, Nov. 16, 2013 (onside, 46 yards; otherwise: M. Mosley vs. Utah, Nov. 23, 2012, 100 yds) Reggie Dunn, Utah in Boulder, Nov. 23, 2012 (100 yards).
Punt Return For A Touchdown	Colorado: Opponent:	Brenden Rice vs. Utah in Boulder, Dec. 12, 2020 (81 yards).  Dermari Simpkins, Utah at Salt Lake City, Nov. 30, 2016 (66 yards).
Interception Return For A Touchdown	Colorado:	Dante Wigley vs. Oregon State in Boulder, Oct. 27, 2018 (27 yards).
Fumble Return/Recovery For A Touchdown	Opponent: Colorado:	Darren Hall, San Diego State in Boulder, Nov. 28, 2020 (57 yards, TD).  Mustafa Johnson vs. Colorado State in Denver, Aug. 30, 2019 (9 yards).
Blocked Punt Return For A Touchdown	Opponent: Colorado:	Tra'Mayne Bondurant, Arizona at Tucson, Nov. 8, 2014 (22 yards).  Lawrence Vickers vs. Washington State at Seattle, Sept. 11, 2004 (0 yards).
	Opponent:	Grant Perry, Michigan at Ann Arbor, Sept. 17, 2016 (6 yards).
Blocked Field Goal Return For A Touchdown	Colorado: Opponent:	Has not occurred.  Max Bergen, Stanford at Palo Alto, Oct. 8, 2011 (75 yards; first-ever against Colorado)
Blocked Punt	Colorado:	Alex Fontenot vs. California at Berkeley, Nov. 24, 2018 and vs. Utah in Boulder, Nov. 17, 2018. Khaylan Thomas, Arizona State at Tempe, Nov. 4, 2017.
Blocked PAT Kick	Opponent: Colorado:	Terrance Lang vs. Oregon State in Boulder, Oct. 27, 2017.
Blocked Field Goal	Opponent: Colorado:	Jordan Jackson, Air Force in Boulder, Sept. 14, 2019 (kicker: James Stefanou)  Mark Perry vs. San Diego State in Boulder, Nov. 28, 2020.
	Opponent:	Quentin Lake, UCLA in Boulder, Nov. 2, 2020 (second one in game).
Offensive Lineman To Score A Touchdown	Colorado: Opponent:	Alex Kelley vs. Colorado State in Denver, Sept. 2, 2016 (recovered fumble in end zone).  Has not occurred.
Defensive Two-Point Conversion	Colorado:	Greg Biekert vs. Nebraska in Boulder, Nov. 2, 1991.
300 Yards Total Offense	Opponent: Colorado:	Has not occurred. 301, Jarek Broussard vs. Arizona at Tucson, Dec. 5, 2020 (301 rusb, 0 pass).
(00 V. 1. W. (1 0 0 0 0 0 0 0 0 0 0 0 0 0 0 0 0 0 0	Opponent:	363, Davis Mills, Stanford at Palo Alto, Nov. 14, 2020 (327 pass, 36 rusb).
400 Yards Total Offense	Colorado: Opponent:	416, Steven Montez vs. Southern California in Boulder, Nov. 11, 2017 (376 pass, 40 rusb). 412, Dorian Thompson-Robinson, UCLA in Boulder, Nov. 7, 2020 (303 pass, 109 rusb).
100 Yards Rushing	Colorado:	301, Jarek Broussard vs. Arizona at Tucson, Dec. 5, 2020 (25 attempts).
200 Yards Rushing	Opponent: Colorado:	183, Bijan Robinson, Texas at San Antonio (Alamo Bowl), Dec. 29, 2020 (10 attempts). 301, Jarek Broussard vs. Arizona at Tucson, Dec. 5, 2020 (25 attempts).
200 V. J. D. J	Opponent:	327, Khalil Tate, Arizona in Boulder, Oct. 7, 2017 (14 attempts).
300 Yards Rushing	Colorado: Opponent:	301, Jarek Broussard vs. Arizona at Tucson, Dec. 5, 2020 (25 attempts). 327, Khalil Tate, Arizona in Boulder, Oct. 7, 2017 (14 carries).
Three Touchdowns Rushing	Colorado: Opponent:	3, Jarek Broussard vs. UCLA in Boulder, Nov. 7, 2020. 3, Cyrus Habibi-Likio, Oregon at Eugene, Oct. 11, 2019.
Four Touchdowns Rushing	Colorado:	4, Michael Adkins II vs. Charleston Southern in Boulder, Oct. 19, 2013.
Two 100-Yard Rushers	Opponent: Colorado:	4, Khalil Tate, Arizona in Boulder, Oct. 7, 2017.  Phillip Lindsay (31-144) and Sefo Liufau (23-108) vs. Washington State in Boulder, Nov. 19, 2016.
- Iwo Iwo-Iaru Rushers	Opponent:	Michael Wiley (9-126) and Gary Brightwell (20-113), Arizona at Tucson, Dec. 5, 2020.
Three 100-Yard Rushers	Colorado: Opponent:	Jon Keyworth (18-124), Paul Arendt (23-116) and Ward Walsh (15-101), vs. Air Force at USAFA, Nov. 21, 1970.  David Overstreet (18-258), Darrell Shepard (3-151) and George Rhymes (9-110), Oklahoma in Boulder, Oct. 4, 1980.
300 Yards Passing	Colorado:	324, Steven Montez vs. Southern California in Boulder, Oct. 25, 2019 (27-of-43).
400 Yards Passing	Opponent: Colorado:	327, Davis Mills, Stanford at Palo Alto, Nov. 14, 2020 (31-of-56). 455, Sefo Liufau vs. California at Berkeley, Sept. 27, 2014 (46-of-67).
	Opponent:	406, Kedon Slovis, Southern California in Boulder, Oct. 25, 2019 (30-of-44).
Three Touchdowns Passing	Colorado: Opponent:	3, Steven Montez vs. Southern California in Boulder, Oct. 25, 2019. 4, Casey Thompson, Texas at San Antonio (Alamo Bowl), Dec. 29, 2020.
Four Touchdowns Passing	Colorado:	4, Steven Montez vs. Colorado State in Denver, Aug. 31, 2018.
Five Touchdowns Passing	Opponent: Colorado:	4, Casey Thompson, Texas at San Antonio (Alamo Bowl), Dec. 29, 2020. 7, Sefo Liufau vs. California at Berkeley, Sept. 27, 2014 ( <b>school record</b> ).
	Opponent:	5, Khalil Tate, Arizona at Tucson, Nov. 2, 2018.
Three Interceptions Thrown	Colorado: Opponent:	4, Steven Montez vs. Oregon at Eugene, Oct. 11, 2019. 3, Ryan Burns, Stanford at Palo Alto, Oct. 22, 2016.
Four Interceptions Thrown	Colorado:	4, Steven Montez vs. Oregon at Eugene, Oct. 11, 2019.
10 Receptions	Opponent: Colorado:	4, Graham Harrell, Texas Tech at Lubbock, Oct. 27, 2007.  10, Tony Brown vs. Arizona in Boulder, Oct. 5, 2019 (141 yards).
100 Yanda Dagaining	Opponent:	11, Isaiah Hodgins, Oregon State in Boulder, Oct. 27, 2018 (146 yards).
100 Yards Receiving	Colorado: Opponent:	126, Dimitri Stanley vs. Stanford at Palo Alto, Nov. 14, 2020 (6 receptions).  126, Greg Dulcich, UCLA in Boulder, Nov. 7, 2020 (4 receptions).
200 Yards Receiving	Colorado: Opponent:	211, Laviska Shenault vs. Colorado State in Denver, Aug. 31, 2018 <i>(11 receptions).</i> 208, Rvan Broyles, Oklahoma at Norman, Oct. 30, 2010 <i>(9 receptions).</i>
Two Touchdowns Receiving	Colorado:	2, K.D. Nixon vs. Southern California in Boulder, Oct. 25, 2019.
Three Touchdowns Receiving	Opponent: Colorado:	2, Bijan Robinson and Joshua Moore, Texas at San Antonio (Alamo Bowl), Dec. 29, 2020 . 3, Tony Brown vs. Arizona State at Tempe, Sept. 21, 2019.
	Opponent:	3, Nelson Agholor, Southern California at Los Angeles, Oct. 18, 2014.
Two 100-Yard Receivers	Colorado: Opponent:	Laviska Shenault (11-211) and K.D. Nixon (6-112) vs. Colorado State in Denver, Aug. 31, 2018. Michael Pittman (7-156) and Tyler Vaughns (8-104), Southern California in Boulder, Oct. 25, 2019.
100-Yard Rusher & Receiver	Colorado:	Jarek Broussard (27-121) rushing & Dimitri Stanley (6-126 receiving) vs. Stanford at Palo Alto, Nov. 14, 2020.
100-Yard Rusher & Receiver (same player)	Opponent: Colorado:	Dorian Thompson-Robinson (9-109 rushing) & Greg Dulcich (4-126 receiving), UCLA in Boulder, Nov. 7, 2020.  Cortlen Johnson (27-172 rushing; 6-105 receiving), vs. Iowa State at Ames, Nov. 10, 2001.
(omno prayor)	Opponent:	Has not occurred.





# The Last Time, continued...

		- Control of the Cont
Four Touchdowns In A Game	Colorado:	4, Laviska Shenault vs. Arizona State in Boulder, Oct. 8, 2017 (2 rushing, 2 receiving).
Four Field Goals In A Game	Opponent: Colorado:	4, Khalil Tate, Arizona in Boulder, Oct. 7, 2017 (4 rushing). 4, Will Oliver vs. Colorado State in Denver, Sept. 1, 2013.
rour rieiu Goais III A Gaine	Opponent:	4, Jordan Choukair, Oregon State at Corvallis, Oct. 14, 2017.
50-Yard Field Goal	Colorado:	4, Johan Choukan, Oregon State at Corvains, Oct. 14, 2017.  53, James Stefanou vs. Arizona State at Tempe, Nov. 4, 2017.
50-1aru Ficiu Goai	Opponent:	53, Cameron Dicker, Texas at San Antonio (Alamo Bowl), Dec. 29, 2020.
Two Interceptions In A Game	Colorado:	2, Mikial Onu vs. Colorado State in Denver, Aug. 30, 2019.
I wo interceptions in A dame	Opponent:	2, Anthony Pandy, Arizona at Tucson, Dec. 5, 2020.
Three Interceptions In A Game	Colorado:	3, Terrence Wheatley vs. Texas Tech at Lubbock, Oct. 27, 2007.
Three interceptions in a dame	Opponent:	3, Philip Thomas, Fresno State at Fresno, Sept. 15, 2012.
Four Interceptions In A Game	Colorado:	Has not occurred.
Tour interceptions in it dume	Opponent:	4, Frank Nelson, Utah at Salt Lake City, Nov. 2, 1946.
Three Quarterback Sacks In A Game	Colorado:	3 (for 10 yards), Nate Landman vs. San Diego State in Boulder, Nov. 28, 2020.
I m oo quartersuun suum m n omme	Opponent:	4 (for 31 yards), Vilas Fauonuku, Utah at Salt Lake City, Nov. 28, 2015.
Four Quarterback Sacks In A Game	Colorado:	4½ (for 46), Ron Woolfork vs. Iowa in Boulder, Sept. 26, 1992.
	Opponent:	4 (for 31 yards), Vilas Fauonuku, Utah at Salt Lake City, Nov. 28, 2015.
TEAM	**	
TEAM	0.1.1	(0.0 NIL H.O I. D. II. O
Shut Out (Defensive)	Colorado:	Game: 48-0, vs. Nicholls State in Boulder, Sept. 26, 2015.
		Through 3rd Qtr: 37-0, vs. Colorado State in Denver, Sept. 2, 2016.
	0	At Half: 13-0, vs. Washington in Boulder, Nov. 23, 2019.
	Opponent:	Game: 0-28, by Washington State at Pullman, Oct. 21, 2017.
		Through 3rd Qtr: 0-21, by Washington State at Pullman, Oct. 21, 2017.
Safety	Colorado:	At Half: 0-17, by Nebraska in Boulder, Sept. 7, 2019. vs. Oregon in Boulder, Oct. 22, 2011 (Terrel Smith tackled Cliff Harris in end zone).
Salcty	Opponent:	by Stanford at Palo Alto, Oct. 22, 2016 (Sefo Liufau ran out of back of end zone).
Held To No Offensive Touchdowns	Colorado:	by Oregon at Eugene, Oct. 11, 2019.
neid to No offensive fouchdowns	Opponent:	San Diego State in Boulder, Dec., 5, 2020; Texas State in Boulder, Sept. 9, 2017; Colorado State in Denver, Sept. 1, 2017
30 First Downs In A Game	Colorado:	30, vs. Northern Colorado in Boulder, Sept. 16, 2017.
Jo That Downs in A dame	Opponent:	30, by Southern California in Boulder, Oct. 25, 2019.
Held Under 10 First Downs	Colorado:	9, by Washington at Santa Clara, Pac-12 Championship Game, Dec. 2, 2016.
ned chact to that bowns	Opponent:	7, vs. Arizona State in Boulder, Oct. 15, 2016.
500 Yards Total Offense In A Game	Colorado:	525, vs. UCLA in Boulder, Nov. 7, 2020 (264 rush, 261 pass).
700 <b>111 1</b> 10 <b>1 0111 0110100 111 11 011110</b>	Opponent:	518, by Southern California in Boulder, Oct. 25, 2019 (112 rush, 406 pass).
600 Yards Total Offense In A Game	Colorado:	603, vs. Washington State in Boulder, Nov. 19, 2016 (258 rush, 345 pass).
	Opponent:	638, by Texas at San Antonio (Alamo Bowl), Dec. 29, 2020 (303 rush, 335 pass).
Held Under 200 Yards Total Offense In A Game	Colorado:	196, by Utah in Boulder, Nov. 17, 2018 (34 rush, 162 pass).
	Opponent:	155, San Diego State in Boulder, Nov. 28, 2020 (79 rush, 76 pass).
Held Under 100 Yards Total Offense In A Game	Colorado:	76, by Stanford in Boulder, Nov. 3, 2012 (-21 rush, 97 pass).
	Opponent:	96, Idaho State in Boulder, Sept. 10, 2016 (29 rush, 67 pass).
300 Yards Rushing In A Game	Colorado:	407, vs. Arizona at Tucson, Dec. 5, 2020.
	Opponent:	303, by Texas at San Antonio (Alamo Bowl), Dec. 29, 2020.
400 Yards Rushing In A Game	Colorado:	407, vs. Arizona at Tucson, Dec. 5, 2020.
	Opponent:	413, by Arizona in Boulder, Oct. 7, 2017.
500 Yards Rushing In A Game	Colorado:	502, vs. Missouri in Boulder, Nov. 11, 2000.
	Opponent:	516, by Missouri at Columbia, Oct. 6, 1984.
Held Under 100 Yards Rushing In A Game	Colorado:	60, by Utah at Salt Lake City, Nov. 30, 2019 (31 attempts; included five sacks for 30 yards).
(00 V - 1 - D 1 - 1 - 1 - 0	Opponent:	79, vs. San Diego State in Boulder, Nov. 28, 2020 (31 attempts; included four sacks for 10 yards).
400 Yards Passing In A Game	Colorado:	401, vs. Arizona State at Tempe, Oct. 10, 2015.
500 Vanda Bassing In A Camp	Opponent: Colorado:	406, by Southern California in Boulder, Oct. 25, 2019. 533, vs. NE Louisiana in Boulder, Sept. 16, 1995.
500 Yards Passing In A Game	Opponent:	523, by Fresno State at Honolulu, Dec. 25, 1993 ( <i>Aloba Bowl</i> ; only time ever vs. Colorado)
Held Under 100 Yards Passing In A Game	Colorado:	92, by Arizona at Tucson, Dec. 5, 2020.
Tiers Chuci 100 iai us i assing in A Gaine	Opponent:	76, vs. San Diego State in Boulder, Nov. 28, 2020.
Averaged Over Eight Yards Per Play	Colorado:	9.17, vs. Colorado State in Boudaer, Nov. 20, 2020.
	Opponent:	9.38, by Texas at San Antonio (Alamo Bowl), Dec. 29, 2020 (68-638).
Held Under Three Yards Per Play	Colorado:	2.93, by Utah in Boulder, Nov. 17, 2018 (67-196).
	Opponent:	2.63, vs. San Diego State in Boulder, Nov. 28, 2020 (59-155).
Four Interception Game	Colorado:	4, vs. Texas Tech at Lubbock, Oct. 27, 2007.
	Opponent:	4, by Oregon at Eugene, Oct. 11, 2019.
Five Interception Game	Colorado:	5, vs. Texas Tech at Lubbock, Nov. 1, 2003.
	Opponent:	5, by Oklahoma in Boulder, Oct. 17, 1992.
Six Quarterback Sacks	Colorado:	6 (for 33 yards), vs. Nebraska in Boulder, Sept. 7, 2019.
	Opponent:	7 (for 43 yards, by Nebraska at Lincoln, Sept. 8, 2018.
Forced Six (Five) Lost Opponent Fumbles	Colorado:	6, vs. Kansas State in Boulder, Oct. 22, 1983 (5 vs. Nebraska in Boulder, Nov. 26, 1999)
	Opponent:	6, by Nebraska at Lincoln, Oct. 25, 1975 (5 by Oklahoma State at Stillwater, Nov. 8, 1980).
Forty-Minute Time of Possession Game	Colorado:	41:05, vs. UCLA at Pasadena, Oct. 31, 2015.
	Opponent:	41:46, by Washington State in Boulder, Nov. 10, 2018.
Turnover-Free Game	Colorado:	vs. UCLA in Boulder, Nov. 7, 2020.
	Opponent:	by Texas at San Antonio (Alamo Bowl), Dec. 29, 2020.
Did Not Punt	Colorado:	vs. Iowa State in Boulder, Nov. 19, 1994.
	Opponent:	by Washington at Seattle, Nov. 9, 2013 (just second time since 1983; Baylor in 2010).
Recovered Own Onside Kick	Colorado:	vs. Southern California at Los Angeles (Kyle Trego), Oct. 13, 2018; <i>0-of-last-3 (2-of-last 10 back to 2014)</i> .
	Opponent:	by California in Boulder, Nov. 16, 2013; <i>0-of-last-6.</i>



#### **CAREER SINGLE GAME BESTS**

#### **CURTIS APPLETON, OLB**

Total Tackles-1, at Stanford, 11/28/20

Solo Tackles— N/A

Interceptions— 1, vs. San Diego State, 11/28/20

Pass Deflections— N/A

DANIEL ARIAS, WR

Receptions - 2, twice (last: vs. Utah, 12/12/20) Receiving Yards—38, vs. UCLA, 11/07/20

Long Reception— 38, vs. UCLA, 11/07/20
Receiving TDs— 1, twice (last: at Utah, 1130/19)

#### **ROBERT BARNES, ILB**

Total Tackles-N/A Solo Tackles—N/A

Tackles For Loss-N/A

QB Sacks-N/A

Third Down Stops-

#### **COLE BECKER, PK**

Field Goals Made-N/A Field Goals Attempted—N/A

Long Field Goal-N/A PAT Made - N/A

#### **MAURICE BELL, WR**

Receptions -- 5, vs. UCLA, 11/07/20

Receiving Yards—46, vs. Utah, 12/12/20

Long Reception— 26, vs. Texas (Alamo Bowl), 12/29/20 Receiving TDs— 1, vs. Utah, 12/12/20

#### **MEKHI BLACKMON, CB**

Total Tackles— 4, four times (last: vs. SDSU, 11/28/20)

Solo Tackles— 4, twice (last: vs. Colorado State, 8/30/19)

Interceptions— 1, vs. Utah, 12/12/20

Pass Deflections—2, twice (last: vs. Texas (Alamo), 12/29/20

#### **JAREK BROUSSARD, TB**

Rushing Attempts— 32, vs. San Diego State, 11/28/20

Rushing Yards— 301, at Arizona, 12/5/20 Long Run— 75, at Arizona, 12/5/20

Rushing TDs-3, vs. UCLA, 11/07/20

**Receptions**— 3, vs. Utah, 12/12/20

Receiving Yards—21, vs. UCLA, 11/07/20 Long Reception— 21, vs. UCLA, 11/07/20
CHRIS CARPENTER, WR

Receptions— N/A

Receiving Yards— N/A

Long Reception— N/A Receiving TDs— N/A

#### **ASHAAD CLAYTON, TB**

Rushing Attempts— 4, at Arizona, 12/5/20

Rushing Yards— 24, at Arizona, 12/5/20

Long Run— 17, at Arizona, 12/5/20

Rushing TDs— 2, at Arizona, 12/5/20

### **ALEX FONTENOT, TB**

Rushing Attempts— 25, at Arizona State, 9/21/19 Rushing Yards— 125, Colorado State, 8/30/19

Long Run-32, Colorado State, 8/30/19 (TD)

Rushing TDs-3, Colorado State, 8/30/19

Receptions - 5, twice (last: vs. Southern California, 10/25/19)

Receiving Yards— 34, vs. Arizona, 10/05/19 Long Reception-19, vs. Arizona, 10/05/19

#### **CHRISTIAN GONZALEZ, CB**

Total Tackles— 6, at Stanford, 11/14/20
Solo Tackles— 5, twice (last: vs. Texas (Alamo Bowl), 12/29/20

Interceptions— N/A

Pass Deflections-3, vs. Texas (Alamo Bowl), 12/29/20

#### **JAYLON JACKSON, WR**

Receptions -- 6, at Arizona, 11/02/18

Receiving Yards— 57, vs. Nebraska, 9/07/19

Long Reception— 57, vs. Nebraska, 9/07/19
Receiving TDs— 1, vs. San Diego State, 11/28/20

#### JANAZ JORDAN, DT

Total Tackles- 6, vs. Texas (Alamo Bowl), 12/29/20 Solo Tackles— 2, at Arizona, 12/05/20, vs. Utah, 12/12/20

QB Sacks-N/A

#### Third Down Stops-N/A **NATE LANDMAN, ILB**

Total Tackles- 19, vs. Utah, 11/17/18

**Solo Tackles**— 16, at Oregon, 10/11/19

Tackles For Loss— 4, vs. San Diego State, 11/28/20

QB Sacks-3, vs. San Diego State, 11/28/20

Third Down Stops—4, thrice (last: at Arizona, 12/05/20)

Pass Deflections-3, at California, 11/24/18

Interceptions-1, thrice (last: vs. Washington, 11/23/19)

#### **JACK LAMB, ILB**

Total Tackles— N/A Solo Tackles—N/A

Tackles For Loss-N/A

QB Sacks— N/A Third Down Stops-N/A

## **TERRANCE LANG, DE**

Total Tackles-7, at UCLA, 11/02/19

Solo Tackles-5, vs. Washington, 11/23/19

QB Sacks— 1, eight times (last: at Arizona, 12/05/20)

Third Down Stops— 2, thrice (last: at Arizona, 12/05/20)

#### MONTANA LEMONIOUS-CRAIG, WR

Receptions-1, vs. Texas (Alamo Bowl), 12/29/20

Receiving Yards— 15, vs. Texas (Alamo Bowl), 12/29/20

Long Reception— 15. vs. Texas (Alamo Bowl), 12/29/20

Receiving TDs— N/A

#### **BRENDON LEWIS, QB**

Pass Attempts— 10, vs. Texas (Alamo Bowl), 12/29/20 Pass Completions— 6, vs. Texas (Alamo Bowl), 12/29/20

Passing Yards— 95, vs. Texas (Alamo Bowl), 12/29/20

TD Passes-N/A

Long Pass-26, vs. Texas (Alamo Bowl), 12/29/20

Interceptions— N/A

Rating (min 10 att.) — 139.8, vs. Texas (Alamo Bowl), 12/29/20

Rushing Yards—73, vs. Texas (Alamo Bowl), 12/29/20

Long Run—44. vs. Texas (Alamo Bowl), 12/29/20

**ISIAIH LEWIS, S** 

Total Tackles-9, at Arizona, 12/05/20

Solo Tackles— 5, twice; last: vs. Texas (Alamo Bowl), 12/29/20

Third Down Stops— 3, twice (last: at Arizona, 12/05/20)

Interceptions— N/A

Pass Deflections-3, vs. UCLA, 11/07/20

#### MATT LYNCH, TE

Receptions-1, twice (last: vs. Stanford, 11/14/20)

Receiving Yards— 6, at Stanford, 11/14/20

Long Reception— 6, at Stanford, 11/14/20

Receiving TDs— N/A

### **CHRIS MILLER, S**

Total Tackles— 4, thrice (last: at Arizona State, 9/21/19)

Solo Tackles— 3, twice (last: at Arizona State, 9/21/19)

Interceptions-1, vs. Nebraska, 9/07/19

Pass Deflections-1, twice (last: at Arizona St., 9/21/19)

#### **JAMAR MONTGOMERY, OLB**

Total Tackles-4, vs. Texas (Alamo Bowl), 12/29/20

Solo Tackles— 4, vs. Texas (Alamo Bowl), 12/29/20

QB Sacks-1, vs. Southern California, 10/25/19

Third Down Stops— N/A

## **MARK PERRY, S**

Total Tackles - 3, five times (last: at Arizona, 12/05/20)

Solo Tackles-3, twice (last: at Arizona, 12/05/20

Interceptions— N/A

Pass Deflections— 1, four times (last: at Stanford, 11/14/20)

#### **EVAN PRICE, PK**

Field Goals Made-3, vs. Stanford, 11/09/19

Field Goals Attempted - 3, thrice (last: vs. UCLA, 11/07/20)

Long Field Goal—45, vs. UCLA, 11/07/20

#### PAT Made - 5, at Stanford, 11/14/20 **BRENDEN RICE, WR**

Receptions— 2, twice (last: vs. San Diego State, 11/28/20)

Receiving Yards— 61, vs. Utah, 12/12/20

Third Down Stops-1, at Arizona State, 9/21/19

Long Reception— 61, vs. Utah, 12/12/20 (TD)
Receiving TDs— 1, twice (last: vs. Utah, 12/12/20)

#### **NA'IM RODMAN, DL**

Total Tackles— 3, vs. Washington, 11/23/19
Solo Tackles— 1, 4 times (last: vs. Washington, 11/23/19)

QB Sacks— N/A

**BRADY RUSSELL, TE** 

Receptions -- 5, vs. UCLA, 11/07/20 Receiving Yards-77, vs. UCLA, 11/07/20

Long Reception—34, vs. UCLA, 11/07/20

Receiving TDs—1, thrice (last: vs. UCLA, 11/07/20)

**JALEN SAMI, DT** Total Tackles-5, twice (last: at Utah, 11/30/19)

Solo Tackles— 4, Washington, 11/23/19

QB Sacks— 1, at Utah, 11/30/19 (two ½ sacks)

#### Third Down Stops— 1, 4 times (last: at Arizona, 12/05/20) C.J. SCHMANSKI, TE

Receptions-2, vs. San Diego State, 11/28/20

Receiving Yards-9, at Arizona, 12/5/20

Long Reception-9, at Arizona, 12/5/20

Receiving TDs-N/A

(for those who have regularly appeared in games)

#### **DEION SMITH, TB**

Rushing Attempts— 7, at Oregon, 10/11/19

Rushing Yards— 41, at Oregon, 10/11/19

Long Run— 18, at Oregon, 10/11/19

Rushing TDs-N/A

#### LA'VONTAE SHENAULT, WR

Receptions— 6, vs. San Diego State, 11/28/20

Receiving Yards— 64, vs. San Diego State, 11/28/20 Long Reception— 29, at Stanford, 11/14/20

Receiving TDs— N/A

J.T. SHROUT, QB

Pass Attempts— N/A

Pass Completions— N/A Passing Yards— N/A

TD Passes— N/A

Long Pass— N/A Interceptions-N/A

Rating (min 10 att.) - N/A

Rushing Yards— N/A

Long Run—N/A

#### **DIMITRI STANLEY, WR**

Receptions— 6, twice (last: at Stanford, 11/14/20)

Receiving Yards— 126, at Stanford, 11/14/20

Long Reception—55, at Stanford, 11/14/20 (TD)

Receiving TDs-1, twice (last, at Stanford, 11/14/20)

#### **BLAYNE TOLL, DE**

Total Tackles— N/A

Solo Tackles—N/A

Tackles For Loss-N/A QB Sacks-N/A

Third Down Stops-

**JONATHAN VAN DIEST, ILB** 

Total Tackles— 6, twice (last: vs. Utah, 12/20/20) Solo Tackles - 5, twice (last: vs. Utah, 12/20/20)

QB Sacks- 1, twice (last: vs. Nebraska, 9/07/19)

Third Down Stops-1, twice (last: vs. Colorado State, 8/30/19)

**JOSH WATTS, P** 

Punts-8, vs. San Diego State, 11/28/20 Average (min. 5 punts)— 45.0, at Arizona, 12/5/20 (5)

Long Punt— 60, vs. Texas (Alamo Bowl), 12/29/20

50-Plus— 1, thrice (last: vs. Utah, 12/12/20)

Inside-the-20-4, vs. San Diego State, 11/28/20

**CARSON WELLS, OLB** 

Total Tackles— 12, at Arizona, 12/20/20 Solo Tackles— 9, vs. Arizona, 10/05/19

Tackles For Loss-4, twice (last: at Arizona, 12/05/20) QB Sacks-2, thrice (last: vs. Texas (Alamo Bowl), 12/29/20

Third Down Stops— 4, at Arizona, 12/05/20

# Interceptions— 1, at UCLA in 2019 & vs. UCLA in 2020 MISTER WILLIAMS, ILB

Third Down Stons— N/A

Total Tackles— N/A

Solo Tackles— N/A OB Sacks-N/A



### **HOW THE BUFFS WERE BUILT (2016-present)**

#### FRESHMAN RECRUITS

#### 2016

†Chance Lytle †Colby Pursell

#### 2017

Maurice Bell Alex Fontenot #Jaylon Jackson Nate Landman Terrance Lang #Isaiah Lewis Chris Miller Jared Poplawski †Casey Roddick †Jalen Sami Jonathan Van Diest Carson Wells

#### 2018

Daniel Arias Jarek Broussard Frank Fillip †Joshka Gustav Joshua Jynes Kanan Ray Ray Robinson Deion Smith Dimitri Stanley

#### 2019

#Joe Davis Marvin Ham II

#Austin Johnson Lloyd Murray, Jr. #Alec Pell Mark Perry Na'im Rodman La'Vontae Shenault Jayden Simon Jake Wiley

#### 2020

Chris Carpenter Gerad Christian-Lichtenhan Ashaad Clayton Caleb Fauria Christian Gonzalez Devin Grant Carson Lee Montana Lemonious-Craig Brendon Lewis Keith Miller III Louis Passarello Toren Pittman Brenden Rice Jayle Stacks Alvin Williams Mister Williams

#### 2021

Edgar Amaya Jackson Anderson Allan Baugh Cole Becker #Drew Carter

#Zephaniah Maea Zion Magalei Tyus Martin Kaylin Moore #Erik Olsen Chase Penry Nikko Reed Ty Robinson Austin Smith #Tyrin Taylor Ryan Williams Trevor Woods

#### **WALK-ONS**

#### 2017

Nico Magri \*Brady Russell

#### 2018

\*Curtis Appleton John Deitchman Evan Price C.J. Schmanski

#### 2019

Derek Bedell Mac Willis

Michael Harrison Robert Ortega Jack Seavall

#### 2021

Austin Dahlke Tommy Deitchman Camden Dempsey #Steele Dubar Ben Finneseth Isaiah Harper Jack Hestera Noah Hubbard Matt Jacobsen Mason Maddox James Mott Tommy Notarainni #Charlie Offerdahl Ben Reznik Svre Stewart Katin Suprenant #Kanaan Turnbull Noah Wagner Cameron Warchuck Blake Weiher #Jordan Woolverton

## **FOUR YEAR TRANSFERS**

#### 2019

Nigel Bethel Anthony Lyle

#### 2020

^ \*Matt Lvnch #\*Josh Watts

#### 2021

^\*#Robert Barnes \*Noah Fenske ^ \*Jack Lamb #Geno Macias James Mott ^ \*#J.T. Shrout \*Blayne Toll ^\*Max Wray

### **JUNIOR COLLEGE TRANSFERS**

#### 2018

Mekhi Blackmon Kary Kutsch

#### 2019

#Jeremiah Doss #Janaz Jordan #Jamar Montgomery #Quinn Perry

#### 2020

#Justin Jackson #Jaylen Striker #Guy Thomas

#### 2021

#Trustin Oliver

\*—is on or has since been placed on scholarship; #—joined team in spring of year listed, otherwise joined in the fall; ^—graduate transfer (graduated from previous four-year institution); †—grayshirt (signed in that class but delayed enrollment until spring). +--no longer on team.

#### WESTBROOK SET FOR COLLEGE FOOTBALL HALL OF FAME INDUCTION



Some 27 years later, it still resonates and sends chills through CU football fans as if it happened just vesterday through the late Keith Jackson's call on ABC: "Stewart with time ... He lets it go ... He's got three people down there ... The ball's up in the air ... Caught! Touchdown! ... Caught by Westbrook for a touchdown! ... Incredible!" (https://www.youtube.com/watch?v=5Nt6HjqtJt8&t=87s).

On Sept. 24, 1994, Michael Westbrook cemented his name in CU and college football history with that catch, dubbed the "Miracle in Michigan." He was officially recognized as one of college football's all-time greats as he was selected for induction into the College Football Hall of Fame in its 2020 Class. He will become the ninth Buffalo enshrined in the Hall, joining Byron White (inducted in 1952), Joe Romig (1984), Dick Anderson (1993), Bobby Anderson (2006), Alfred Williams (2010), John Wooten (2012), Coach Bill McCartney (2013) and Herb Orvis (2016). Westbrook becomes the second player who was coached by McCartney to enter the Hall, joining Williams who played for him during his tenure as head coach (1982-94).

At the time of his graduation, he finished his career as CU's all-time leader in receptions (167), receiving yards

(2,548) and receiving touchdowns (19). Those numbers still remain fourth, third and seventh, respectively, a quarter century after he played, while his average of 15.3 yards per reception is the fourth-highest among the 36 players in CU history with 70 or more catches. He had eight career 100-yard games (six over 125) and was 11th in all-purpose yards (2,858) and 22nd in scoring (116 points). To this day, he remains tied for the school's most receptions in bowl games (14) and the leader in yards (283).

"I knew I had been on the ballot, and you anticipate getting in, but you never expect it so I kind of let my guard down a bit," Westbrook said. "Then I got the package from the Hall of Fame, and I'm like, "Wow!" I think back to those days, and it was such an awesome time in our lives," he continued. "You couldn't ask for a better situation to go through and succeed in. We had quality coaches, a great support staff and awesome teammates. Beginning with Coach Mac when he came to my high school and recruited me on the spot when he was there looking at someone else.


McCartney was pleased to hear that Westbrook will be joining him in the Hall of Fame. "He could have gone in before I did, you're only as good as the players you are privileged to coach," McCartney said. "I'm excited for Michael. He was a game changer, the real deal and looked the part. He was big, strong and fast. The defense always had to be concerned with where he lined up and he was nearly impossible to cover one-on-one. As a blocker, he was downright vicious, probably the best blocking receiver I've ever coached – and it was something he took great pride in. He's obviously known for the catch in Michigan, but he shouldn't be defined by it. He was so much more for us than that one play."






#### THREE BUFFALOES ONCE AGAIN ON COLLEGE FOOTBALL HALL OF FAME BALLOT

Garten, Hudson, Salaam appear on ballot for 2022 class







Three University of Colorado football players once again made the national ballot for the 2022 class that will be inducted into the College Football Hall of Fame, which the National Football Foundation (NFF) released on June 2.

Offensive guard **Joe Garten** (1987-90), defensive back **Chris Hudson** (1991-94) and tailback **Rashaan Salaam** (1992-94) appear on the ballot for the 2022 class, which will be announced early next year. All have advanced to the national ballot from the district selection process at least once before.

"It's an enormous honor to just be on the College Football Hall of Fame ballot considering more than 5.47 million people have played college football and only 1,038 players have been inducted," said NFF President & CEO **Steve Hatchell**. "The Hall's requirement of being a First-Team All-American creates a much smaller pool of about 1,500 individuals who are even eligible. Being in today's elite group means an individual is truly among the greatest to have ever played the game, and we look forward to announcing the 2022 College Football Hall of Fame Class early next year."

Garten was a two-time first-team All-American, consensus as a junior in 1989 and unanimous as a team captain and senior in 1990, when he finished as the runner-up for the Outland Trophy. He was a member of CU's Big Eight champion teams both years and the '90 consensus national championship team. The Buffaloes were 22-2-1 those two years, rising to No. 1 in the national polls late in both seasons.

Hudson, who played both safety and cornerback during his CU career, was a consensus first-team All-American as a senior in 1994, when he also won the Jim Thorpe Award as the nation's top defensive back. He is one of six Buffaloes in history to earn first-team All-Conference honors three times, at corner as a sophomore and senior and at free safety his junior year. He had 141 career tackles with 15 interceptions — second-most in CU annals — and 20 passes broken up. He helped CU to an 11-1 mark his last season despite playing the bulk of the year with a turf toe injury.

**Salaam**, CU's only Heisman Trophy winner, passed away on Dec. 5, 2016, became the fourth player to rush for 2,000 yards in a season at the time when he rambled for 2,055 yards in 1994. He also claimed the Doak Walker Award as the nation's top running back, the Walter Camp Trophy for the national player of the year and was a unanimous first-team All-American and first-team All-Big Eight, also selected the conference's offensive player of the year.

Other Buffaloes on the district ballot include **Eric Bieniemy** (tailback, 1987-90), **Deon Figures** (cornerback, 1988-92) and **Matt Russell** (linebacker, 1993-96). Bieniemy has previous advanced to the national ballot, but since he is an active coach in the NFL, he isn't eligible for selection until his coaching days are complete.

The 2020 and 2021 classes will be inducted this Dec. 7 in Las Vegas. CU's **Michael Westbrook** is a member of the 2020 class, and he will become the eighth Buffalo player to be enshrined, along with one coach, Bill McCartney. Westbrook will be honored with an on-field celebration by the NFF on Oct. 2 when CU hosts Southern California.

Previous CU players inducted include Byron White, Joe Romig, Bobby Anderson, Dick Anderson, Alfred Williams, John Wooten and Herb Orvis, along with one head coach, Bill McCartney.





#### **CU ANNOUNCES FUTURE FOOTBALL GAMES & SERIES**

Colorado announced on July 8 that it has added four football opponents — for a total of seven games — to its future football schedules. **Wyoming** filled a vacancy in 2025 that was created when a previously scheduled game against Missouri was moved to 2031, as the Tigers needed dates to rekindle their rivalry with Kansas. Three homeand-home series were revealed, with **Southern Methodist** (2030, 2031), **North Texas** (2032, 2033) and **Oklahoma State** (2036, 2037).

2	022				
S	3	TCU	BOULDER		
S	10	at Air Force	Colorado Springs		
S	17	at Minnesota	Minneapolis		
PAC-12 HOME (5): ARIZONA STATE-CALIFORNIA-OREGON-UCLA-UTAH					
PAC-12 ROAD (4): ARIZONA-OREGON STATE-USC-WASHINGTON					

9	^	22
Z	U	25

S	2	at TCU	Fort Worth		
S	9	NEBRASKA	BOULDER		
S	16	COLORADO STATE	BOULDER		
PAC-12 HOME (4): ARIZONA-OREGON STATE-STANFORD-USC					
PAC-12 ROAD (5): ARIZONA STATE-OREGON-UCLA-UTAH-WASH. ST.					

#### 2024

A	31	NORTH DAKOTA STATE	BOULDER			
S	7	at Nebraska	Lincoln			
S	14	at Colorado State	Fort Collins			
PAC-12 HOME (5): ARIZONA STATE-OREGON-UCLA-UTAH-WASH. ST.						
РΔ	PAC-12 ROAD (A): ARIZONA-OREGON STATE-STANFORD-USC					

#### 2025

Α	30	GEORGIA TECH	BOULDER
S	6	at Houston	Houston
S	20	*WYOMING	BOULDER

PAC-12 ROAD (5): ARIZONA STATE-CALIFORNIA-UCLA-UTAH-WASH. ST.

#### 2026

S	5	at Georgia Tech	Atlanta
S	12	HOUSTON	BOULDER
S	19	at Northwestern	Evanston

PAC-12 HOME (5): ARIZONA STATE-CALIFORNIA-UCLA-UTAH-WASH. ST. PAC-12 ROAD (4): ARIZONA-OREGON STATE-USC-WASHINGTON

#### 2027

S	4	COLGATE	BOULDER
S	11	NORTHWESTERN	BOULDER
S	18	KANSAS STATE	BOULDER

#### 2028

S	2	MASSACHUSETTS	BOULDER
S	9	at Florida	Gainesville
S	16	at Kansas State	Manhattan

#### 2029

S	1	TBA	
S	8	FLORIDA	BOULDER
S	15	at Colorado State	Fort Collin

With the Buffaloes annually recruiting in Texas, head coach **Karl Dorrell** felt it was important to have more of a presence in the state when it came to scheduling games. The Buffaloes already had trips to TCU (in 2023) and Houston (in 2025) on their future gridiron schedules. CU's future schedules are essentially now complete through 2031, with the exception of one game needed in both 2029 and 2031:

20	030		
A	31	SMU	BOULDER
S S	7 14	at Missouri COLORADO STATE	Columbia BOULDER
20	031		
Α	30	MISSOURI	BOULDER
S S	6 13	at SMU TBA	Dallas
_	032		
S	4	NORTH TEXAS	BOULDER
S	11	TBA	
S	18	ТВА	
	033	at North Tayon	Dantan
S S	3 10	at North Texas TBA	Denton
S	17	COLORADO STATE	BOULDER
20	034		
S	2 9	TBA TBA	
	16	at Colorado State	Fort Collins
20	035		
S	1	TBA	
S S	8 15	TBA TBA	
20	036		
Α	30	TBA	
S S	6 13	TBA at Oklahoma State	Stillwater
_	037	ut orianoma otato	Othiwator
S	5	TBA	
S	12	OKLAHOMA STATE	BOULDER
S	19	COLORADO STATE	BOULDER
	038	TDA	
S S	4 11	TBA at Colorado State	Fort Collins
S	18	TBA	-

#### PAC-12, BIG TEN & ACC ANNOUNCE ALLIANCE



On August 24, the commissioners of the Pac-12, Big Ten and Atlantic Coast conferences held a joint press conference announcing an alliance between the three. Many particulars have yet to be figured out, but they did announce crossover scheduling between the three in football and men's and women's basketball (the conferences will work on scheduling games, not the individual schools, which number 41 in all (Notre Dame comes under the ACC umbrella and will be included in all except football). The three conferences remain competitors in every sense but are committed to collaborating and providing thought leadership on various opportunities and challenges facing college athletics, including: student-athlete mental and physical health, safety, wellness and support; strong academic experience and support; diversity, equity and inclusion; Social justice; Gender equity; future structure of the NCAA; federal legislative efforts and postseason championships and future formats.





A note about CU's depth: in-season, charts **reflect** change and generally do not announce it unless there are long-term injuries.

# OFFENSE

#### WIDE RECEIVER (X)

- 6 Daniel Arias, 6-4, 210, Jr.-2\*\*\*
- **5** La'Vontae Shenault, 6-2, 190, Fr.-3\*\* **80** Ty Robinson, 6-3, 185, Fr.\*

#### WIDE RECEIVER (Z)

- 2 Brenden Rice, 6-3, 205, Fr.-2\*
- 15 Montana Lemonious-Craig, 6-2, 185, Fr.-2\*
- 3 Chase Penry, 6-1, 185, Fr.

#### **WIDE RECEIVER (F. Slot)**

- 14 Dimitri Stanley, 6-0, 195, Soph.-2\*\*\*
- **10** Jaylon Jackson, 5-10, 170, Jr.-2\*\*\*
- 3 Chase Penry, 6-1, 185, Fr.

#### **LEFT TACKLE**

- **60** Jake Wiley, 6-6, 310, Fr.-3\*
- 72 Max Wray, 6-7, 285, Soph.-3\*

#### **LEFT GUARD**

- **58** Kary Kutsch, 6-5, 310, Sr.-2\*\*\*
- **52** Joshua Jynes, 6-3, 310, Soph.-2\*\*

- 65 Colby Pursell, 6-4, 300, Jr.-2\*\*\*
- **75** Carson Lee, 6-3, 325, Fr.-2\*
- 64 Austin Johnson, 6-4, 300, Fr.-3\*

#### **RIGHT GUARD**

- **54** Kanan Ray, 6-4, 295, Soph.-2\*\*
- 70 Casey Roddick, 6-4, 325, Soph.-2\*\*

#### RIGHT TACKLE

- 74 Chance Lytle, 6-7, 340, Jr.-2\*\*\*
- 69 Gerad Christian-Lichtenhan, 6-10, 335, Fr.-RS

#### **TIGHT END**

- 38 Brady Russell, 6-3, 250, Jr.-2\*\*\*
- **21** Alec Pell, 6-4, 235, Fr.-3\*\*
- 84 Matt Lynch, 6-5, 240, Gr.-2\*
- 18 Caleb Fauria, 6-5, 230, Fr.-RS

#### **QUARTERBACK**

- **12** Brendon Lewis, 6-3, 210, Fr.-2\*
- 9 Drew Carter, 6-3, 195, Fr.
- 16 Jordan Woolverton, 6-2, 195, Fr.

#### **TAILBACK**

- 23 Jarek Broussard, 5-9, 185, Soph.-2\*
  - 8 Alex Fontenot, 6-0, 205, Jr.-2\*\*

OR

- O Ashaad Clayton, 6-0, 200, Fr.-2\*
- 33 Jayle Stacks, 5-11, 230, Fr.-2\*

# DEFENSE

#### **DEFENSIVE END**

- **54** Terrance Lang, 6-7, 285, Jr.-2\*\*\*
- **13** Justin Jackson, 6-2, 270, Jr.-2\*
- **17** Blayne Toll, 6-6, 245, Fr.-2

#### **DEFENSIVE TACKLE**

- 91 Na'im Rodman, 6-2, 305, Soph.-2\*\*
- 90 Jayden Simon, 6-3, 305, Fr.-3

## **NOSE TACKLE**

- 99 Jalen Sami, 6-6, 325, Soph.-2\*\*
- 94 Janaz Jordan, 6-4, 325, Jr.-2\*\*

#### **DEFENSIVE END**

- 26 Carson Wells, 6-4, 245, Jr.-2\*\*\*
- **1** Guy Thomas, 6-4, 235, Jr.-2\*
  - **33** Joshka Gustav, 6-3, 235, Fr.-3\*\* **OR**
  - 4 Jamar Montgomery, 6-2, 245, Jr.-3\*\*

#### **INSIDE LINEBACKER (Sam)**

- 7 Marvin Ham II, 6-1, 225, Fr.-3\*\*
- 15 Jack Lamb, 6-4, 220, Gr.

#### **INSIDE LINEBACKER** (Mike)

- 53 Nate Landman, 6-3, 235, Sr.-2\*\*\*\*
- 34 Zephaniah Maea, 6-1, 235, Fr.
- 31 Jonathan Van Diest, 6-1, 230, Jr.-2\*\*\*

#### **INSIDE LINEBACKER** (Will)

- 12 Quinn Perry, 6-2, 245, Jr.-3\*\*
- **20** Robert Barnes, 6-2, 230, Gr.

#### **LEFT CORNERBACK**

- 6 Mekhi Blackmon, 6-0, 175, Jr.-3\*\*\*
- 27 Nigel Bethel, 6-0, 170, Soph.-2\*
- 21 Kaylin Moore, 5-10, 180, Fr.

#### **FREE SAFETY**

- 5 Mark Perry, 6-0, 200, Soph.-2\*\*
- 30 Curtis Appleton, 6-1, 190, Jr.-2\*\*
- 41 Anthony Lyle, 6-0, 190, Jr.-2\*

#### **STRONG SAFETY**

- 23 Isaiah Lewis, 6-0, 205, Jr.-2\*\*\*
- **42** Trevor Woods, 6-1, 195, Fr.
- 32 Ray Robinson, 6-2, 210, Soph.-2\*\*

#### RIGHT CORNERBACK

- 3 Christian Gonzalez, 6-2, 200, Fr.-2\*
- 25 Nikko Reed, 5-10, 165, Fr.
- 28 Tyrin Taylor, 6-2, 175, Fr.

# SPECIALISTS .

#### **PUNTER**

- 89 Josh Watts, 6-4, 200, Jr.-2\*
- 45 Noah Hubbard, 6-3, 170, Fr.

#### PLACEKICKER / KICKOFF

- 36 Cole Becker, 6-3, 220, Fr. (K0#1)
- 43 Evan Price, 6-1, 180, Soph.-2\*\*\*
- 37 Mac Willis, 6-3, 190, Fr.-3\* (K0#2)

#### **PUNT RETURN**

- 14 Dimitri Stanley, 6-0, 195, Soph.-2\*\*\*
- **5** La'Vontae Shenault, 6-2, 190, Fr.-3\*\*

- KICKOFF RETURN 2 Brenden Rice, 6-3, 205, Fr.-2\*
- 25 Nikko Reed, 5-10, 165, Fr.

- 89 Josh Watts, 6-4, 210, Jr.-2\*
- 84 Matt Lynch, 6-5, 245, Gr.-2\*

#### **SNAPPER** (Short & Long)

- 87 Derek Bedell, 6-3, 230, Fr.-3\*
- 57 Cameron Warchuck, 6-0, 235, Fr.

#### INJURED (Out For Extended Time)

- 13 ★Maurice Bell, WR, 6-0, 180, Jr.-2\*\*\*
- **18** ★Jeremiah Doss, DT, 6-4, 265, Sr.-2\*\*
- **76** Frank Fillip, OT, 6-7, 295, Soph.-3\*\*\*
- **7** J.T. Shrout, QB, 6-3, 215, Soph.
- ★—out for 2021 season.

(N)-nickel back.

**OR**—indicates those listed are considered even (co-first/second/third team status).

**ITALICS**—Players listed in *italics* left a previous game with an injury; game status ranges from probable to day-to-day to questionable.

(Heights and weights as of August 4, 2021)

\*—number of letters earned through 2020; **CAPTAINS:** to be selected game-by-game.





## **COLORADO FOOTBALL / ALPHABETICAL ROSTER**

(August 30 a.m.)

NOTE: ALL PLAYERS WHO WERE ON CU's 2020 ROSTER HAVE CLASS ELIGIBILITY LISTED AS THE SAME PER NCAA COVID-19 EXCEPTION (updated with -2 or -3, e.g.: Fr.-2, So.-2)

No.	Player	Pos.	Ht.	Wt.	Class	Exp.	Hometown (High School/Previous College)	Status
68	AMAYA, Edgar	OL	6- 2	320	Fr.	HS	Russellville, Ala. (Russellville)	S 5/4
56	ANDERSON, Jackson	OL	6- 4	300	Fr.	HS	Mineola, Texas (Mineola)	S 5/4
30	APPLETON II, Curtis	S	6- 1	190	Jr2	2L	Englewood, Colo. (Cherry Creek/Washburn)	S 2/2
6	ARIAS, Daniel	WR	6- 4	210	Jr2	3L	Mill Creek, Wash. (Henry M. Jackson)	S 2/2
20	BARNES, Robert	ILB	6- 2	230	Gr.	TR	Southlake, Texas (Carroll/Oklahoma)	S 2/2
97	BAUGH, Allan	DL	6- 2	270	Fr.	HS	Fort Lauderdale, Fla. (St. Thomas Aquinas)	S 5/4
36	BECKER, Cole	PK	6- 3	220	Fr.	HS	Roseville, Calif. (Rocklin)	S 5/4
87	BEDELL, Derek	SN	6- 3	230	Fr2	1L	Bellflower, Calif. (St. John Bosco)	W0 4/4
27 6	BETHEL, Nigel Jr. BLACKMON, Mekhi	CB CB	6- 0 6- 0	170 175	So2 Jr3	1L 3L	Miami, Fla. (Northwestern/Miami-Fla.) East Palo Alto, Calif. (Menlo-Atherton/College of San Mateo)	S 3/3 S 2/2
23	BROUSSARD, Jarek	TB	5- 9	185	So2	1L	Dallas, Texas (Bishop Lynch)	S 3/3
81	CARPENTER, Chris	WR	6- 1	165	Fr2	1L	Jacksonville, Texas (Jacksonville)	S 4/4
9	CARTER, Drew	QB	6- 3	195	Fr.	HS	Tigard, Ore. (Tigard)	S 5/4
69	CHRISTIAN-LICHTENHAN, Gerad	OL	6-10	335	Fr.	RS	Davis, Calif. (Davis)	S 5/4
0	CLAYTON, Ashaad	TB	6- 0	200	Fr2	1L	New Orleans, La. (Warren Easton)	S 5/4
39	DAHLKE, Austin	DB	6- 1	190	Fr.	HS	Edgar, Wis. (Edgar)	W0 5/4
28	DAVIS, Joe	TB	5-11	195	So2	2L	Littleton, Colo. (Valor Christian)	S 3/3
57	DEITCHMAN, John	OL	6- 0	265	So2	VR	Alamo, Calif. (De La Salle)	W0 3/3
46	DEITCHMAN, Tommy	LB	6- 1	200	Fr.	HS	Alamo, Calif. (De La Salle)	W0 5/4
79	DEMPSEY, Camden	OL	6- 2	275	Fr.	HS	Lakewood, Colo. (Lakewood)	W0 5/4
38	DUBAR, Steele	S	6- 2	195	So.	VR	Huntington Beach, Calif. (Mater Dei)	W0 3/3
18	FAURIA, Caleb	TE	6- 5	230	Fr.	RS	Attleboro, Mass. (Bishop Feehan)	S 5/4 S 4/4
53 76	FENSKE, Noah FILLIP, Frank	OL OL	6- 5 6- 7	305 295	Fr2 So3	TR 3L	New Hampton, Iowa (New Hampton/Iowa) Houston, Texas (Clear Lake)	S 4/4 S 3/3
22	FINNESETH, Ben	WR	6- 1	185	Fr.	HS	Durango, Colo. (Durango)	W0 5/4
8	FONTENOT, Alex	TB	6- 0	205	Jr2	2L	Richmond, Texas (George Ranch)	S 2/2
3	GONZALEZ, Christian	CB	6- 2	200	Fr2	1L	The Colony, Texas (The Colony)	S 5/4
44	GRANT, Devin	OLB	6- 3	240	Fr2	1L	San Antonio, Texas (Antonian Prep)	S 5/4
33	GUSTAV, Joshka	OLB	6- 3	235	Fr3	2L	Cherry Valley, Calif. (Aquinas)	S 4/4
7	HAM II, Marvin	ILB	6- 1	225	Fr3	2L	Belleville, Mich. (Belleville)	S 4/4
29	HARPER, Isaiah	TB	5-10	175	Fr.	HS	Pearland, Texas (Shadow Creek)	W0 5/4
83	HARRISON, Michael	WR	6- 3	200	Fr2	RS	San Francisco, Calif. (St. Ignatius College Prep)	W0 5/4
25	HESTERA, Jack	WR	6- 0	175	Fr.	HS	Cedar Park, Texas (Cedar Park)	W0 5/4
45	HUBBARD, Noah	P	6- 3	170	Fr.	HS	Louisville, Colo. (Monarch)	W0 5/4
10 13	JACKSON, Jaylon JACKSON, Justin	WR DL	5-10 6- 2	170 270	Jr2 Jr2	3L 1L	Cedar Hill, Texas (Cedar Hill) Olive Branch, Miss. (Center Hill/Northwest Mississippi CC)	S 2/2 S 3/2
47	JACOBSEN, Matt	DB	6- 0	185	Fr.	HS	Kentfield, Calif. (Marin Catholic)	W0 5/4
64	JOHNSON, Austin	OL	6- 4	300	Fr3	1L	Highlands Ranch, Colo. (Highlands Ranch)	S 4/4
94	JORDAN, Janaz	DL	6- 4	325	Jr2	2L	Hampton, Va. (Bethel/Hinds Community College)	S 2/2
52	JYNES, Joshua	OL	6- 3	310	So2	2L	Cedar Hill, Texas (DeSoto)	S 3/3
58	KUTSCH, Kary	OL	6- 5	310	Sr2	3L	Redding, Calif. (Shasta/Butte College)	S 2/1
15	LAMB, Jack	ILB	6- 4	220	Gr.	TR	Temecula, Calif. (Great Oak/Notre Dame)	S 2/2
53	LANDMAN, Nate	ILB	6- 3	235	Sr2	4L	Danville, Calif. (Monte Vista)	S 2/1
54	LANG, Terrance	DL	6- 7	285	Jr2	3L	Pomona, Calif. (Maranatha)	S 2/2
75	LEE, Carson	OL	6- 3	325	Fr2	1L	Greenwood Village, Colo. (Cherry Creek)	S 5/4
15	LEMONIOUS-CRAIG, Montana	WR	6- 2	185	Fr2	1L	Inglewood, Calif. (Inglewood)	S 5/4
12	LEWIS, Brendon	QB	6- 2	215	Fr2	1L	Melissa, Texas (Melissa)	S 5/4
23 41	LEWIS, Isaiah LYLE, Anthony	S S	6- 0 6- 0	205 195	Jr2 Jr2	3L 1L	Granite Bay, Calif. (Granite Bay) Lafayette, Colo. (Legacy/Eastern Michigan)	S 2/2 W0 2/2
84	LYNCH, Matt	TE	6- 5	240	Gr2	1L	Broomfield, Colo. (Legacy/UCLA)	S 1/1
74	LYTLE, Chance	OL	6- 7	340	Jr2	3L	San Antonio, Texas (Churchill)	S 2/2
49	MACIAS, Geno	ILB	6- 1	195	Fr.	TR	Aurora, Colo. (Regis/Air Force)	W0 4/4
56	MADDOX, Mason	DL	6- 3	265	Fr.	HS	Aurora, Colo. (Cherokee Trail)	W0 5/4
34	MAEA, Zephaniah	ILB	6- 1	235	Fr.	HS	Las Vegas, Nev. (Liberty)	S 5/4
48	MAGALEI, Zion	OLB	6- 2	205	Fr.	HS	Chandler, Ariz. (Chandler)	S 5/4
98	MAGRI, Nico	TE	6- 3	260	Jr2	3L	Lafayette, Colo., (Monarch)	W0 2/2
95	MARTIN, Tyas	DL	6- 4	345	Fr.	HS	Helena, Ark. (Jacksonville)	S 5/4
0	MILLER, Chris	S	6- 0	190	Jr2	3L	Denton, Texas (Denton)	S 2/2
88	MILLER III, Keith	WR	6- 5	210	Fr.	RS	The Colony, Texas (The Colony)	S 5/4
4	MONTGOMERY, Jamar	OLB	6- 2	245	Jr3	2L	Birmingham, Ala. (Parker/Independence Community College)	S 2/2
21	MOORE, Kaylin	CB	5-10	180	Fr.	HS	Westlake Village, Calif. (Oaks Christian)	S 5/4
17	MOTT III, James	QB DL	6- 0 6- 2	195	Fr3	TR 2L	Laguna Beach, Calif. (St. Margaret's Episcopal/Univ. of Chicago) Wichita Falls, Toyas (Hirschi)	W0 4/4 S 4/4
92 51	MURRAY, Lloyd Jr. NOTARAINNI, Thomas	ILB	6- 3	300 205	Fr3 Fr.	HS	Wichita Falls, Texas (Hirschi) San Diego, Calif. (Cathedral Catholic)	W0 5/4
44	OFFERDAHL, Charlie	TB	5-11	185	Fr.	HS	Littleton, Colo. (Dakota Ridge)	W0 5/4 W0 5/4
77	OLI LINDALIL, CHAIRE	עו	0-11	100	11.	1117	Endeton, Colo. (Danota nage)	110 0/7





Colorado Alphabetical Roster, continued...

No.	Player	Pos.	Ht.	Wt.	Class	Exp.	Hometown (High School/Previous College)	Status
9	OLIVER, Trustin	S	6- 4	215	Fr.	JC	Los Angeles, Calif. (Legend [Colo.]/Iowa Western CC)	S 4/4
7	OLSEN, Erik	TE	6- 5	240	Fr.	HS	Littleton, Colo. (Heritage)	S 5/4
7	ORTEGA III, Trey	CB	6- 0	185	Fr.	RS	Broomfield, Colo. (Broomfield)	W0 5/4
9	PASSARELLO, Louis	TE	6- 5	245	Fr.	RS	Palo Alto, Calif. (Palo Alto)	S 5/4
1	PELL, Alec	TE	6- 4	235	Fr3	2L	Englewood, Colo. (Cherry Creek)	S 4/4
3	PENRY, Chase	WR	6- 1	185	Fr.	HS	Greenwood Village, Colo. (Cherry Creek)	S 5/4
5	PERRY, Mark	S	6- 0	200	So2	2L	Rancho Cucamonga, Calif. (Rancho Cucamonga)	S 3/3
2	PERRY, Quinn	ILB	6- 2	245	Jr3	2L	Marina Del Rey, Calif. (Palisades/El Camino)	S 2/2
2	PITTMAN, Toren	S	6- 4	190	Fr2	1L	Frisco, Texas (Lone Star)	S 5/4
5	POPLAWSKI, Jared	TE	6- 4	240	Jr2	1L	Scottsdale, Ariz. (Saguaro)	S 2/2
3	PRICE, Evan	PK	6- 1	180	So2	3L	Evergreen, Colo. (Evergreen)	W0 3/3
5	PURSELL, Colby	OL	6- 4	300	Jr2	3L	Valencia, Calif. (Hart)	S 2/2
4	RAY, Kanan	OL	6- 4	295	So2	2L	Chatsworth, Calif. (Sierra Canyon/UCLA)	S 3/3
5	REED, Nikko	CB	5-10	165	Fr.	HS	Oakland, Calif. (Moreau Catholic)	S 5/4
3	REZNIK, Ben	OL	6- 6	290	Fr.	HS	Deerfield, Ill (Deerfield)	W0 5/4
2	RICE, Brenden	WR	6- 3	205	Fr2	1L	Chandler, Ariz. (Hamilton)	S 5/4
2	ROBINSON, Ray	S	6- 2	210	So2	2L	Highlands Ranch, Colo. (Highlands Ranch)	S 3/3
0	ROBINSON, Ty	WR	6- 3	185	Fr.	HS	Aurora, Colo. (Eaglecrest)	S 5/4
0	RODDICK, Casey	OL	6- 4	325	So2	2L	Ventura, Calif. (St. Bonaventure)	S 3/
1	RODMAN, Na'im	DL	6- 2	305	So2	2L	Lakewood, Calif. (St. John Bosco)	S 4/
8	RUSSELL, Brady	TE	6- 3	250	Jr2	3L	Fort Collins, Colo. (Fossil Ridge)	S 2/
)	SAMI, Jalen	DL	6- 6	325	So2	2L	Colorado Springs, Colo. (Vista Ridge)	S 3/
6	SCHMANSKI, C.J.	TE	6- 3	245	So2	1L	Louisville, Colo. (Monarch)	W0 3/
1	SEAVALL, Jack	OL	6- 7	280	Fr.	RS	Centennial, Colo. (Arapahoe)	W0 5/4
5	SHENAULT, La'Vontae	WR	6- 2	190	Fr3	2L	DeSoto, Texas (DeSoto)	S 4/4
0	SIMON, Jayden	DL	6- 3	305	Fr3	VR	Tacoma, Wash. (Lincoln)	S 4/4
2	SMITH, Austin	TE	6- 5	225	Fr.	HS	Elmaton, Texas (Tidehaven)	S 5/4
0	SMITH, Deion	TB	6- 0	190	So2	1L	Houston, Texas (Second Baptist)	S 3/3
3	STACKS, Jayle	TB	5-11	230	Fr2	1L	Aurora, Colo. (Cherry Creek)	S 5/4
4	STANLEY, Dimitri	WR	6- 0	195	So2	3L	Aurora, Colo. (Cherry Creek)	S 3/3
9	STEWART, Syre	DB	5- 9	170	Fr.	HS	Atlanta, Ga. (North Atlanta)	WO 5/4
2	STRIKER, Jaylen	CB	6- 3	200	So2	1L	Tampa, Fla. (Jefferson/Independence Community College)	S 3/3
0	SURPRENANT, Katin	OLB	6- 2	225	Fr.	HS	Upland, Calif. (Upland)	WO 5/4
8	TAYLOR, Tyrin	CB	6- 2	175	Fr.	HS	Huntersville, N.C. (William A. Hough)	S 5/4
0 1	THOMAS, Guy	OLB	6- 4	235	л. Jr2	1L	Miami, Fla. (Booker T. Washington/Nebraska/Coahoma CC)	S 2/2
7	TOLL, Blayne	DE	6- 6	245	Fr2	TR	Hazen, Ark. (Hazen/Arkansas)	S 5/4
6		DL	6- 4	250		TR		W0 3/3
1	TURNBULL, Kanaan				So.		Loveland, Colo. (Thompson Valley/Independence CC)	
	VAN DIEST, Jonathan	ILB TB	6- 1	230	Jr2	3L	Louisville, Colo. (Cherry Creek)	S 2/2 W0 5/4
2	WAGNER, Noah		6- 4	220	Fr.	HS	Conifer, Colo. (Conifer)	
7	WARCHUCK, Cameron	SN	6- 0	235	Fr.	HS	Norco, Calif. (Norco)	W0 5/
9	WATTS, Josh	P	6- 4	210	Jr2	1L	Hobart, Tasmania AUSTRALIA (Guilford Young/Deakin University)	S 2/
5	WEIHER, Blake	DL	6- 4	245	Fr.	HS	Aurora, Colo. (Cherokee Trail)	W0 5/-
;	WELLS, Carson	OLB	6- 4	245	Jr2	3L	Bushnell, Fla. (South Sumter)	S 2/2
)	WILEY, Jake	OL	6- 6	310	Fr3	1L	Centennial, Colo. (Eaglecrest)	S 4/4
3	WILLIAMS, Alvin	ILB	6- 3	230	Fr2	1L	Ellenwood, Ga. (Cedar Grove)	S 5/-
•	WILLIAMS, Mister	ILB	6- 0	245	Fr2	1L	Westlake Village, Calif. (Oaks Christian)	S 5/
}	WILLIAMS, Ryan	DL	6- 3	280	Fr.	HS	Pearland, Texas (Shadow Creek)	S 5/
7	WILLIS, Daniel "Mac"	PK	6- 3	190	Fr3	1L	Centennial, Colo. (Cherry Creek)	WO 4/
2	WOODS, Trevor	S	6- 1	195	Fr.	HS	Katy, Texas (James E. Taylor)	S 5/-
6	WOOLVERTON, Jordan	QB	6- 2	195	Fr.	HS	Durango, Colo. (Durango)	W0 5/4
2	WRAY, Max	OL	6- 7	285	So3	TR	Franklin, Tenn. (Franklin/Ohio State)	S 3/3

Heights and weights recorded as of August 4, 2021. **EXPERIENCE KEY:** #L—indicates number of letters earned through 2020; HS—high school; JC—junior college transfer; RS—freshman redshirt in 2020; TR—transfer; VR—varsity reserve performer.

**STATUS KEY:** S—scholarship, WO—walk-on; #/#—clock at start of 2021 season, i.e., 2/1: two years to play one in eligibility. **COVID:** Eligibility calculations for all players regained their year of eligibility for the 2020 season; -2 indicates second (class) year, -3 indicates third (class) year.

## **Inactive Roster Players** [Injured (out for extended time)/Ineligible/Etc.]

No.	Player	Pos.	Ht.	Wt.	Class	Exp.	Hometown (High School/Previous College)	Reason	Sta	atus
13	BELL, Maurice	WR	6- 0	180	Jr2	3L	Murrieta, Calif. (Murrieta Valley)	Injured (Achilles)	S	2/2
18	DOSS, Jeremiah	DL	6- 4	265	Sr2	2L	Jackson, Miss. (Northwest Rankin/Hinds CC)	Injured (knee)	S	1/1
7	SHROUT, J.T.	QB	6-3	215	So.	TR	Santa Clarita, Calif. (Hart Central/Tennessee)	Injured (knee)	S	3/3

2021 COACHING STAFF: Head Coach: Karl Dorrell (2nd season at Colorado, 7th overall). Assistant Coaches: Darrin Chiaverini (OC/WR), Chris Wilson (DC/DL), Danny Langsdorf (PGC/QB), Brett Maxie (DPGC/S), Bryan Cook (TE), Darian Hagan (RB), Demetrice Martin (CB), Brian Michalowski (OLB), Mitch Rodrigue (OL), Mark Smith (ILB), Shannon Turley (S&C). Grad Assistants: Connor Boyd (D), Jason Grossman (O), Kyre Hawkins (D), Donovan Williams (O). Quality Control: Matt Butterfield (O), Reggie Moore (O), Chris Reinert (ST), Jeff Smart (D). Defensive Blitz/Offensive Front Specialist: William Vlachos. CAPTAINS: TBD.

No Diavor





Colorado Numerical Roster (active players; as of August 30 a.m.):

No.	Player	Pos.
0	CLAYTON, Ashaad	TB
0	MILLER, Chris	S
_1	THOMAS, Guy	OLB
2	RICE, Brenden	WR
	STRIKER, Jaylen	CB
3	GONZALEZ, Christian	CB
3	PENRY, Chase	WR
	MONTGOMERY, Jamar	OLB
	PERRY, Mark	S
	SHENAULT, La'Vontae	
	ARIAS, Daniel	WR
6	BLACKMON, Mekhi	CB
7	HAM II, Marvin	ILB
	FONTENOT, Alex	TB
	CARTER, Drew	QB
9	OLIVER, Trustin	
10	JACKSON, Jaylon	
	LEWIS, Brendon	QB
	PERRY, Quinn	ILB
	JACKSON, Justin	
	STANLEY, Dimitri	WR
<u>15</u>	LEMONIOUS-CRAIG, M,	
	LAMB, Jack	ILB
	WOOLVERTON, Jordan	<u>QB</u>
	TOLL, Blayne	<u>DE</u>
	MOTT III, James	<u>QB</u>
	FAURIA, Caleb	TE
	BARNES, Robert	<u>ILB</u>
	SMITH, Deion	<u>TB</u>
21	PELL, Alec	TE

No.	Player	Pos.
21	MOORE, Kaylin	CB
	PITTMAN, Toren	
22	FINNESETH, Ben	WR
23	BROUSSARD, Jarek	TB
23	LEWIS, Isaiah	S
25	REED, Nikko	CB
	HESTERA, Jack	
26	WELLS, Carson	OLB
	BETHEL, Nigel Jr.	CB
28	DAVIS, Joe	TB
28	TAYLOR, Tyrin	CB
29	HARPER, Isaiah	TB
	STEWART, Syre	
30	APPLETON II, Curtis	
31	VAN DIEST, Jonathan	
32	ROBINSON, Ray	<u>S</u>
32		
	GUSTAV, Joshka	
33	STACKS, Jayle	TB
34	MAEA, Zephaniah	ILB
35	WILLIAMS, Mister	ILB
36		PK
37	WILLIS, Daniel "Mac"	
37	ORTEGA III, Trey	CB
38	RUSSELL, Brady	
38	DUBAR, Steele	
39	DAHLKE, Austin	DB
41		
42	WOODS, Trevor	
43	PRICE, Evan	PK

No.	Player	Pos.
44	OFFERDAHL, Charlie	TB
44	GRANT, Devin	OLB
45	HUBBARD, Noah	Р
	DEITCHMAN, Tommy	LB
47	JACOBSEN, Matt	DB
48	MAGALEI, Zion	OLB
	MACIAS, Geno	ILB
50	SURPRENANT, Katin	OLB
51	NOTARAINNI, Thomas	ILB
51	SEAVALL, Jack	OL
52	JYNES, Joshua	OL
53	LANDMAN, Nate	ILB
53	FENSKE, Noah	OL
54	LANG, Terrance	DL
54	RAY, Kanan	OL
55	WEIHER, Blake	DL
56	ANDERSON, Jackson	OL
	MADDOX, Mason	
57	DEITCHMAN, John	OL
	WARCHUCK, Cameron	
58	KUTSCH, Kary	OL
58	WILLIAMS, Alvin	ILB
60	WILEY, Jake	OL
64	JOHNSON, Austin	OL
65	PURSELL, Colby	OL
68	AMAYA, Edgar	OL
	CHRISTIAN-LICHTENHAN, G.	
70	RODDICK, Casey	OL
72	WRAY, Max	OL
73	REZNIK, Ben	OL

Doc

No.	Player	Pos.
74	LYTLE, Chance	OL
	LEE, Carson	
	FILLIP, Frank	
79	DEMPSEY, Camden	OL
80	ROBINSON, Ty	WR
	CARPENTER, Chris	
82	SMITH, Austin	TE
83	HARRISON, Michael	WR
84	LYNCH, Matt	TE
85	POPLAWSKI, Jared	TE
86	SCHMANSKI, C.J.	TE
87	BEDELL, Derek	SN
87	OLSEN, Erik	TE
88	MILLER III, Keith	WR
89	WATTS, Josh	Р
89	PASSARELLO, Louis	TE
90	SIMON, Jayden	DL
91	RODMAN, Na'im	DL
92	MURRAY, Lloyd Jr.	DL
93	WILLIAMS, Ryan	DL
94	JORDAN, Janaz	DL
95	MARTIN, Tyas	DL
96	TURNBULL, Kanaan	DL
97	BAUGH, Allan	DL
98	MAGRI, Nico	TE
99	SAMI, Jalen	DL
	ctive:	
13	BELL, Maurice	WR
	DOSS, Jeremiah	
7	SHROUT, J.T.	QB

#### **2021 COLORADO FOOTBALL LETTERMAN PICTURE**

Colorado has **65** lettermen returning for the 2021 season (62 from the 2020 team, two from 2019 and one from 2017); they break down into 32 on offense, 29 on defense and five specialists; the Buffs lose 20 lettermen off the 2020 squad (9 offense/8 defense/3 specialists). CU returns **17** starters from 2020 (9 offense—three players started three games each at two receiver and an offensive line positions/8 defense), losing six (3 offense/3 defense); the starter count was based off 14 players with three plus-starts on the offensive side of the ball. The 2020 starters are listed in bold (three or more starts); \*—denotes letters earned primarily on special teams; QIS—quit in season. The breakdown:

OFFENSE		
Position	Returning (32)	Lost (9)
WR	La'Vontae Shenault, Daniel Arias, Brenden Rice	
WR	Maurice Bell, Montana Lemonious-Craig, Jake Groth	K.D. Nixon
WR	Dimitri Stanley, Jaylon Jackson, Chris Carpenter	Alex Smith
LT	*Jake Wiley	Will Sherman
LG	Kary Kutsch, Kanan Ray, Austin Johnson (from 2019)	
С	Colby Pursell, Josh Jynes	
RG	Casey Roddick, Chance Lytle, *Carson Lee	
RT	Frank Fillip	Valentin Senn
<u>TE</u>	Brady Russell, C.J. Schmanski, Matt Lynch, Nico Magri, *Alec Pell, Jared Poplawski (from 2017)	Nick Fisher, *Luke Stillwell (from 2019)
QB	Brendon Lewis	Sam Noyer, Tyler Lytle (QIS)
TB	Jarek Broussard, Ashaad Clayton, Joe Davis, Jayle Stacks, Alex Fontenot (from 2019),	Jaren Mangham
	Deion Smith (from 2019)	
DEFENSE		
Position	Returning (29)	Lost (8)
OLB	Carson Wells, Joshka Gustav, *Devin Grant	
DE	Terrance Lang, Justin Jackson	
NT	Jalen Sami, Janaz Jordan, Lloyd Murray, Jr.	Austin Williams
DE/DT	Na'im Rodman, Jeremiah Doss	Mustafa Johnson
ILB	Nate Landman, Quinn Perry, *Marvin Ham	Devin Lynch
ILB	Jonathan Van Diest, *Mister Williams, *Alvin Williams	Akil Jones, *Chase Newman (from 2019)
<u>OLB</u>	Guy Thomas, Jamar Montgomery	
CB	Christian Gonzalez, Nigel Bethel	
SS	Isaiah Lewis, Chris Miller, Mark Perry, *Ray Robinson, Curtis Appleton	K.J. Trujillo
FS	Toren Pittman, *Anthony Lyle	Derrion Rakestraw
<u>CB</u>	Mekhi Blackmon, *Jaylen Striker	Tarik Luckett
SPECIALISTS SPECIAL SP		
Position	Returning (4)	Lost (3)
<u>P</u>	Josh Watts	
PK	Evan Price (PK/KO), Mac Willis (KO)	James Stefanou (PK), Tyler Francis (PK; from 2019)
SN	Derek Bedell	Travis Drosos